

1 - 15 March 1997



TIMBER ORGANIZATION

Tropical Timber Market Information

Towards Greater Transparency in the Tropical Timber Markets

Producers Report

Log Prices

International Prices

Log Prices, Gabon

Okoume, FOB	F.CFA per Cu.m
Grade	
LM	146,000
QS	129,500
CI	99,000
CE	83,500
CS	67,000
Ozigo, FOB Grade	F.CFA per Cu.m
LM	103,000
QS	90,000
<i>CI</i>	70,000
CE	59,500

Logs	F.CFA per Cu.m
Agba	55,000
Moabi	65,000
Niangon	78,000
Douka	55,000
Abura	65,000
Sapelli	85,000
Iroko	58,000
Sipo	95,000
Padouk	55,000

Malaysia

(FOB)	per Cu.m
Meranti SQ up	US\$205-210
small	US\$175-180
super small	US\$145-150
Keruing SQ up	US\$210-220
small	US\$180-190
super small	US\$150-160
Kapur SQ up	US\$215-220
Selangan Batu SQ up	US\$210-215 V

Cameroon Log Prices

FOB		Per Cu.m
N'Gollon	70cm+LM-C	FFR1450
Ayous	80cm+LM-C	FFR1250
Sapele	80cm+LM-C	FFR1600
Iroko	70cm+LM-C	FFR1600

South Sea Logs

FOB	per Cu.m
Pometia	US\$145-155
Calophyllum	US\$135-140
Terminalia	US\$115-120
Other mixed species	US\$100-110

International Tropical Timber Organization (ITTO) Pacifico-Yokohama 1-1-1 Minato-mirai, Nishi-ku, Yokohama 220 JAPAN Tel: (81-45) 223-1110 Fax: (81-45) 223-1111 e-mail: mjadams@itto.or.jp

Domestic Log Prices

Report From Brazil

The rain season is continuing in the Amazon and log supplies are low at present. In the south there has been heavy rains and inventories are low.

Logs at mill yard	per Cu.m
Mahogany Ist Grade	US\$390
Ipe	US\$82
Jatoba	US\$60 U
Guaruba	US\$43 1
Mescla(white virola)	US\$46 ft

Ghana

Indian buyers are active in the market for Teak logs but Ghana has a ban on exports. Orders are reportedly being accepted in the Ivory Coast for 15,000 Cu.m lots at US\$ 220 - 250 per Cu.m FOB, logs at 17cm and up diameter.

Logs FAQ		Per Cu.m
Ceiba	90cm +	US\$40
Otie/Ilombe	60cm +	US\$50
Emire/Framire	60cm +	US\$55
Ofram/Frako	55cm +	US\$45
Ekki/Azobe	70cm +	US\$50
Kussia/Billina	70cm +	US\$50
Guarea	60cm +	US\$60
Chenchen	70cm +	US\$45
Cedrella	50cm +	US\$45

Report from Indonesia

Domestic log pri	ces Per Cu.m	Courts Court
Plywood logs		al and maine
Face Logs	US\$150-160	and the second se
Core logs	US\$ 125-135 ft	
Sawlogs	US\$125-135 ↓	and
Falkata logs	US\$55-60	D132124.0.4
Rubberwood	US\$38-40	Sander D. 1
Pine	US\$65-68	DBBBBBBB
Teak	US\$1050-1250	an realized
Mahoni	US\$220-235 U	Sin among a second

Report from Malaysia

Logs Domestic (SQ ex-log yard)	Per Cu.m
Meranti Bukit (SQ)	US\$260-270 U
Kembang Semangkok	US\$215-225 ft
Merbau	US\$200-210 Î
Peeler Core logs	US\$130-145
Rubberwood	US\$35-37
Kempas	US\$145-155 U
Keruing	US\$220-230

Sawnwood Prices

anning no T

International Prices

Brazil

The European market is steady at present, but demand in the US and Caribbean markets for Brazilian wood products is strong at the moment. However producers have not been able to lift prices and there are no significant price changes.

Export Sawnwood	per Cu.m
Mahogany KD FAS	FOB
UK market	US\$1030
Iatoba Green	US\$440-490
Curupixa (Europe)	US\$520
Asian Market	
Guaruba	US\$285
Angelim pedra	US\$270
Mandioqueira	US\$245
Pine (AD)	US\$150 ft

Ghana

The application of the export levy on all contracts is causing some exporters to refuse to ship against contracts negotiated prior to the levy. The trade is saying that the levy on air dry lumber cannot be absorbed without substantial losses and proposals have been made that, contracts negotiated prior to the levy introduction, should be exempt.

Rough Sawn Prices FOB	
	Per Cu.m
Mixed Redwoods	US\$330
low grade Odum (Iroko)	US\$400

and the second	per Cu.m
Wawa	US\$220
Wawa fixed dimensions	US\$260
Wawa Boules	US\$219
70cm log dia. 25-75mm. 450cm	n length

Mahogany	per Cu.m
FAS 100mm plus 1.8m plus	US\$480
FAS 150mm plus 2.4m plus	US\$520
Odum FAS 100mm	US\$700
Wawa FAS 1.8m plus	US\$400
Anegre	
FAS 150mm plus 2.4m plus	US\$640

		per Cu.m
Guarea	FAS	US\$460
Ofram	FAS	US\$270
Emire and a	ian lo FAS data	US\$460
Ekki necenci	FAS.	US\$335
Kussia	utic (FAS: bob	US\$330
Dahoma	FAS III.	US\$250
Cedrella	FAS	US\$410

Malaysia

Sawn Timber	interse and the
Export(FOB)	per Cu.m
Dark Red Meranti (DUC)	1975 serano ha
GMS select & better (KD)	US\$705-710
Seraya	115 A.A.A
Scantlings (75x125 KD)	US\$740-750
Sepetir Boards	US\$300-315 U
Perupok (25mm&37mm K)	D)US\$920-940
K.Semangkok	
(25mm&37mmKD)	US\$710-720

Taiwan Province of China

Rubberwood	per Cu.m
25mm boards	US\$430-450 ↓
50-75mm squares	US\$480-490
75-100mm squares	US\$510-520

Sepetir	per Cu.m
GMS (AD)	US\$385-395 U
Ramin less than 2 ft.	US\$500-515 U
greater than 2 ft.	US\$600-615
Oak 25mm boards	US\$670-700
Maple	US\$950-985 介
Cherry	US\$1150-1200

Domestic Sawnwood Prices

Report from Brazil

In spite of positive economic forecasts and a projected 4-5% economic growth for 1997, the domestic market for timber products has not yet improved as expected, in fact it slowed during the last 3-4 weeks. Some improvements were seen in the domestic market over the last week, however.

In spite of the dull market, inventories at the mills are low. The rain season in the north and prolonged constant rain in the south, has reduced log production, and some mills have run out of raw material. Significant improvement in log supply is only expected for next month.

Domestic prices have fell for a short period but are now basically the same as during February.

Housing Construction in Brazil

Housing construction is moving up, and this will contribute to an increase in the consumption of timber products in Brazil. Last year apartment construction starts in Sao Paulo increased by 57% over 1995 (see table below). Further increases are projected for 1997 as new facilities have been adopted to finance housing.

Apartment Construction Starts in Sao Paulo

Year	

Number of Apartments

16,666
16,710
15,129
25,489
29,891
33,866 mm 2 zname 201
52,884

Sawnwood (Green ex-mil	
Northern Mills	per Cu.m
Mahogany	US\$830 ↓
Ipe	US\$412 Î
Jatoba	US\$386 Î
Eucalyptus	US\$165
Southern Mills	2. 2. 2. 1 CIA
Pine (KD) First Grade	US\$175 ft

Ghana

Same Daniel

liver methods out (1991	per Cu.m
Mill Run 50x150mm	US\$95-125
50x100mm	US\$72-105
50x50mm	US\$105-150
25x300mm	US\$72-105
Mixed Redwood	u insana ilab ai
40x300x3.6m	US\$105-240

Report from Indonesia

Sawn timber Domestic construction material

Kampar AD 6x12-15x400c	mI/S\$335_345
KD	US\$470-480
AD 3x20x400cm	US\$400-410
KD (sector) states	US\$520-530
Keruing	ical (der 1997) es. Provider:
AD 6x12-15cmx40	0US\$250-270
4D 2x20cmx400	US\$292-300
4D 3x30cmx400	US\$330-340

Malaysian Domestic Sawnwood Prices

Sawnwood	per Cu.m
Balau(25&50mm,100mm+	US\$405-420 U
Kempas50mm by	
(75,100&125mm)	US\$230-240 U

Red Meranti	per Cu.m
(22,25&30mmby180+mm)	US\$320-330 V
Rubberwood	
(25mm & 50mm)	US\$280-295
50mm squares	US\$315-325
75mm+	US\$370-380
Mixed Hardwood Piling	
5-6 ins x5-6 ins sections	US\$210-220

Plywood and Veneers

International Prices

Indonesian Plywood

Plywood for Europe is now at INDO'96 plus 10-11% which translates to around US\$484 per Cu.m for 18-22mm panels. Prices for film laminates have not risen and are currently around US\$510-520 per Cu.m. The Indonesian industry is reporting a tight plywood supply situation brought on by log availability and an improvement of local/regional demand as business gets back after the holidays.

European plywood prices have been rising as the importers try to protect themselves against rising replacement costs. Despite the recent price increases Asian plywood and N.American plywood is still very competitive and substitution will have little impact in the short term.

Plywood (export, FOB MR,	per Cu.m
Grade BB/CC	4
2.7mm	US\$490-495
3mm	US\$445-450
6mm and above	US\$370-380
WBP,	
Grade BB/CC	in Charles
12-18mm	US\$430-450

Ghana

liced Ven	eer FOB	per Sq.m
Asanfona	Face	US\$1.20
	Interior	US\$1.00
	Backing	US\$0.65

Per pe	Face	per Sq.m US\$1.15	0 (1999) (1999) (1999)
DSID:	Interior Backing	US\$0.90 US\$0.55	
0,240	200.0 - 63 Circ		Sinana Sintan
POINT POWEROUTON	NUMBER OF STREET		
	ced Veneer (la	ayons)	10mm
	6mm FOB		10mm 12mm
Thickness (6mm FOB per	Cu.m	10mm 12mm 15mm
Thickness (Sapele	6mm FOB per		10mm 12mm
Thickness (Sapele	6mm FOB per US\$	Cu.m	10mm 12mm 15mm
Ready Splid Thickness (Sapele Anegre Mahogany	6mm FOB per US\$ US\$	Cu.m 51370	10mm 12mm 15mm

Grade BB/CO Ceiba for the	C, FOB UK market Per C	Cu.m
	WBP	MR
4mm	Stg347	Stg278
6 <i>mm</i>	Stg296	Stg249
9mm	Stg284	Stg248
12mm	Stg275	Stg238
18mm	Stg270	Stg230
25mm	Stg282	a naturalization 200

Plywood 1220 x	2440mm	
Grade c/c WBP	FOB	Her Panel
Ceiba for the Ge	erman market	
per	Cu.m	
4mm	DM735	
6mm	DM623	
9mm	DM613	
12mm	DM600	
15mm	DM587	and the second second second second
18mm	DM573	thespore Prives
		i Sweckhersen (d. 1996 in Frada Fr
Rotary Cut Vene	er FOB	
	per Cu.m	
Face Veneer	1-1.6mm	and the second second second second second
Ceiba	US\$320	and the strategy
Koto	US\$500	sharek hareke
Otie/Ilomba	US\$440	blocklowy -
Oue/nombu	~~~~	Vouna Waith V

No price changes have been indicated. Some mills are reporting that they are preparing to re-enter the export market and two companies plan to increase capacity. Brazilian plywood has been favored with a slightly lower import tax in the European Community. Brazilian products will attract 1.5% less than Malaysian and Indonesia panels however, in practice, this will have little effect as Brazilian plywood continues to be very uncompetitive. In an essentially weak market this change will have little impact.

	- 10
Plywood FOB	per Cu.m
White Virola (US Market)	lip and in a state of the difference state of the second state of the second state of the second state of the s
5.2mm OV2 (MR)	US\$345 ft
15mm BB/CC (MR)	US\$340 U
For Caribbean countries	Ne Charles and
White Virola 4mm	US\$470
9mm	US\$370 U
Pine USA market	
9mm C/CC (WBP)	US\$270
15mm C/CC (WBP)	US\$250
Cedro (puerto Rico Market))
4mm	US\$810

Brazilian International Congress and Fair

The 3rd Plywood and Tropical Timber International Congress and the 2nd Machinery and Timber Products Fair has been announced by ABIMCI and AIMEX.

The Congress and the Fair will be held in Belem, from 4 - 9 November of this year. Around 1000 participants and 5000 visitors from over 30 countries are expected to be in Belem.

Malaysian Plywood

The feasibility of establishing a plywood futures market is, once again, being explored. Currently a review is being undertaken by United Nations Conference on Trade and Development (UNCTAD) under sponsorship of the Malaysian industry and the Kuala Lumpur Commodity Exchange. A representative of UNCTAD was recently in Malaysia and Indonesia, as well as Japan and China, in order to prepare a preliminary report.

Handrand data dar berdara under Hand	Per Cu.m
2.7mm	US\$495-510 ft
3mm	US\$450-460 U
9-12mm	US\$370-380
18mm plus	US\$345-350
WBP Grade BB/CC	
9-18mm	US\$410-430
Phenolic Overlayed	
12-18mm and and	US\$495-510 ↓
Domestic plywood	acti i chaquand bhi mhi Suid-mailtean Statut an
9-18mm	US\$475-500

Taiwan Province of China

Plywood	per Cu.m
2.7mm x 4' x 8'	US\$620-635
9.0mm x 4' x 8'	US\$495-510
12-18mm4' x 8'	US\$460-490

Domestic Plywood Prices

Brazil

Rotary Cut Veneer (ex-mill Northern Mill)	per Cu.m
White Virola Face	US\$165
White Virola Core	US\$120 ft
Plywood	usian politicato El Vicie document
(ex-mill Southern Mill)	
Grade MR	Per Cu.m
4mm White Virola	US\$670
15mm White Virola	US\$495
4mm Mahogany 1 face	US\$1,410

Indonesia

Domestic MR plywod	a and an and a second second
(Jarkarta)	per Cu.m
9mm deriversite ander	US\$455-460
12mm	US\$415-430
15mm	US\$405-420
18mm	US\$375-400

incrnational Tropical Timber English

Okume Plywood	
(250x122cm)	F.CFA Per pc
and the second second	Untaxed Taxed
4mm	3,430 - 3,780
5 <i>mm</i>	5,314 - 6,270
8 <i>mm</i>	8,886 - 9,540
10mm	9,010 - 11,047
12mm	10,762 - 12,699
15mm	13,019 - 15,362
19mm	15,790 - 18,632

Furniture Parts and Components

Taiwan Province of China, Imports

Imports C&F	per pc	
Rubberwood Chair seats	US\$3.00-3.10	
Rubberwood unfinished		
Queen Anne Chairs		
(excluding soft seat)	US\$12.5-14.00ea	IJ
Queen Anne Legs		
2 1/4 ins square x 18 ins	US\$1.00-1.10ea	
2 3/4 ins square x 28 ins	US\$2.10-2.25ea	î

Other Panel Product Prices

Brazil


Demand for reconstituted panels is continuing at high levels and imports are needed to cover present domestic demand.

Export Prices Blockboard 18mm	per Cu.m
White Virola Faced B/C	US\$305
n Cuom	70
Domestic Prices	
Ex-mill Southern Region Blockboard	per Cu.m
15mm White Virola Faced	US\$510
15mm Mahogany Faced Particleboard	US\$860
	US\$320

Indonesia

Other Panels	Per Cu.m
Export Particleboard FOB	
9-18mm	US\$140-145
Domestic Particleboard	
9mm	US\$245 U
12mm	US\$230 U
15mm	US\$210 U
18mm	US\$200
MDF Export (FOB)	
12-18mm	US\$205-215
MDF Domestic 15-18mm	US\$300-310

Taiwan Province of China, Imports



Prices of Added Value Products


Indonesia

Mouldings	
Ramin skirting	per Cu.m
(for the Italian market)	US\$885-895
Crown using Pulai or Jeluton	g
(for Japanese market)	US\$800-810
Laminated Scantlings	US\$640-660
Laminated Boards	
Falkata wood	US\$390-410
Laminated Boards	
Pine	US\$850-880
Red Meranti Mouldings	
11x68/92mm x 7ft up	
Grade A	US\$820-835
Grade B	US\$620-635

Malaysia

Mouldings (FOB)	per Cu.m	an san san san san san san san san san s
Selagan Batu Decking	US\$570-580	Ų
Kembang Semangkok	handiara o astrano Sara-	
S4S to Japan	US\$1100-1200	
Laminated Scantlings		
72mmx86mm	US\$685-690	Î

Rubberwood



Furniture

Dining suite Solid rubberwood lamin	ated top 3' x 5'
with extension leaf	US\$58-60ea U
Same with	a participation de la comparisación de la comparisación de la comparisación de la comparisación de la comparisa
Oak veneered MDF	US\$72-75ea 🔱
Windsor Chair	US\$11.50-13.00ea
Colonial Chair	US\$14.50-15.50ea
Napolean Chair	US\$23-26ea 🔱
Queen Anne Chair (with	soft seat)
without arm	US\$22-25ea ↓
with arm	US\$26-30ea 🏦

Brazil

ABIMOVEL the Brazilian Association of the Furniture Industry is projecting a minimum 20% increase in furniture and furniture component exports for this year. Total exports for 1997 are expected to reach around US600 million. For the year 2000 ABIMOVEL is projecting around US\$1000 million exports in added value products. In recent years exports of Brazilian furniture to Argentina have increased and are now running at around US\$35-40 million or about 35% of Argentina's imports.

Edge Glued Pine Panel	per Cu.m
for Korea 2nd Grade	US\$510
1st Grade	US\$770
US Market	US\$550

Taiwan Province of China

US\$1.00-1.10ea U
z US\$2.10-2.25
and

Consumers Report

Report From Japan

The Tokyo Branch of the South-Sea Lumber Association recently met to discuss the rejection, by suppliers, of a Japanese claim for a reduction in FOB prices because of the weakened Yen.

Currently log prices are up, Sarawak logs for plywood manufacture Yen 8,100 - 8,800, up Yen 400 per koku, PNG/ Solomon logs for plywood manufacture Yen 7,200 - 7,700 that is up Yen 300 per koku.

Final compiled statistics show that for 1996 plywood imports were at 5,314,000 Cu.m up almost 21% on 1995. Malaysian plywood increased by 55%. At present exports from Malaysia are aid to be down because shippers will not accept the request for lowered prices.

Delivered Prices

Asian Log, Lumber and Panel Prices

Melapi (Sarawak) Select Agathis (Sabah) Select		11,500 9,800
Logs For Sawmilling FO	B Price	Yen per Koku
TE TELEVILLA		addi tacowi
Kapur (Sarawak) Medium MQ & up	8,400	anse offensen ense offensenfanne
Keruing (Sarawak) Medium MQ & up	8,500	races second
Okume (Gabonese)	8,200	inantendelante ladat (nalisis Hall) (1996)
(PNG G3-G5 grade)	6,000	aredas ils vaces
and others Mix Light Hardwood	7,100	ode an of
Taun, Calophyllum (PNG)	120743	ensoletaine vitike it note
Small Lot (SM60%, SSM40%)	8,000	
Meranti (Hill, Sarawak)		
Meranti (Hill, Sarawak) STD Mixed	8,500	
Meranti (Hill, Sarawak) Medium Mixed	8,300	
	rice Yer	n per Koku

	OB Price Yen per Cu.m
White Seraya (Sabah)	
24x150mm, 4m 1st grad	de 130,000
Mixed Seraya 24x48m	т,
1.8 - 4m, S2S	54,000
Red Oak 5/4x6 ins and	wider
FAS (US East Coast)	125,000
	alid Kanden Doore
	etid Koud en Doars over Price Maranti
wood	alid Wood <mark>en Doars</mark> over Price Marunti 6.2x198.1 x3.5cm Sten
wood	oper Price Meranti
	oner Price Meranti 6.2x198.1 x3.5cm Steri
	oper Price Meranti

 Domestic Production from S.E Asian Logs

 11.5x900x1800mm Type 1

 1,5x900x1800mm Type 1

 1,280

 Thin

 2.3x910x1820mmType 2

 340

 Medium

 4.0x910x1820mm Type 2

 5.5x910x1820mm Type 2

 660

Tokyo Market Price Per Sheet

Plywood		Qppe
2.4x91x1820mm	Yen350	
3.6x91x1820mm	Yen500	Medi (
5.2x91x1820mm	Yen640	
Plywood for flooring	phi months son	e exel
11.5x94.5x1840mm	Yen1710	
Plywood for Printing		
3.6x123x2440mm	Yen860	197214.0

Wardrobe Doo

Other News from Japan

ITOCHU Corporation is to build a Particleboard plant in Thailand as a joint venture with, amongst others, Ruang Utai, a major sawmiller. Production start-up is scheduled for mid 1998 and the production capacity is reported to be 7,000 Cu.m per month. The plant will use Rubberwood and the total investment is said to be about Yen 1.2 billion.

> Upper Price Melamine Faced Porticlebolied 100x10cm Sterling 0.74pc

Report From China

Prices for Imported Tropical Wood Products in Shanghai and Eastern China (Yuan/cubic metre or per sheet)

	Per Cu.m
Keruing Log	101 - 101 - 101 - 101 - 101 - 101 - 101 - 101 - 101 - 101 - 101 - 101 - 101 - 101 - 101 - 101 - 101 - 101 - 101
Length: 6-20m	1880-2400
Mengaris Log	- 25 - 36B
Length 6m+	1800-1900
Malaysian Lauan Log	2
Mixed	2500-2600
Malaysian Lauan wit	h hollow heart
Mixed	1200-1400

Lauan lumber	an analas an
Thickness: 5-6cm	
Length: 3-4m	2850-3450
Lauan tongued, gi	rooved flooring strip
18mmx50-70mmx	3m 110-125
Malas tongued, gr	ooved flooring strip
18x70mm x2.2-4.1	lm110-125
Balian Flooring 1	op Grade Myanmar
18x50-70x2400m	n 300-350
Plywood from Ind	onesia
3mm 1220x2240	41 per sheet

From Europe, An Update on UK

Some consumer confidence seems now to be translating into more high street furniture sales, the recent improvement in the property market is also adding to an improvement in sentiment. These changes have provided the opportunity for some price improvement.

European analysts are now forecasting a growth in the UK construction industry of 2% during 1997. It is forecast that residential housing starts will improve, while public building projects are likely to continue to decline.

The following data from EUROCONSTRUCT shows that, while a European wide improvement in building activity of about 1% could be expected, there are big differences in building activity projections between countries in Western Europe.

Building Activity in Western Europe

		Perecnt	Change		
	1993	1994	1995	1996	1997
Germany	0.9	7.7	1.2	-3.6	-0.8
Belgium	0.5	1.4	1.3	1.8	2.3
Denmark	-5.3	2.4	7.1	4.5	4.0
Finland	-14.0	-3.0	2.0	3.0	7.0
France	-6.0	-0.2	0.1	-3.0	0.3
UK	-1.8	3.4	-0.6	0.4	1.8
Ireland	-6.4	11.8	13.7	11.6	5.0
Italy	-5.6	-2.8	1.1	2.6	1.3
Netherlands	-2.3	1.3	0.9	2.4	2.7
Norway	-2.8	11.5	11.2	3.4	3.3
Austria	2.9	4.7	-0.7	T UD CSA	-0.5
Portugal	0.5	1.0	6.0	4.5	6.0
Sweden	-9.5	-3.4	2.3	2.4	1.1
Switzerland	-2.0	5.2	-4.3	-4.5	-3.2
Spain	-7.5	1.2	5.0	1.0	3.0

1996 estim. 1997 forecast Source EUROCONSTRUCT

Building Activity in Western Europe by Type Percent Change

		1993	1994	1995	1996	1997
Residential Prope	rty	0.5	9.4	2.6	-2.5	-0.8
New Commercial						
Buildings		-10.5	-3.2	1.9	0.6	1.3
New Public						
Buildings		-1.6	0.1	-1.9	-3.8	-1.6
Public Engineerin	g					
Work		-3.7	1.2	-0.2	-2.4	1.0
Renovation		-1.1	2.9	1.6	1.5	2.0
Building Activity						
Total		-3.1	2.8	1.3	-0.8	0.9

1996 estim. 1997 forecast Source EUROCONSTRUCT

UK Company News

Phildrew Ventures of the UK has acquired a majority stake in GWS, which specialises in modular shelving and shopfitting systems. Phildrew Ventures, which specialises in management buy-outs, paid ú18.5 million for its stake. GWS has a turnover of ú24 million a year.

Upmarket contract cabinet furniture manufacturer C&C Designs is to expand. A Sterling 500,000 investment will enable the company to increase the size of its factory in Fakenham to 35,000 sq ft and to raise production staff levels from 50 to about 75. In the past two years C&C has seen rapid expansion with turnover topping Sterling 1.3 million in 1995. Prices in UK

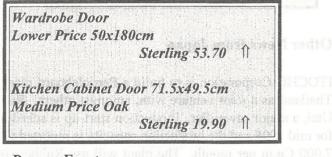
Wooden Windows	
Upper Price Hardwood 120x135cm	n
Sterling, 304.0	70 介
Medium Price Hardwood 120x135	cm
Sterling 224.5	0 1
Lower Price Softwood 120x135cm	
Sterling 108	Î
Solid Wooden Doors Upper Price Meranti 76.2x198.1x3.5cm Sterling 248.5 Medium Price Sapele	0 îì
76.2x198.1x3.5cm Sterling 146.9 Lower Price Veneered	0 1
76.2x198.1x3.5cm Sterling 40.75	€

Kitchen Chair Upper Price Solid Oak Sterling 323.00

Dining Chair Upper Price African Mahogany Sterling 328.00 Medium Price African Mahogany Sterling 208.00

Dining Table Upper Price African Mahogany 80x160cm Sterling 1019.00 Medium Price African Mahogany 80x160cm Sterling 884.00 Lower Price African Mahogany 80x160cm Sterling 693.00

Furniture and Components



Drawer Front

Upper Price Melamine Faced Particleboard 100x10cm Sterling 0.74/pc

Medium Price		AND NO.
Melamine Faced	Particleboard	1997 - AND
100x10cm	Sterling 0.59/pc	
Lower Price		
Melamine Faced	Particleboard	
100x10cm	Sterling 0.53/pc	

Other News from Europe

Axcel Industri Investor, the Danish investment company, has recently acquired P Vestergaards Moebelfabrik, a manufacturer of chipboard based furniture with a turnover of Dkr 150 million. P Vestergaards will become a subsidiary of Tvilum Gruppen, the largest D-I-Y furniture producer in Europe (with a turnover of Dkr 650 million), which had been acquired by Axcel last year. With it recent acquisitions the investment company is forming the largest furniture group in Denmark.

The French group Valois Habitat expects to achieve sales of Ffr 850-900 million in 1997 with its five subsidiaries and is investing Ffr 160 million to modernize their production facilities. The investment plans include a Ffr 15 million investment for Eguisier, the group's subsidiary which produces infants furniture (with a turnover of Ffr55 million).

In 1996 Alno (Pfullendorf), German kitchen manufacturer, reported a DM3.8 million loss in the parent company. The group made a profit of DM7.1 million and turnover increased by 4% to DM909 million.

UPM-Kymmene, major Finnish forest company, is to sell of its 44% stake in Lenraumamebel, Russian furniture factory located in St. Petersburg. The stake should be sold to Russian partners in the turn of few months. UPM-Kymmene is not planning to invest in Russia at this stage.

In 1995 furniture sales in Spain were led by living and dining rooms (20.4%), followed by kitchens (15.2%), bedrooms (15%) and upholstered furniture (10.2%). In the same year Spanish furniture exports totaled Pta 124,854 million, while imports were worth Pta 58,180 million.

A specialized store for Italian upholstered furniture by Natuzzi has been opened in St. Petersburg by Okania. Natuzzi products are in demand in Russia, due to a wide range of products and prices.

US Industry Report

US prices

Rough Sawn Hardwood Lumber Appalachian Red Oak kiln dried, FAS US\$1,537 per MBF

Dressed Hardwood Lumber North American Species Appalachian Oak planed 2 sides US\$1,560 per MBF

Hardwood Dimension Stock Appalachian Red Oak Strips random length, clear 1 face and 2 edges 6" to 16'10% 4'-5' US\$1,490 per MBF

Lumber, Genuine Mahogany Bolivia, Brazil, Honduras Select or Better 1 ins Stock Dock side US West Coast Kiln Dry US\$2620 per MBF Air Dry/Green US\$2475 per MBF Lumber, Philippine Mahogany / Meranti

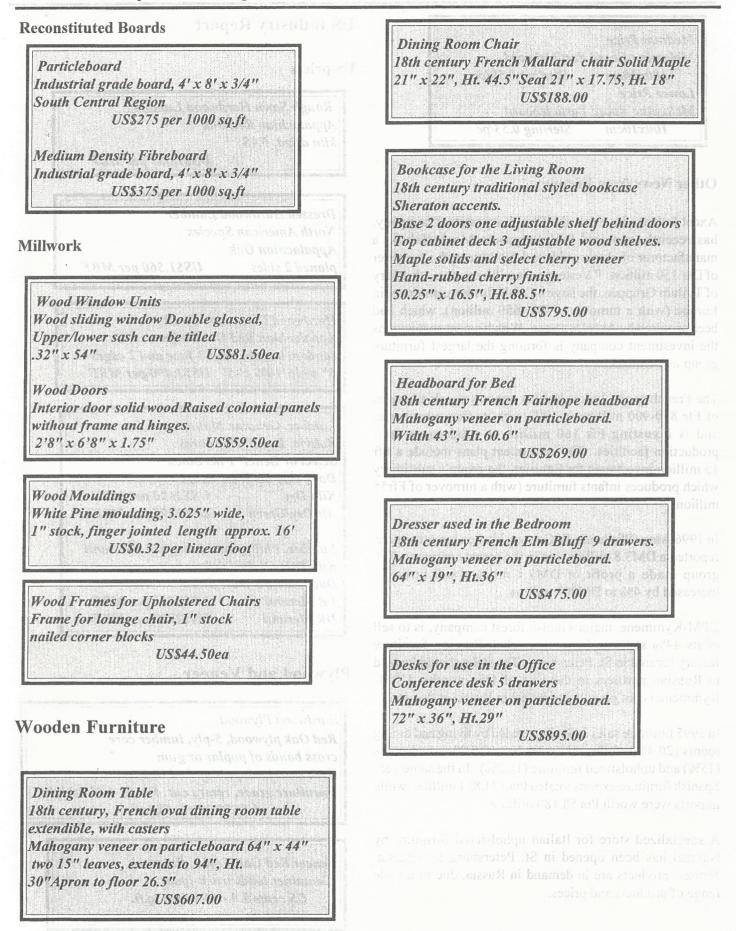
Kiln Dried, kiln dried Dock side US West Coast LR Meranti US\$2035 per MBF DR Meranti US\$2220 per MBF

Plywood and Veneer

Hardwood Plywood Red Oak plywood, 5-ply, lumber core cross bands of poplar or gum Both exterior layers of Red Oak Furniture grade, rotary cut 4' x 8' 0.75" thick US\$50.20 per Sheet

Veneer Red Oak, 1/45", flat stock, Container loads/truck-loads US cents 9.0 - 14.0 per sq.ft.

International Tropical Timber Organiza



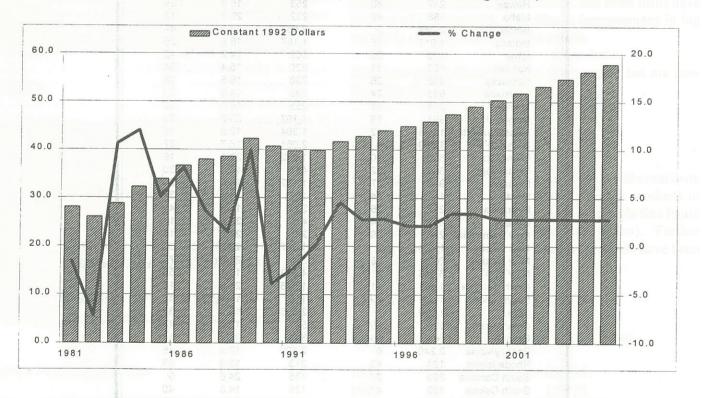
Trends in the US Furniture Market (Part 2)

Growth Rates in the US Furniture Market

As a result of a combination of factors, including a faster population growth among those over 40 years of age and almost no growth among those under 40, plus stabilised rates of marriage and divorce across the age spectrum, it is expected that the number of households in the United States will grow by 9.5 % over the next decade. This represents a pace slightly faster than the forecast 8.9 % population growth. Analysts expect real disposable income per household to increase by a projected 14 - 14.5 % (or at a pace of about 1.3 % per year). Thus total real disposable income will grow by around 25.0 % between 1995 and 2005.

On the basis of the above assumptions, it is anticipated that real household furniture spending will grow by just over 19 % over the same period, or at a pace that will reduce it from accounting for just under 0.796 % of after tax real household income as of 1995 to one approaching 0.759 % in 2005. Over that period, then, it is forecast that sales will grow from an estimated US\$47.7 billion in 1995 to a projected US\$56.8 billion in 2005 (in constant 1992 dollars).

The figure below shows the likely path for furniture expenditures, in real terms, over the period 1995 - 2005, against the backdrop of trends over the last decade and a half.



United States Consumer Spending on Household Furniture 1981-1996 with Forecast to 2005 (billion US\$ Left Scale, Percent Change Year on Year Right Scale)

Following a real gain in expenditure of 2.3 % in 1996 it is anticipated that gains of 2.1 % in 1997 and of 3.4 % in each of 1998 and 1999 will be seen. Through the remainder of the forecast period it is projected that real growth in expenditure on furniture of about 2.8 % per year, reflecting the underlying, longer-term, pace set by household growth and growth in real incomes per household.

Market Forecast by State

The table below shows how the US household furniture market is likely to develop on a state by state basis over the next decade. This table reveals that the highest growth rates in household furniture spending will occur in Nevada (up a projected 38 %), Utah (35 %), Arizona (34 %), and Florida (32 %), all reflecting stronger than average household growth and household income growth; these states are all expected to attract the US migratory population The lowest growth rates in household furniture spending are projected for the District of Columbia (1 %), New York (10 %), North Dakota (11 %), and West Virginia (11 %). These low rates reflect the effects of federal cutbacks and/or net outward migration.

Consumer Spen		ehold Furnit f constant 19		1995 and f	or 2005	% between 1995 an
	1995		2005	Percent	0000220 5500	On the basis of the a
And Sofficiardo Longo	US\$ Millions	Rank	US\$ Millions	Change	Rank	% over the same per
Alabama	692	25	816	18.0	23	income as of 1995 to
Alabama	111	48	145	30.6	5	
Arizona	716	22	962	34.3	3	estimated US\$47.73
Arkansas	389	33	464	19.4	21	
California	5,739	1	6,995	21.9	14	the second second Barrell
Colorado	706	23	895	26.7	6	The HEADS DOLLARS
Connecticut	719	21	808	12.4	47	backdrop of rends of
Delaware	136	45	160	17.7	24	
Dist. Columbia		46	133	1.1	51	in the second stress of the second stress of the
Florida	2,639	4 blodes	3,473	31.6	4	ARTE DESIGN
1 Ionau		10	1,540	23.3	12	
Georgia	1,249	40	253	16.6	29	and the break the b
Hawaii	217		232	23.3	13	
Idaho	188	42		13.0	44	
Illinois	2,258	5	2,552		26	and the part of the
Indiana	1,017	15	1,187	16.8	42	
lowa	498	30	569	14.2	34	
Kansas	458	31	529	15.4	28	
Kentucky	626	26	730	16.6		and tep scennent bosts
Louisiana	693	24	796	14.8	38	1
Maine	214	41	255	19.0	22	
Maryland	991	16	1,192	20.2	20	precompetitive and
Massachusett	A COMPANY OF A COM	12	1,394	12.8	45	
Michigan	1,769	8	2,064	16.7	27	0.0 m
Minnesota	850	20	1,022	20.3	19	
Mississippi	399	32	465	16.6	30	
Missouri	948	17	1,102	16.3	31	
Montana	141	44	162	14.8	37	A
Nebraska	292	36	333	14.3	41	
Nevada	299	34	412	37.8	1	
New Hampshi		39	277	24.4	11	
New Jersey	1,669	9	1,937	16.1	32	
New Mexico	262	38	330	26.0	7	
New York	3,646	2	4,013	10.1	50	
North Carolina	1,241	11	1,546	24.6	10	
North Dakota	104	49	116	11.1	49	
Ohio	1,999	7	2,306	15.3	35	
Oklahoma	526	29	597	13.4	43	
Oregon	564	28	683	21.1	18	
Pennsylvania	2,240	6	2,526	12.8	46	1000
Rhode Island	184	43	213	15.8	33	
South Carolina		27	736	24.6	9	
South Dakota	120	47	138	14.3	40	
Tennessee	902	19	1,096	21.5	16	
Texas	3,155	3	3,953	25.3	8	
Utah	290	37	390	34.6	2	
Vermont	102	50	117	15.2	36	unclineas a Boumono a
Virginia	1,231	13	1,493	21.3	17	1998 ave 960 libon 8001
	1,023	13	1,246	21.9	15	on femily and and and
Washington West Virginia			327	11.4	48	a mone in crommin au
West Virginia	293 909	35 18	1,064	17.0	25	real incomes per inform
Wisconsin				14.7	39	
Wyoming	84	51	96	17.7	00	18

Cameroon	C.F.A.Franc	578.03	Australia	Dollar	1.2667
Central African Republic	C.F.A.Franc	578.03	Canada	Dollar	1.3648
Congo, People's Rep.	C.F.A.Franc	578.03	China	Yuan	8.2957
Cote d'Ivoire	C.F.A.Franc	578.03	Egypt	Pound	3.3938
Gabon	C.F.A.Franc	578.03	Austria	Schilling	12.0595
Ghana	Cedi	1867.5	Belgium	Franc	35.35
Liberia	Dollar	1	Denmark	Krone	6.5335
Togo, Rep.	C.F.A.Franc	578.03	Finland	Markka	5.111
Zaire, Rep.	New Zaire	143000	Germany	Mark	1.7315
Cambodia	Riel	2300	Greece	Drachma	269.19
Fiji	Dollar	1.4071	Ireland	Punt	1.554
India	Rupee	35.867	Italy	Lira	1698.65
Indonesia	Rupiah	2393.75	Netherlands	Guilder	1.9297
Malaysia	Ringgit	2.4827	Portugal	Escudo	171.97
Myanmar	Kyat	6.2797	Spain	Pesata	145.09
Papua New Guinea	Kina	1.3803	Sweden	Krona	7.6477
Philippines	Peso	26.3245	United Kingdom	Pound	1.6063
Thailand	Baht	25.925	Japan	Yen	121.25
Bolivia	Boliviano	5.22	Nepal	Rupee	56.95
Brazil	Real	1.0526	New Zealand	NZ Dollar	1.4183
Colombia	Peso	1059	Norway	Krone	6.921
Ecuador	Sucre	3715	Korea, Rep. of	Won	869.65
Guyana	Dollar	140.3	Switzerland	Franc	1.4776
Honduras, Rep.	Lempira	12.76	Russian Fed.	Ruble	5683
Panama	Balboa	1			
Peru	New Sol	2.623			
Trinadad and Tobago	Dollar	6.1952			
Venezuala	Bolivar	477.38			

World Value of the US Dollar 7 March 1997

	Abbreviations		
LM	Loyale Merchant, a grade of log parcel		Cu.m Cubic Metre
FOB	Free-on-Board	SQ	Sawmill Quality
SSQ	Select Sawmill Quality	KD	Kiln Dry
AD	Air Dry	FAS	Sawnwood Grade First and
Boule	A Log Sawn Through and Through		Second
the boa	rds from one log are bundled	WBP	Water and Boil Proof
togethe	\sim . The second s	MR	Moisture Resistant
BB/CC	Grade B faced and Grade C backed	рс	per piece
Plywoo	d di to otti area s	ea	each
	1000 Board Feet	BF	Board Foot
Sq.Ft	Square Foot	MDF	Medium Density Fibreboar
	French Franc	F.CFA	CFA Franc
	0.278 Cu.m or 120BF	U ∩ U	Price has moved up or dow

This Market Service can be accessed on the ITTO Internet Home Page at:

http://www.itto.or.jp

It is also freely available by E-mail. To be included on our E-Mail mailing list please send your E-Mail address to:

mjadams@itto.or.jp