## FLEGT VPA Independent Market Monitoring (IMM)

ITTC Market Day, Lome, Togo, December 2019

**Independent Market Monitoring of FLEGT-Licensed Timber** 







#### Introduction

- Sustainable Timber Information Exchange (STIX)
- FLEGT VPA partners in trade
  - Global tropical timber trade
  - •EU timber trade
- Indonesian (FLEGT licensed) timber in EU trade
- VPA partner trade flows in relation to certified flows
- Concluding comments

#### www.stix.global



Joint ITTO-GTF initiative

On-line, updated monthly, open source, wood product trade flow database & dashboard

HS44 (wood), 47 (pulp), 48 (paper), 94 (furniture)

Highest HS resolution

Current coverage 44 countries, all the largest importers, >85% of world consumption

Value data standardized (US\$, Euro)

Quantity data: as nationally reported, to be standardized in 2020 (tonnage & roundwood equivalent volume)

EU28 COMEXT data combined with data procured from BTS for Indonesia, Malaysia, Brazil, Chile, South Africa, China, Hong Kong, Taiwan, USA, Canada, Japan, South Korea, Switzerland, Norway, Australia, New Zealand (plus Russia in 2020)

Data validation routine for COMEXT, to be extended to BTS data in 2020

National authorities encouraged to contribute data where there are gaps



Pulp
Paper
Paper
Other furniture

2015 January

Period

₩ HS - 940330 - Wood - Office

to

") Reset

▶ Apply

2019 August





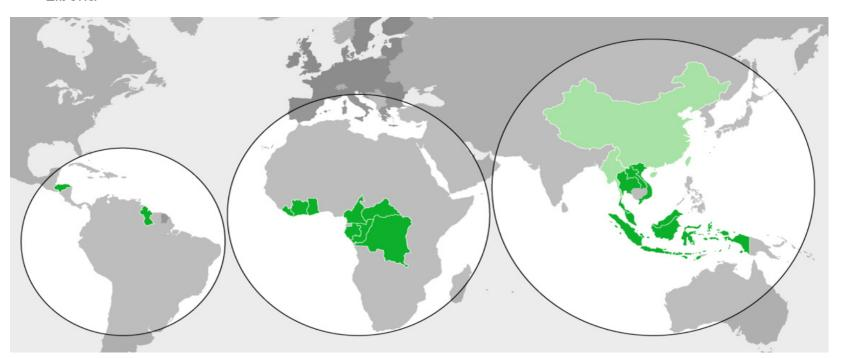
### www.stix.global



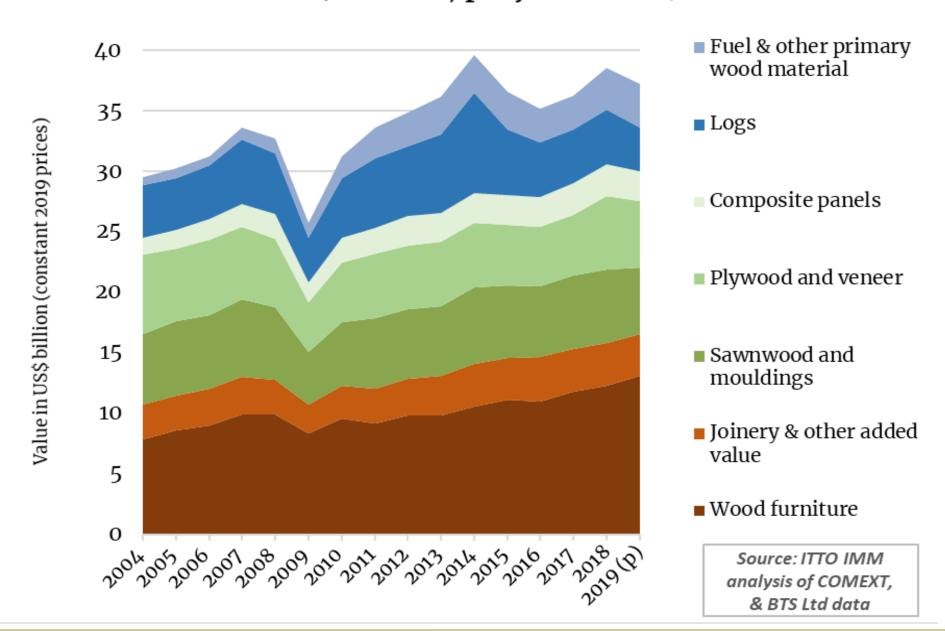
#### **FLEGT VPA status**

- FLEGT Licensing
  - Indonesia
- VPA implementing (Asia)
  - Vietnam
- VPA Implementing (Africa)
  - Cameroon
  - Central African Republic
  - Republic of Congo
  - Ghana
  - Liberia

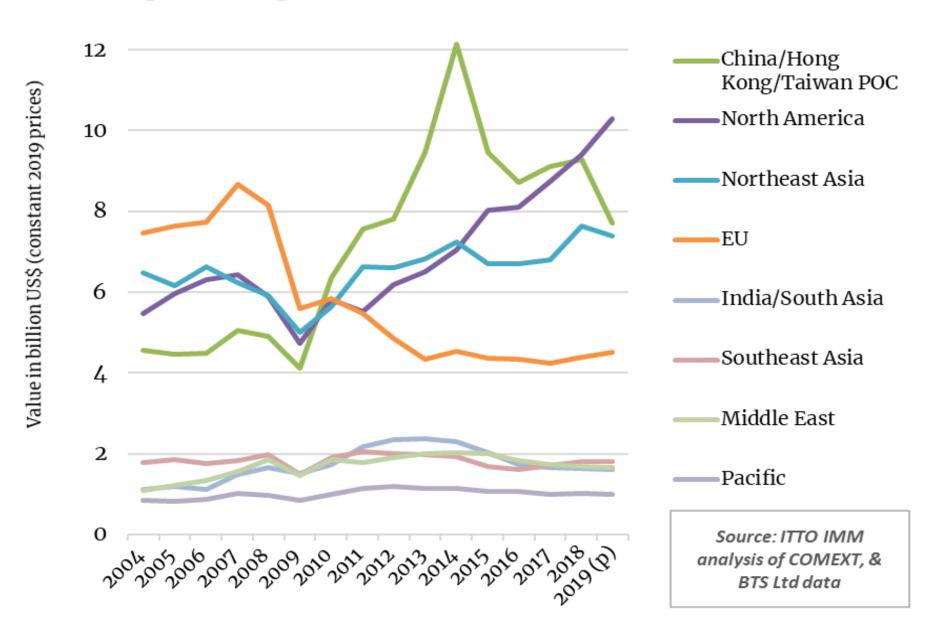
- VPA initialed (South/Central America)
  - Guyana
  - Honduras
- VPA negotiating (Asia)
  - Lao PDR
  - Malaysia
  - Thailand
- VPA negotiating (Africa)
  - Côte d'Ivoire
  - Democratic Republic of Congo
  - Gabon

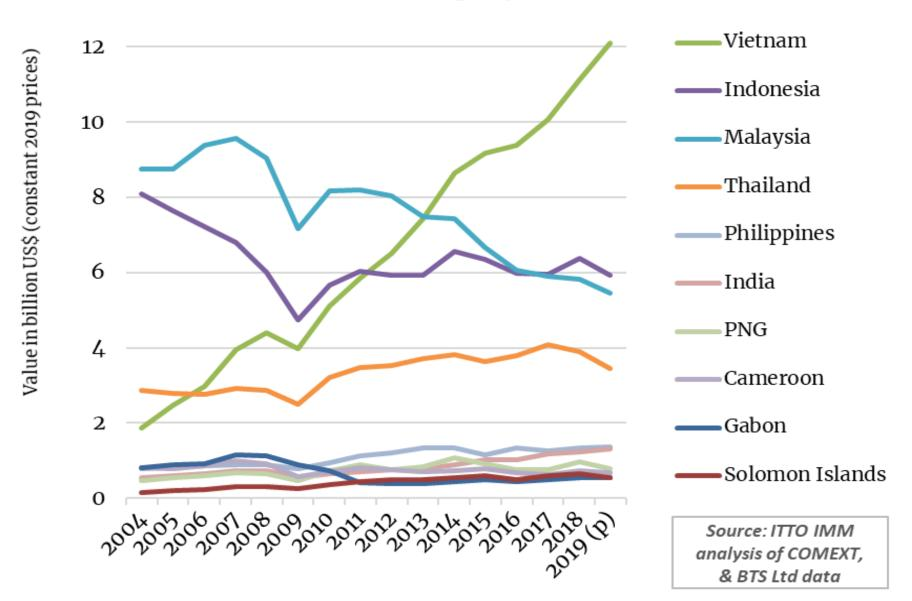


### Global tropical wood trade by product group: 2004 to 2018, projected 2019

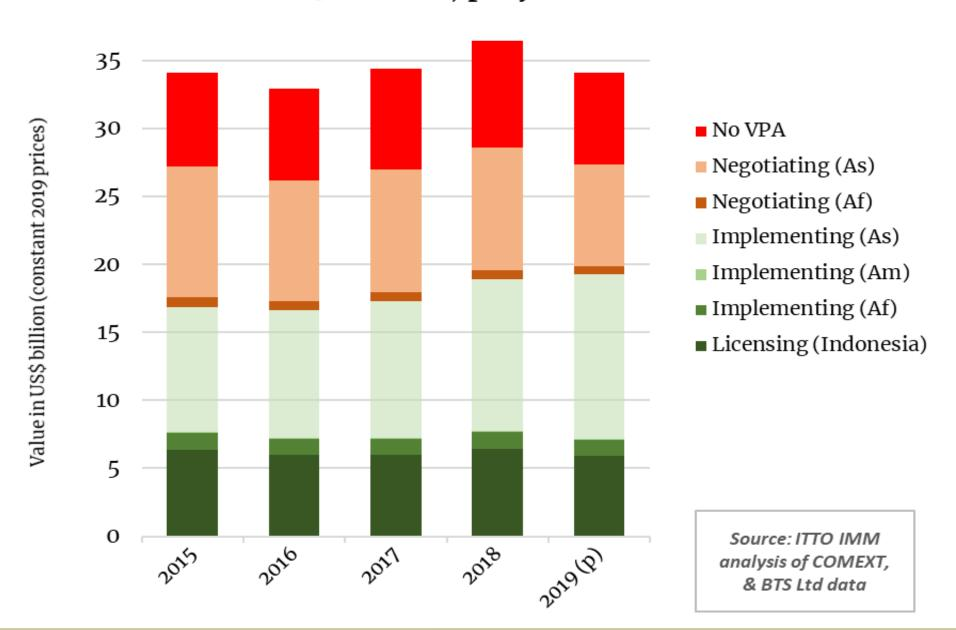


## Tropical wood product imports by global region 2004 to 2018, projected 2019



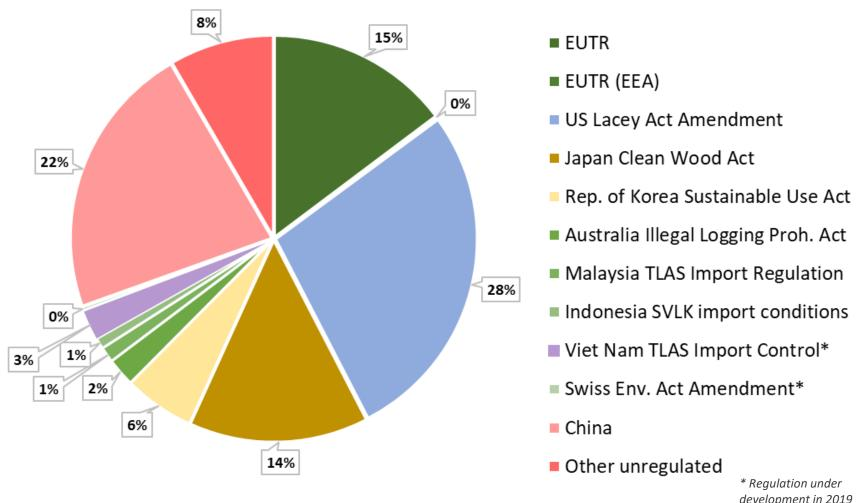


#### Global tropical wood trade by VPA status 2015 to 2018, projected 2019



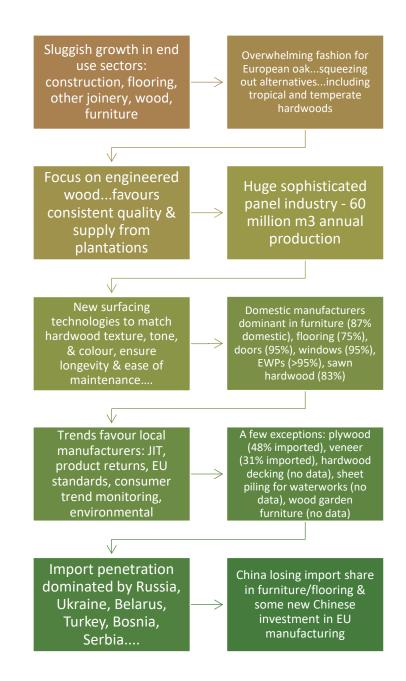
#### % of global tropical wood import value subject to import control in 2019

#### Projected global tropical wood trade in 2019: US\$34 billion

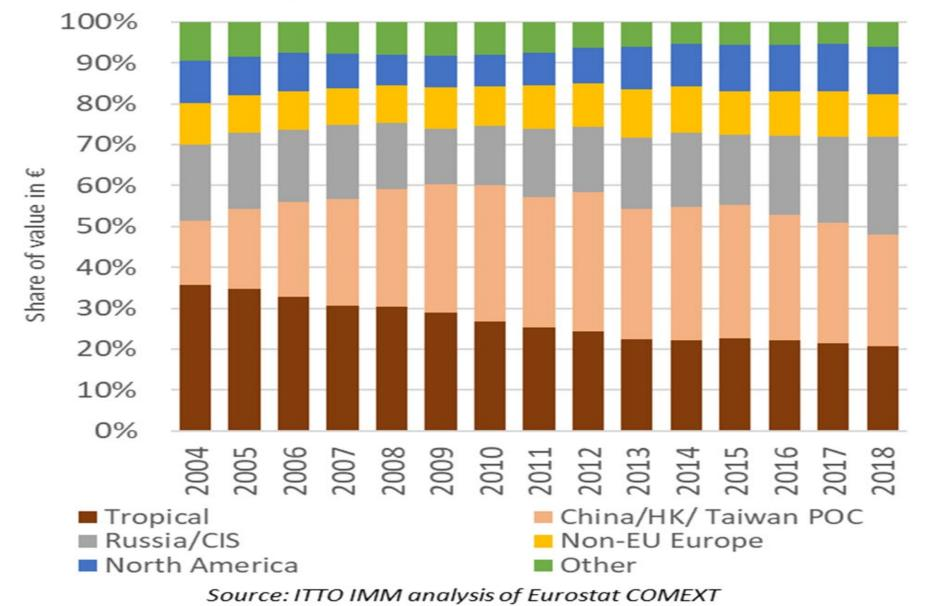


development in 2019

# EU market: challenging ground for VPA partner suppliers

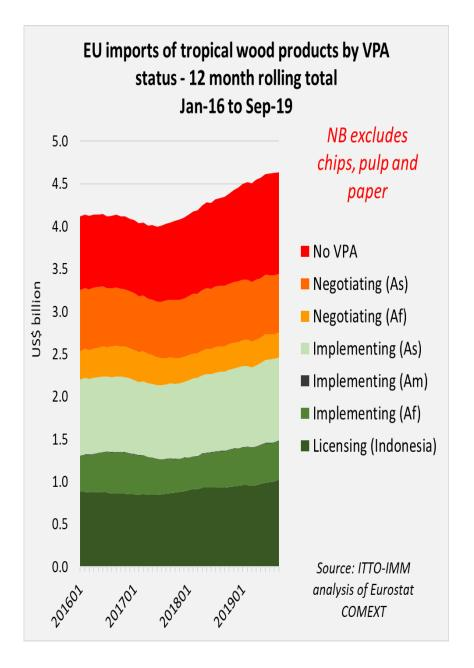


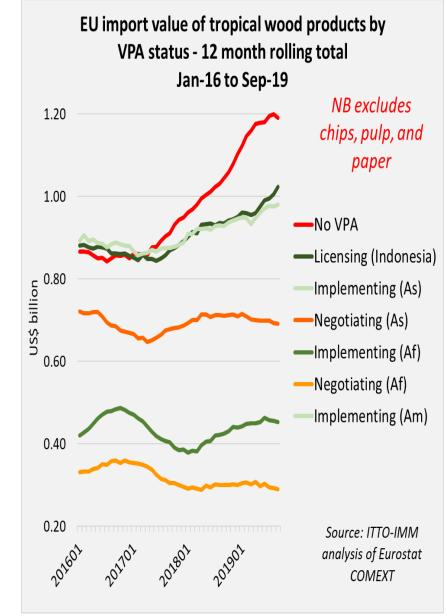




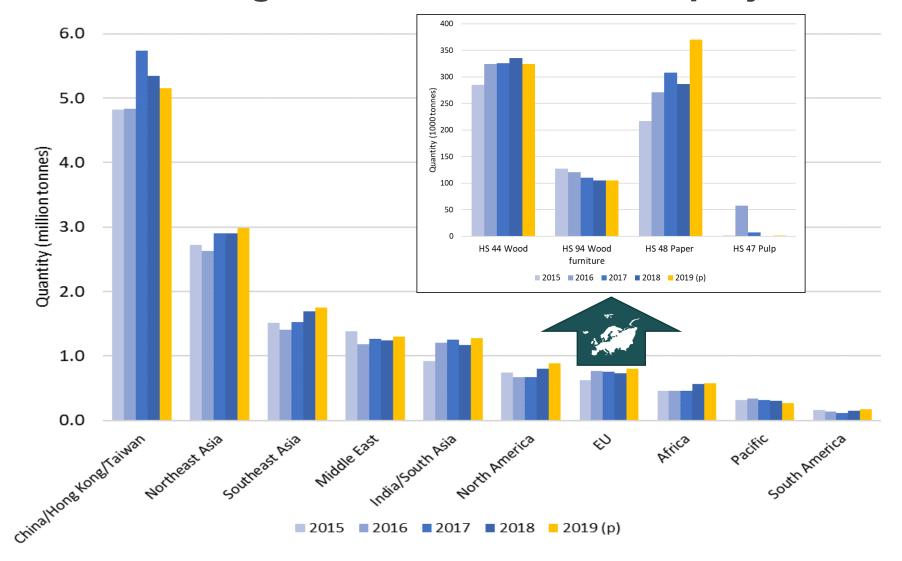
## 10 strategies to improve the market position of VPA partner timber in the EU

- Ordered by priority and likely effectiveness at IMM Trade Consultations
  - Regulatory approach: increase supply of FLEGT-licensed timber & effective enforcement of EUTR
  - 2. Gather LCA data on tropical timber & promote wider environmental benefits (e.g. carbon)
  - Recognise FLEGT licensed timber as equivalent to FSC & PEFC in government procurement
  - 4. Liaise with ENGOs
  - 5. Private sector voluntary: FSC/PEFC certification, responsible procurement policy, Fair & Precious brand
  - 6. Move up the value chain more secondary, tertiary and EWPs
  - 7. Promote technical qualities to engineers, architects and specifiers
  - 8. Research matching timbers to end-user applications
  - 9. More engagement in EU technical standards-setting bodies
  - 10. Pro-active steps to build B-to-B relationships (e.g. trade missions, trade shows etc).
- Zero rated (No votes at any IMM Trade Consultation)
  - Deregulation. i.e. repeal EUTR & FLEGT VPA obligations

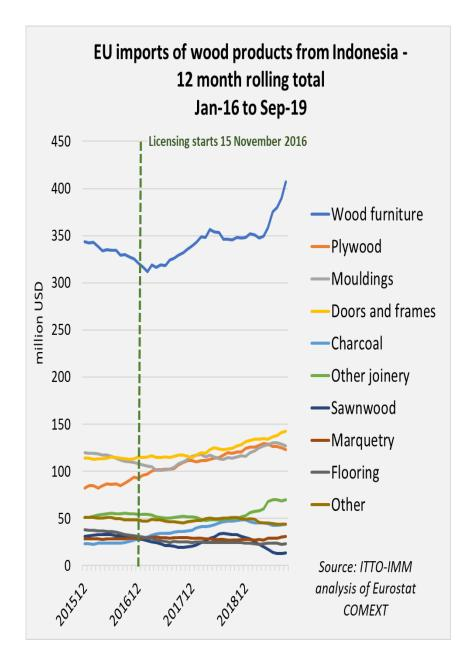




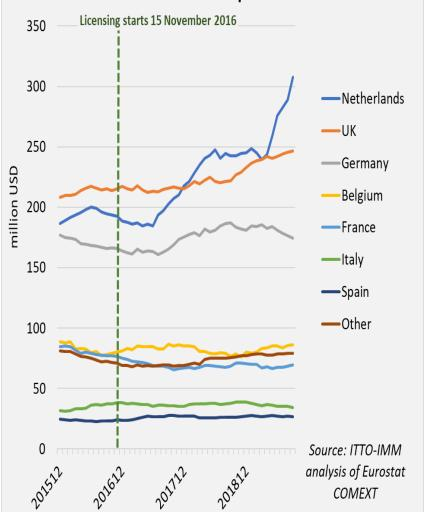
## Indonesia timber product export quantity by destination region: 2014 to 2018, 2019 projected

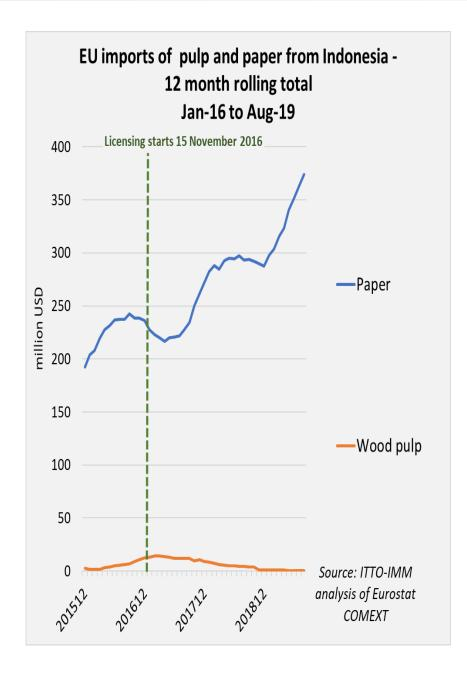


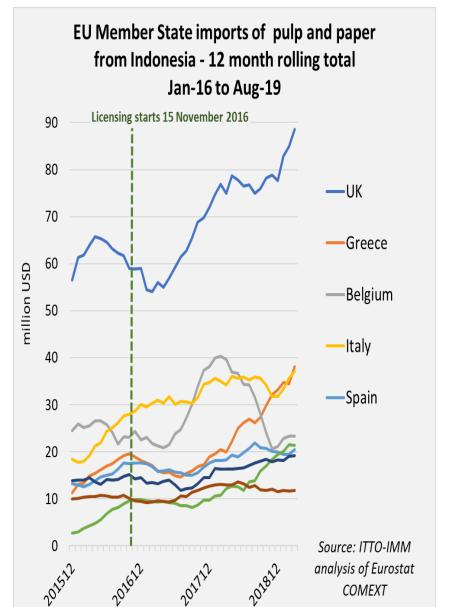
Source: IMM analysis of Indonesia export data from BTS Ltd



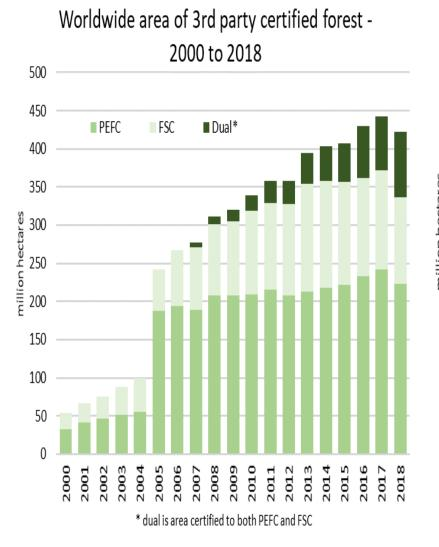


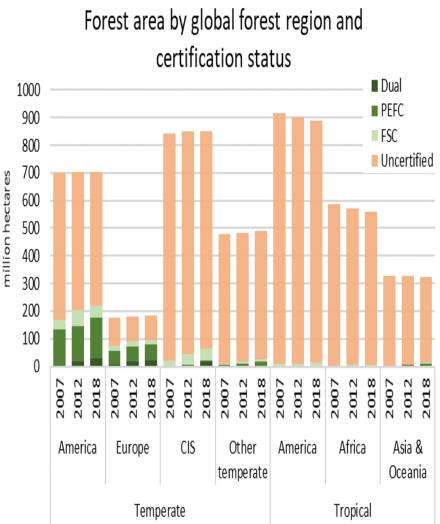




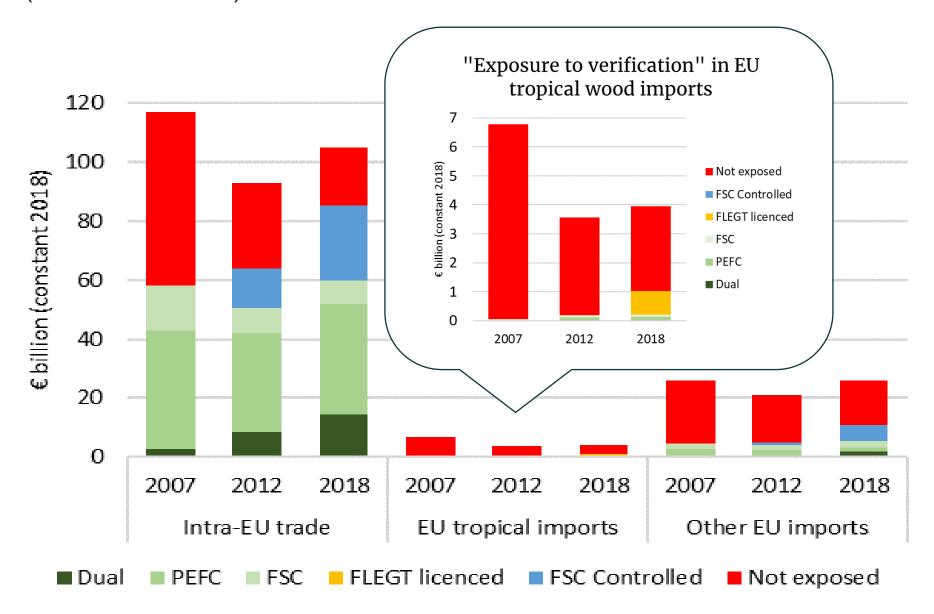


#### Uneven growth in forest certification

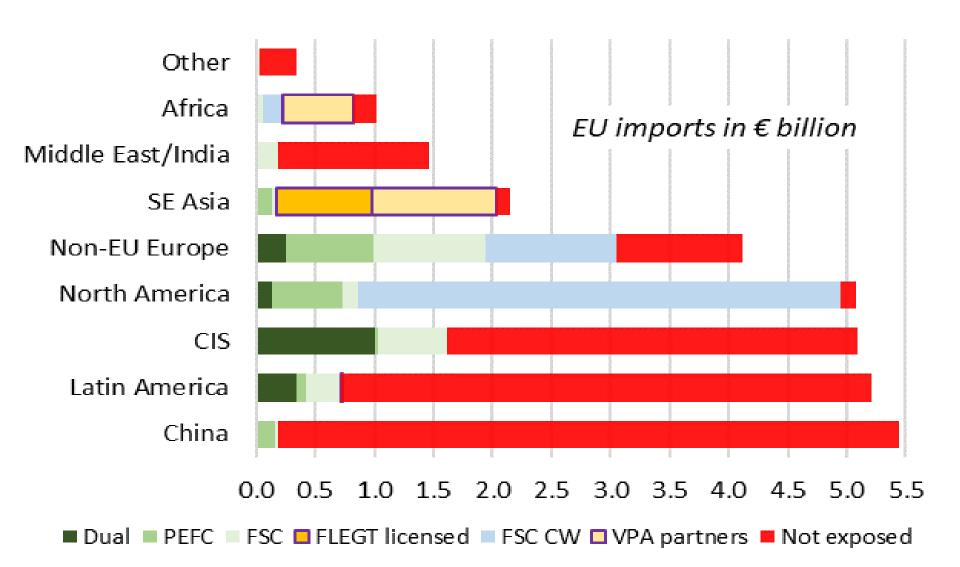




"Exposure to verification" in Intra-EU and Extra-EU wood (HS44 & HS94) trade in 2007, 2012, and 2018



"Exposure to verification" in Extra-EU wood (HS44 & HS94) trade by major source of supply in 2018



#### Concluding comments

- Recent global trade flow trends increasing role for VPA partner timber products
- In 2019, 70% global tropical timber imports by countries imposing regulations requiring legality assurances
- FLEGT VPA process offers scale in provision of these assurances
- Success of FLEGT should not be judged only on narrow metric of rising share of EU market
- Nevertheless early signs FLEGT is having a positive impact in the EU market
- Strong support for FLEGT licensing & EUTR in EU importing sector
- Concerted effort required to remove remaining barriers: expand recognition in procurement policy; raise awareness of sustainability benefits; build on potential synergies with forest certification
- Targeted communication of FLEGT emphasising link to carbon mitigation

#### Thank you

Rupert Oliver
IMM Trade Analyst
technical@flegtimm.eu

**Independent Market Monitoring of FLEGT-Licensed Timber** 





