

Talk to be presented at the International Timber Trade Organisation's (ITTO) *International Conference on Sustainable Mangrove Ecosystems*, Bali, Indonesia, 18 to 21 April 2017 in cooperation with the Ministry of Environment and Forestry of Indonesia, and the International Society for Mangrove Ecosystems (ISME)

Measuring Mangrove (Blue) Carbon Fluxes

ONG Jin Eong

Honorary Chief Technical Advisor

International Society for Mangrove Ecosystems (ISME).

Retired Professor / Director Centre for Marine and Coastal Studies Universiti Sains Malaysia Penang, Malaysia.

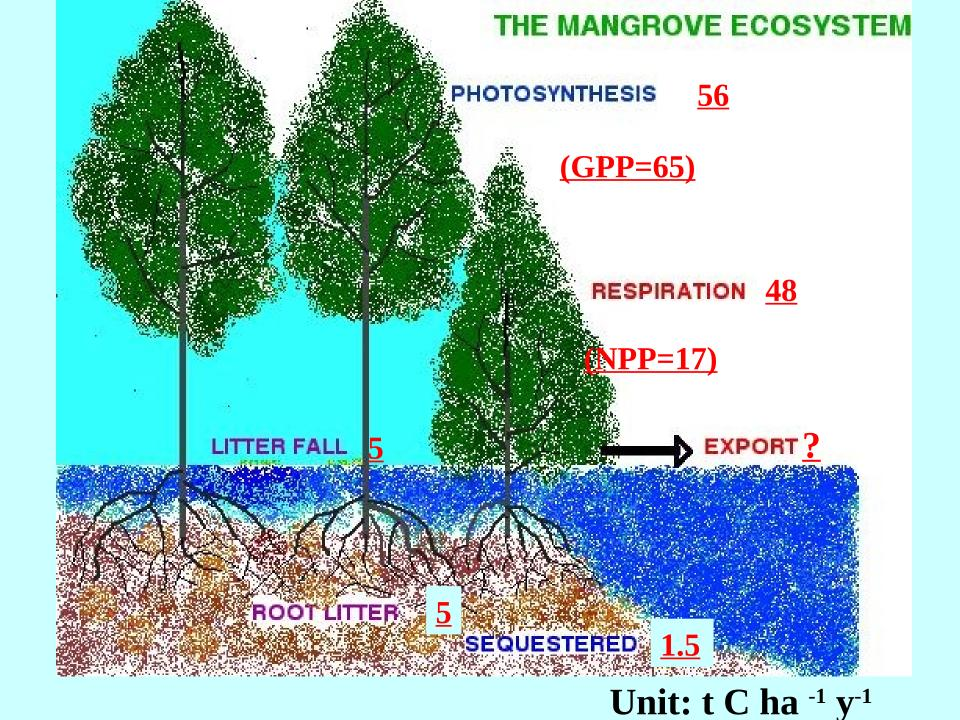
<mangroves@yahoo.com>

OUTLINE

- 1. Background
- 2. (Blue?) Carbon Trading
- **3. Standing Biomass & Productivity**
- 4. Carbon Sequestration
- 5. Mangrove "Outwelling"
- **6.Moving Forward, Sustainably.**


1. BACKGROUND

- Ong, Gong, Wong *et al* Team at USM
- Long-term study on Carbon, Nitrogen and Phosphorus Budgets:
 - Biomass and Productivity (Vertical Fluxes)
 - Sequestration in soil
 - "Outwelling" (Horizontal Hydrodynamics Fluxes)



2. BLUE CARBON TRADING . . . 3. STANDING BIOMASS & PRODUCTIVITY

- STANDING BIOMASS - Allometric equations
- **PRODUCTIVITY**
 - Is a rate (i.e. per unit time)
 - Leaf Litter fall / Root litter
 - Photosynthesis (and Respiration)




Allometric Regressions (Ong et al., 2004)

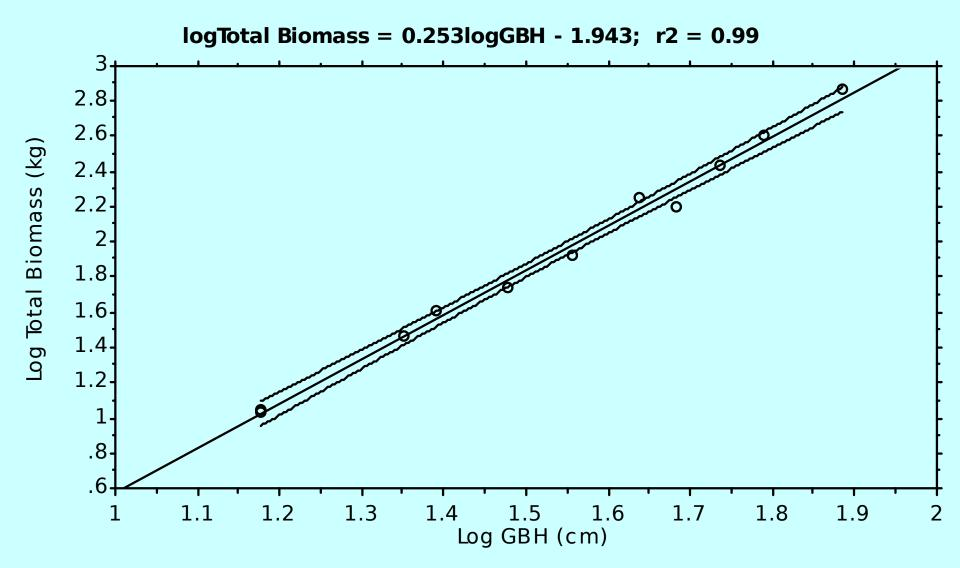
Rhizophora apiculata log Above-ground Biomass(kg) = 2.523 log GBH(cm) -1.943 r² = 0.98



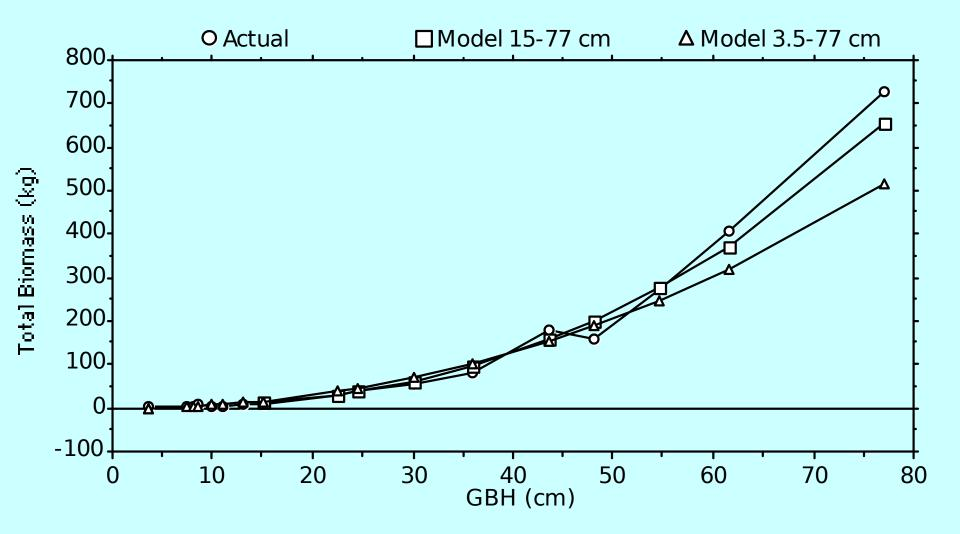
LESSONS LEARNT Have Fun



Rhizophora apiculata Allometric Regression Which is the best equation to use?



Allometric Regression is just a Model with associated errors



Productivity / litter-fall are RATES

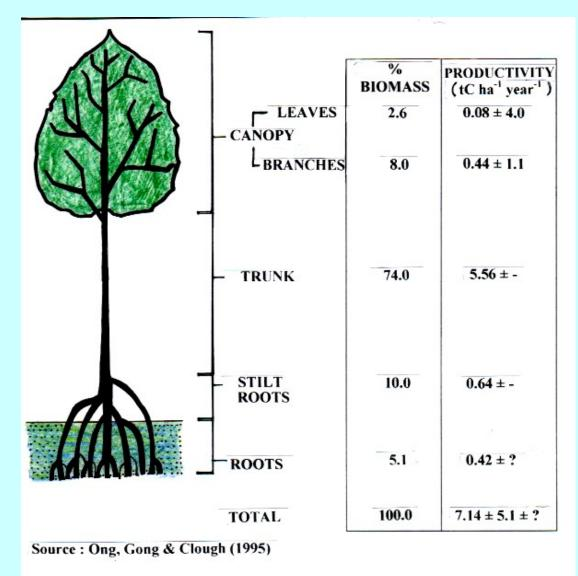


PRODUCTIVITY Nett (above-ground) Lesson Learnt; Account for Dead Trees

Age (yrs.)	Biomass (t/ha)	MAI (t/ha)	Litter (t/ha/yr)	Nett Productivity (t/ha/yr)
5	16	3	7	10
10	180	18	10	28
15	200	13	10	23
25	300	12	11	23

Ong et al. (1984)


Biomass Partitioning & Growth





Photosynthesis & Respiration (Gas Exchange)

Extreme Science?



Lesson Learnt: Build Twin Towers





4. CARBON SEQUESTRATION

SOIL CORE MEASUREMENTS

- •Soil carbon: 15 %
- •Soil density: 0.7
- •Depth: about 10 metres
- •Total Carbon: 10,500 t ha-1
- •Age: approx. 7000 years
- •Sequestration: 1.5 t ha-1 yr-1

From: Ong (1993) in Chemosphere

Mangrove Shrimp Ponds have Massive Carbon Footprints

SHRIMP PONDS IN MANGROVE: A HUGE CARBON FOOTPRINT

50-75 t C ha⁻¹ yr⁻¹ (over a 10-year period) released to the atmosphere

i.e 50 times the sequestration

5. MANGROVE OUTWELLING No mangroves, no prawns?

- Golley,F., Odum, H.T. & Wilson, R.F. (1962)
- Odum, E.P. (1968)
- Macnae, W. (1974)
- Martosobroto P. & Naamin, N, (1977)
- Nixon, S. (1980)
- Kjerfve, B. et al. (1981)



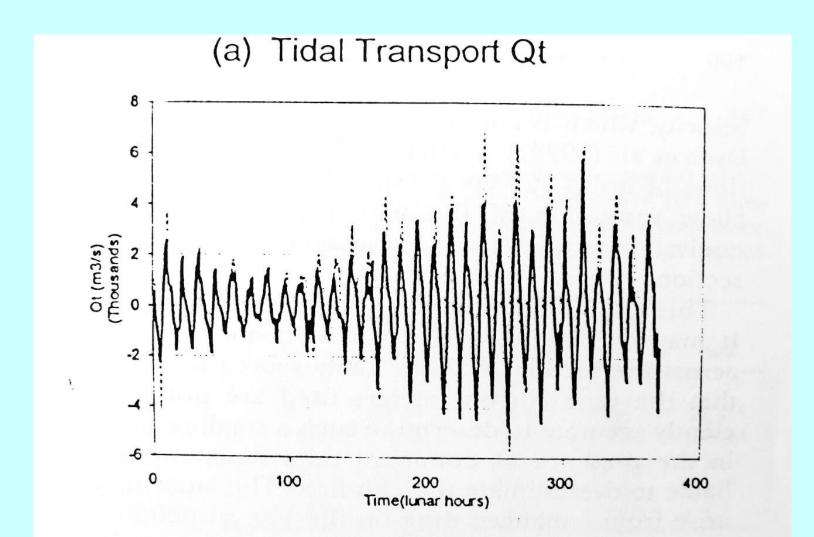
High technology self-recording current meters



Low-tech deployment of high-tech current meters

Simpson, J.H., Gong, W.K. & Ong, J.E. (1997)

Lesson Learnt:a low Signal / high Noise problem?Possible Solution:use of ADCP?





Scott Nixon's, (1980) critique on "Outwelling"

A relatively few researchers, however well-meaning and able, failed to make and maintain a firm distinction between what they thought was happening, or what they thought 'ought' to be happening and that they had good data to show was happening. Because they told their story so often (and at times so eloquently), because at least some of them were very well-known and respected, because the credibility of the printed scientific literature was so strong, perhaps because it sounded like such a good story, too many of us failed for too long to examine the concept critically. Instead, we passed it on eagerly as one of the accomplishments of marine ecological research. And we passed it on very effectively to students, to managers, to legislatures, to funding agencies and to each other. It occurs to me that **if the early papers had clearly** presented 'outwelling' as an exciting hypothesis, it might not have taken so long for the data necessary to evaluate it to become available. It is reassuring that the scientific process has prevailed, and that we have begun to obtain some of the data necessary to evaluate the hypothesis, but it is humbling to realize how quickly and completely an idea becomes implanted in the literature, and in our minds, with so few data to support it.

It is a bad bargain to trade our credibility for political advantage. Science is a social enterprise, we communicate through the scientific literature, and we must do nothing to undermine the integrity of that communication. Both in sending and receiving information, **we must remain skeptical**. Reading . . .

6. Going Forward, Sustainably

• For carbon trading to be sustainable, the measurements of carbon fluxes must be under pinned by science. This, together with attaining SDG No.14, has to be driven by adequate scientific research funding:

A mechanism (e.g. a Research Cess Fund) must be established so that a small part of the gains from carbon trading can be used to fund the under pining science. I thank the International Tropical Timber Organization, ISME & MoEF, Indonesia for so generously sponsoring me..

Thank you all and Have a Very Good Day.

REFERENCES

- Golley,F.,Odum, H.T. & Wilson, R.F. (1962). The structure and metabolism of a Puerto Rican red mangrove forest in May. *Ecology* **43**: **9-19**
- Kjerfve, B., Stevenson, L.H., Proehl, J.A., Chrzanowski, T. H. and Kitchen, W.M. (1981). Estimation of material fluxes in an estuarine cross section: a critial analysis of spatial measurement density and errors. *Limnology and Oceanography* 26(2): 325-335.
- Macnae, W. (1974). *Mangrove Forests and Fisheries*. FAO/UNDP Indian Ocean Program (Indian Ocean Fishery Commission)IOFC/DEV/74/34. Rome
- Martosobroto P. & Naamin, N, (1977). Relationship between tidal forests (mangroves) and commercial shrimp production in Indonesia. *Marine Research, Indonesia* 18:81-86.
- Nixon, S. W. (1980). Between coastal marshes and coastal waters A review of twenty years of speculation and research on the role of salt marshes in estuarine productivity and water chemistry. *Estuarine and Wetland Processes* (Eds. P. Hamilton & K. B. McDonald) pp. 437-425. Plenum Publishing Corporation, New York.
- Odum, E.P. (1968). A research challenge: evaluating the productivity of coastal and estuarine water. Proceeding of the Sea Grant Conference, University of Rhode Island, pp. 63-64.
- Gong, W. K., Ong, J. E., Wong, C. H. & Dhanarajan, G. (1984). Productivity of mangrove trees and its significance in a managed mangrove ecosystem in Malaysia. pp. 216-225 *in*: E. Soepadmo, A.N. Rao and D.J. Macintosh (eds), *Proceedings of the Asian Symposium on "Mangrove Environment: Research & Management"*.
- Ong, J.E. (1993). Mangroves a carbon source and sink. *Chemosphere* 27:1097-1107.
- Ong, J.E., Gong, W.K. & Wong, C.H. (2004). Allometry and partitioning of the mangrove, *Rhizophora apiculata*. *Forest Ecology and Management* 188: 395-408.
- Ong, J. E., Gong, W. K. & Clough, B. (1995). Structure and productivity of a 20 year-old stand of *Rhizophora apiculata* mangrove forest. *J. Biogeography* 22: 417-424.
- Simpson, J. H., Gong, W. K. & Ong. J. E. (1997). The determination of net fluxes from a mangrove estuary system. *Estuaries* 20: 103-109.
- Turner, R, E. (1977). Intertidal vegetation and commercial yields of Penaeid shrimp. Transections of the American Fisheries Society 106: 411-416.