# **31**

## **ENERGY GROWS ON TREES**

Report of the International Conference of Wood-based Bioenergy Hanover, Germany

## **NOVEMBER 2008**



**INTERNATIONAL TROPICAL TIMBER ORGANIZATION** 



## REPORT OF THE INTERNATIONAL CONFERENCE ON WOOD-BASED BIOENERGY Hannover, Germany 17–19 May 2007

ITTO Technical Series #31



INTERNATIONAL TROPICAL TIMBER ORGANIZATION

#### **Energy grows on trees**

Report of the International Conference on Wood-based Bioenergy

Hannover, Germany 17–19 May 2007

#### ITTO Technical Series #31

The International Tropical Timber Organization (ITTO) is an intergovernmental organization promoting the conservation and sustainable management, use and trade of tropical forest resources. Its 60 members represent about 80% of the world's tropical forests and 90% of the global tropical timber trade. ITTO develops internationally agreed policy documents to promote sustainable forest management and forest conservation and assists tropical member countries to adapt such policies to local circumstances and to implement them in the field through projects. In addition, ITTO collects, analyzes and disseminates data on the production and trade of tropical timber and funds projects and other actions aimed at developing industries at both community and industrial scales. All projects are funded by voluntary contributions, mostly from consumer member countries. Since it became operational in 1987, ITTO has funded more than 750 projects, pre-projects and activities valued at more than US\$300 million. The major donors are the governments of Japan, Switzerland and the USA. ITTO contact details are given on the back cover.

Cover photos Front: Tetra Yanuariadi (ITTO) Back: Eva Mueller

#### ©ITTO 2008

This work is copyright. Except for the ITTO logo, graphical and textual information in this publication may be reproduced in whole or in part provided that it is not sold or put to commercial use and its source is acknowledged. This report has been prepared based on notes made during the convening of the international conference on wood-based bioenergy and on other materials. Due care has been taken to ensure that it is an accurate record of the conference but ITTO is not liable for any errors that it might contain. Although this report was commissioned by ITTO, ITTO does not necessarily endorse or support the findings or recommendations presented herein.

ISBN 4-902045-44-3

### FOREWORD

The world is searching for sources of energy that are carbon neutral, safe and cost-efficient. Wood-based bioenergy offers all these qualities.

Trees grow quickly in the tropics, and wood-based bioenergy already plays a strong role there. But, in general, it does so with low efficiency. Much wood and much energy are wasted. The timber sector has often treated wood off-cuts and sawdust as annoying waste products. This attitude must change. Today's wood waste is tomorrow's clean energy.

The wood-based bioenergy sector will do more than find a role for wood waste. New technologies are increasing the efficiency with which trees can be converted into energy. Given the high growth rates and relatively cheap land, dedicated energy tree plantations have plenty of scope in the tropics. The spread of such plantations will have huge implications for the forestry and energy sectors, as well as for the allocation of land.

ITTO and its member countries are keenly interested in the role of bioenergy in the forestry sector. For this reason, the International Tropical Timber Council, ITTO's governing body, decided to convene, in cooperation with the Food and Agriculture Organization of the United Nations (FAO) and the German Federal Ministry of Economics and Technology, an international conference on wood-based bioenergy. The conference, which took place in May 2007, was attended by about 90 people from 33 countries. It reviewed the current status of wood-based bioenergy, explored the use of wood residues, wood waste and dedicated bioenergy tree plantations, and made nine clear recommendations. It focused particularly on the needs of developing countries in the tropics but drew on experiences elsewhere, particularly Europe. It highlighted the rapid development of technologies that is helping wood-based bioenergy become the fuel of choice in an increasing number of places.

On its own, wood-based bioenergy is not the solution to the coming energy crunch or the perils of climate change, but it is part of one. Many developing countries have the potential to develop an efficient and effective bioenergy sector that will help them meet their energy needs while protecting the environment. It is my hope that this conference will be the start of a great deal of activity within our Organization to promote bioenergy as a wood product in the tropics.

#### Emmanuel Ze Meka

Executive Director International Tropical Timber Organization

## **TABLE OF CONTENTS**

Foreword	3
Introduction	7
Welcome address	8
Summary of presentations	10
Conclusions	22
Recommendations	24
Conference programme	25
List of participants	28
Presentation slides	32

## INTRODUCTION

People have used wood for energy since they lit the first campfires. In modern times, oil, coal, gas and uranium may have come to dominate the world energy economy, but wood has remained popular, particularly in many rural communities. Now, as climate change looms and oil prices soar, it is enjoying a resurgence. With new technologies and good management, wood-based bioenergy could play a large and perhaps critical role in meeting the world's future energy needs.

#### The conference

In May 2007, the International Tropical Timber Organization joined forces with the Food and Agriculture Organization of the United Nations and the German Federal Ministry of Economics and Technology to convene an international conference on wood-based bioenergy. It was held in Hannover, Germany, as part of LIGNA 2007, the world's premier exhibition of wood industry technologies.

The International Conference on Wood-based Bioenergy was attended by about 90 people from 33 countries. It reviewed the current status of wood-based bioenergy, explored the use of wood residues, wood waste and dedicated bioenergy tree plantations, drew a wide range of conclusions and made several recommendations. It was particularly concerned with the role of wood-based bioenergy in developing countries and the tropics but drew on experiences elsewhere, particularly Europe. Holding the conference in conjunction with LIGNA 2007 allowed conference participants to see, first-hand, recent technological developments in wood processing and the use of wood-based biomass for energy generation. A study visit to a site near Hannover focused on the optimized use of wood-processing residues in the application of finger-jointing technology for the assembly of off-cuts combined with wood pellet-based heat generation for drying. A second site demonstrated the integrated local use of agricultural biomass (conversion to biogas) and forest-based wood residues as fuel for joint energy generation (electricity and heat) at the village/community level.

The conference produced five key messages, which are shown in the box below.

This report summarizes the presentations made at the conference and the discussions that ensued. It also includes Powerpoint slides presented by speakers and the conclusions drawn and recommendations made by conference participants. It constitutes the proceedings of the conference.

#### **Key messages**

- Wood-based bioenergy offers countries, including developing countries in the tropics, an opportunity to improve their energy security
- Wood industries can use wood residues for the co-generation of energy, thereby increasing the cost-effectiveness of their operations and improving energy efficiency
- The use of wood-based bioenergy, both in the wood industry and generally, can help reduce greenhouse gas emissions
- The wood-based bioenergy sector needs to be developed on the basis of sustainable forest management
- The international community should support the development of efficient and cost-effective wood-based bioenergy in tropical countries, including by facilitating the transfer of appropriate technology and investment

## **WELCOME ADDRESS**

#### Manoel Sobral Filho Executive Director ITTO

It is a great pleasure to address you today at the opening of this International Conference on Wood-based Bioenergy.

The International Tropical Timber Organization (ITTO) and its member countries are keenly interested in the role of bioenergy in the forestry sector. It is my hope that this conference will be the start of a great deal of activity within our Organization to promote bioenergy as a wood product in the tropics.

ITTO has organized this conference in partnership with the Food and Agriculture Organization of the United Nations (FAO) through my old (well, not so old) friend Wulf Killmann and his team in the Division of Forest Products and Industry. Thank you, Wulf, and I look forward to hearing your presentation in a short while.

I would also like to convey our gratitude to the German Federal Ministry of Economics and Technology for hosting the conference in this beautiful city of Hannover. I am particularly pleased that we have been able to convene during LIGNA 2007. LIGNA is, of course, an event of global fame and importance and it has always been an ambition of mine to attend it. That I can do so in conjunction with this important conference is a genuine pleasure for me.

I wish also to put on record ITTO's appreciation of the Governments of Japan, Switzerland, USA and others for raising, through ITTO's Bali Partnership Fund, the funds needed to make this conference possible. ITTO is an intergovernmental organization comprising 60 member states which promotes the conservation and sustainable management, use and trade of tropical forest resources. ITTO operates under a treaty called the International Tropical Timber Agreement, which was re-negotiated by countries only last year. ITTO's charter is to promote the sustainable development of the tropical timber sector, including that part of it used for bioenergy.

Bioenergy is already popular in the tropics. In Brazil, my home country, we have been running our cars for decades on ethanol extracted mainly from sugar cane. More basically, wood and charcoal are the dominant forms of domestic energy in many rural economies. But the role of forestry in the organized bioenergy sector has, for the large part, been minimal in the tropics. There has been much waste and many lost opportunities. That makes this conference, which will look at the issue at the global level as well as from the point of view of the tropics, of particular importance; we are breaking new ground here.

That is not to say nothing has happened in the past. Plenty has. Today we will hear about developments in several tropical countries, as well as here in Europe and elsewhere. For its part, ITTO has been promoting the efficient use of wood-processing residues in the tropics for many years. We recognize these residues as a potentially valuable resource for energy production which can make timber industries more economically viable. Through our project program, we have been helping industry to introduce new technologies to capture this potential.

The wood-based bioenergy sector will do more than find a role for wood waste. Specialized energy trees such as hybrid poplar, now under research in the USA and other countries, can be introduced to degraded or vacant lands to produce wood cellulosic ethanol, a very high-energy-yielding product compared to corn and sugar-based ethanol. Given high growth rates and relatively cheap land, dedicated energy tree plantations have a great deal of potential in the tropics.

The widespread uptake of bioenergy technologies in the tropics is hindered, however, by many factors. These include a lack of national policies, strategies and institutional arrangements for wood-based bioenergy production, a lack of technologies that can be commercialized easily in the tropics, and a lack of finance for small and medium-sized bioenergy initiatives.

It is therefore clear that the establishment of a viable and sustainable wood-based bioenergy sector in the tropics will need an improved policy environment, a greater availability of bioenergy generation technologies, and significant investment. I am pleased to note that one of the aims of this conference is to raise the awareness of policy-makers about the economic and technical potential of wood-based bioenergy. I look forward to hearing about experiences in developed countries, particularly in Europe, where the sector is developing rapidly.

ITTO members are also looking forward to learning about the outcomes of this conference. They hope that the Hannover conference will help them to understand the challenges facing the wood-based bioenergy sector and to take advantages of its opportunities.

I expect this conference to do just that. I hope that the presentations we receive, the discussions we have, the networking we do and the information that, ultimately, we disseminate will help stimulate the development of a sustainable wood-based bioenergy sector in the tropics.

Thank you.

## SUMMARY OF PRESENTATIONS

## The global wood energy sector: an overview

#### Wulf Killmann

Director, Forest Products and Industry Division FAO

#### Rome, Italy

Wood is the oldest fuel and remains an important source of energy in many countries. However, its use is often inefficient and unhealthy and can lead to the degradation of forests and woodlands. The increased interest in wood-based bioenergy has been stimulated by two main concerns: energy security and climate change. The price of fossil fuels, particularly oil, has climbed dramatically in recent years. A significant part of the remaining oil resource is in politically unstable regions and many countries are looking to reduce their reliance on it. Coupled with this is concern about climate change. The Intergovernmental Panel on Climate Change recently issued its strongest statement yet, expressing its strong belief that high emissions of greenhouse gases such as carbon dioxide  $(CO_2)$  are causing long-term changes in the global climate. The burning of fossil fuels such as oil and coal is responsible for a large part of these emissions.

Theoretically at least, the use of biomass to generate energy is carbon-neutral: the biomass stores carbon while it grows and releases it when burnt, so the net change in carbon gases in the atmosphere is unaffected. In many parts of the world, biomass is available in significant quantities and the technology to use this biomass to produce energy is increasing in efficiency and decreasing in price.

Combustible renewables and renewable wastes currently contribute about 10.6% of current total world primary energy supply. Countries with high total industrial biofuel consumption include the United States of America, Brazil and India, while China has the highest total residential biofuel consumption. Removals of wood for fuel have grown considerably in most regions of Africa since 1990. But they have declined in Southeast and East Asia and remained relatively constant in South Asia as these regions increasingly turn to fossil fuels for their energy needs. Wood consumption declined in the USA, South America, the Russian Federation and among Caribbean countries between 1990 and 2005 but increased somewhat in Europe, Central America and Canada. Among developed countries, Finland relies most on wood-based bioenergy – for more than 18% of its total energy supply – followed by Sweden, Austria and Lithuania.

The role of wood-based bioenergy is likely to increase, for a number of reasons. New technologies are emerging which make the conversion of wood to electricity and other usable forms increasingly efficient. Moreover, the area of plantations dedicated to fuel production, or which could be used for fuelwood, is increasing worldwide. Moreover, the policy environment is increasingly conducive to wood-based biofuels. But challenges remain, including how to ensure that wood-based biofuel resources are managed sustainably, the pricing of wood-based biofuels in the light of competition with other forest resource users, and the potential for increased destruction of natural forest because of competition for land.

Wood-based bioenergy is very important in developing countries; in many, wood is still the most widely used fuel. Many countries can and should make more use of their waste wood and improve the management of the resource. There is a chance to learn from past failures here.

#### Challenges for a sustainable tropical timber industry: the utilization of wood residues and waste

Hwan Ok Ma Project Manager ITTO Secretariat Yokohama, Japan

The overall proportion of the permanent forest estate in the tropics under sustainable management is low – less than 5% of the total, although it is increasing. Encouraging the sustainable development of the tropical timber industry is an extremely important part of efforts to achieve sustainable forest management. A healthy, value-adding industry will maximize the economic return received by countries for the use of their forests, and it will also use the resource with greater efficiency than at present.

The tropical timber industry generates wood waste at various points in the production chain. An ITTO study estimated that the timber industry in the Amazon generated 49.7 million m<sup>3</sup> of waste per year, including 28 million m<sup>3</sup> (57%) of logging residues and 20 million m<sup>3</sup> (40%) in sawmills. In Malaysia, there is considerable potential for increasing wood-use efficiency, particularly in the forests and in sawmills: in 2002 the industry there was recovering 20% of logging residues, 36% of sawmilling wastes, 60% of residues generated in rubberwood harvesting, and 85% of waste generated in plywood manufacture.

Increasing the recovery of waste and its use in the bioenergy sector is constrained by several factors, including limited economic returns, the remoteness of many forests and mills from bioenergy markets, a lack of incentives for wood waste utilization, a lack of know-how on efficient waste utilization, and inadequate enforcement of environmental regulations. Nevertheless, there are some positive signs. In Brazil, the use of wood residues in generating thermal energy and electricity is increasing in medium-sized and large mills, and there is greater use of wood waste by independent electricity producers for sale to the grid.

Corn-based ethanol requires more energy to produce than it provides when burnt. Ethanol made from sugar produces more energy than is needed to grow it, but cellulosic ethanol – ethanol made from cellulose – is even more energy-efficient.

The international community could take several steps to encourage wood-based bioenergy. These include assisting in the formulation and implementation of policies to support a sustainable wood-based bioenergy sector, supporting the transfer of appropriate technologies to developing countries, identifying carbon financing opportunities for the tropical timber industry by replacing fossil fuels with wood under the Clean Development Mechanism of the Kyoto Protocol, and supporting research, development and information-sharing.

#### Mobilization of wood resources for wood products and energy: challenges for sustainable forest management

#### **Ed Pepke and Sebastian Hetsch** FAO/UNECE Geneva, Switzerland

Policies towards bioenergy are evolving quickly in Europe, driven by increasing fossil fuel prices and concern about energy security. Instability in the Middle East, uncertainties regarding oil supplies from Russia and questions over the safety of nuclear energy are all part of the mix in Europe. Coupled to these is growing concern about climate change and the need to reduce carbon emissions. The European Union (EU) has adopted a target of 20% renewable energy sources by 2020, up from 6.5% in 2005. Some countries, particularly Nordic, Baltic and some Central European countries, are ahead of others in the development of renewables. Latvia leads the way, with 40% of its energy needs met by renewables in 2005, followed by Sweden (30%), Finland (23%) and Austria (21%). Of the renewables employed in the EU, two-thirds are biomass-based. In the USA, the federal government's energy policies are less advanced, but many individual states there have policies to increase the use of renewables.

The rise of the wood-based energy sector in Europe poses a challenge to the wood industries. Demand for wood by the conventional industries is rising and so are the prices of the raw material. Thus, there is likely to be a shortage of wood in Europe in the short term. Alternative sources could include trees outside forests – such as in hedgerows – and increased recovery of demolition wood and pallets.

In October 2006, an international seminar was convened in Rome on energy and the forest products industry. This built on the findings of a technical workshop that looked at new technologies and systems leading to greater energy efficiency and reduced  $CO_2$  emissions in the pulp and paper industry. The seminar concluded that integrated and balanced energy and forest policies are needed to mitigate climate change. The forest products industry can help combat climate change by optimizing raw material use, increasing efficiency, producing bioenergy, expanding into biofuel production, and improving sector competitiveness. But the forest products industry suffers an image problem – tainted by the fact that deforestation is still going on, although not in Europe.

A second workshop was held in January 2007 in Geneva to examine the question of whether Europe's forests can satisfy the increasing demand for raw material and energy under sustainable forest management. It concluded that there is potential to increase the wood supply and opportunities for increasing the mobilization of wood. The area of forest has increased in Europe by 7% since 1990, while it remained constant in North America and declined slightly in Russia. In all three regions, the volume of wood is increasing because harvesting is less than growth. Thus, wood production could be increased. This represents a big opportunity for the wood industry in these regions. The conference recommended coherency between policies for the wood-processing and wood-based bioenergy sectors, the integration of the supply chain in biomass strategies, the empowerment of forest owners to form 'clusters', the improvement of harvesting and processing infrastructure and logistics, the development of a qualified workforce, and the provision of comprehensive and reliable data.

#### Policies to enhance the utilization of forest biomass and wood residues for energy generation in the EU

*Jeremy Wall* European Commission Brussels, Belgium

The 25 countries of the EU have 165 million hectares of forests. They grow 574 million m<sup>3</sup> wood each year, but industry uses only 55% (315 million m<sup>3</sup>) of this. Thus, standing volume is increasing by 290 million m<sup>3</sup> per year, while the area of forest is also increasing by 400,000 hectares per year or more. The inclusion of Bulgaria and Romania in the EU adds another 10 million hectares or more of forest. EU forests could be used to a greater degree – perhaps by up to 200 million m<sup>3</sup> per year – without negative ecological impacts.

EU forest-based industries provide 2.5 million jobs and €340 billion of turnover, which is 8% of EU manufactured value added. It is a significant sector and it is important that it maintains its competitiveness. It can also play an important role in mitigating climate change and increasing the EU's energy security.

A complex framework for renewable energy sources is already in place. Wood was providing more than 50 million tonnes of oil equivalent (MTOE) energy in 2004. The EU's Biomass Action Plan and Biofuels Strategy envisage a dramatic increase in the use of biomass for energy to 2010, from 380 million m<sup>3</sup> in 2003 to 820 million m<sup>3</sup>, an increase of 440 million m<sup>3</sup>. If all this additional biomass was to be wood, the target would be impossible to achieve.

The new demand for wood poses both opportunities and challenges. The data presented for Europe as a whole masks huge regional variations, which present logistical and other challenges. Forest owners will have more markets for their wood, including residues. This could mean more revenue for forest management. Sawmills will benefit from increased demand for their by-products, such as wood chips and sawdust, especially for pellets. Also, wood is an energy-efficient building material in manufacturing and use, which could give it a competitive advantage over other materials. But there are risks: policy changes require (better and more) wood mobilization, but existing market, institutional and fiscal frameworks may inhibit it. Unfocused demand for wood, unmatched by supply, can create bottlenecks and high prices to the detriment of both the energy and forest-based industries.

There are also some strategic considerations. How much more wood could/should be used and how can it best be managed? Which points in the forest/wood flow system should be addressed? Logistics and harvesting costs are crucial. How can such costs be overcome without unduly distorting markets?

What has happened recently in the wood biomass market? Roundwood prices have risen sharply, and supply remains tight in many regions, especially Central Europe. Supply difficulties and high costs have reduced the competitiveness of wood-processing industries, especially panels and pulp.

The new EU policies are facing up to new and renewed challenges: high and volatile prices for oil and gas will stay; global energy demand will increase by 60% over the next 30 years; EU energy dependency could rise from 50% to 70%; and climate change is likely to be more rapid that previously thought. A new energy package was affirmed recently by member states. It has three goals: increased security for energy supply, ensuring the competitiveness of European economies and the availability of affordable energy, and promoting environmental sustainability and combating climate change. The EU's Energy Action Plan includes a binding target of meeting 20% of energy needs with renewable energy sources by 2020, of which half (10% of total energy needs) will be biofuels. For wood, this might mean a biofuel demand by 2020 of 140–190 million m<sup>3</sup> per year.

## Technologies and economics of energy generation from logging residues and wood processing wastes

#### Arno Frühwald

University of Hamburg and Federal Research Center for Forest Products Hamburg, Germany

There are big differences in renewable energies between countries in the EU. For example, Austria uses renewables for 64% of electricity (mostly biomass and hydro), while the UK uses only 4%. In 2020, wind will be most important source of electricity generation in the EU, generating 35% of demand compared to 9% by biomass and 6% by solar. The total renewable share of the energy budget could increase from 5% to 50%.

The annual wood harvest has increased in some countries since 2000. In Germany, forest covers 30% (11 million hectares) of the land area, with an annual growth increment of 80 million m<sup>3</sup>. The current harvest is 70 million m<sup>3</sup>, of which 20 million m<sup>3</sup> is already burned for energy. There is a potential to produce more logs (10 million m<sup>3</sup> per year) and 10–15 million m<sup>3</sup> of forest residues. The main barrier to such an increase is getting the wood out of the forest; much of the potential increase in is privately owned forests, but owners are often not interested in selling their wood.

Within the wood industry, fiberboard mills produce 90% of their heat demand and 40% of their electricity needs using wood residues. Under the Renewable Energy Act, electricity generated from renewable sources (wind, solar and biomass) receives a premium market price (-€0.10 per kilowatt hour – kWh) which is granted for 20 years: this has changed the market very much. For example, a mill generating 240,000 m<sup>3</sup> per year of waste wood can burn this in a cogeneration facility for steam and electricity, sell the electricity for the fixed price (9 cents per kWh) and, at the same time, buy electricity from the grid for 4–6 cents.

Heat generation with wood pellets made from sawdust and other wood waste is also booming – it is environmentally friendly, easy to maintain and requires only a small investment. A silo for pellets containing 5–8 tonnes is sufficient to heat one family home for one year; the price is competitive with oil and gas systems.

Wood-fuel prices are generally competitive and technologies for wood-energy generation exist in all capacities, from 3 kW up to 200 megawatts (MW). Small (20 kW) and mid-size installations are economically competitive with other (fossil) fuels.

#### **Discussion** 1

*Comment 1* (from Togo): The use of biomass for energy in Togo has a great future – wood is readily available and not expensive. The technology needed to cut wood is not expensive –so our population has access to wood as a resource. All the issues surrounding the use of wood are linked to poverty: as long as we have poverty we will see wood used as fuel. But it is not always used efficiently: sometimes you see it used as fertilizer and to increase agricultural production or repair roads. That wood could be used a lot better and tomorrow we will see some technologies that will really help my country.

*Comment 2* (from Indonesia): It is hard to believe that cellulosic ethanol is more efficient than sugar ethanol. Wood cells contain complex materials and have to be degraded to simple sugars – so the route to production is longer. I can't believe that it would be efficient to grow wood for bioenergy – it would be better to only use wood wastes for this purpose.

*Comment 3* (from Nigeria): In sub-Saharan Africa there is no information to plan to develop a bioenergy sector. How can we develop the database that we need to plan? We need a concerted way to assess the resources that are available.

*Comment 3* (from Germany): Killmann and Pepke compared EU countries with respect to the use of biomass. Sweden was in first or second place, Austria third, and Germany at the bottom. These three countries have similar available biomass; what makes the difference is support by government. In Austria, the government supports up to 70% of the costs of pelletburner installation, while support in Germany has gone down in recent years. More wood could be made available by traditional owners, but did you consider that a lot of this wood is in regions, such as the Alps, where it is not efficient to use the wood? Does it also include national parks? When the wood inventory was done a couple of years ago, those two points were not considered. We think that only 70% of wood is actually available.

**Frühwald**: On this last question, yes, we know the yield increment from two forest inventories. Then we made a prediction of the volume available, excluding national parks, of 80–85 million m<sup>3</sup>. Small forest owners are often not interested in cutting the wood. The share of wood on private forest lands in difficult regions is not that high (20–30%).

Yes, the high rate of installation of small heating systems in Austria was due to government support. In Finland it is very different. They use a lot of wood, but the majority of wood bioenergy is black liquor from the pulp industry. Is using wood for energy wasteful? Our philosophy is to use the wood first as a material for as long and as often (i.e. through recycling) as possible. If you cut logs in the forest, 80% will end up in a house – but if you use the other 20% for energy you can use the energy to build the house.

**Ma:** In Togo, much of the wood-based energy is in the form of charcoal and the next stage is to move to pellets. Fertilizer is one way of promoting waste utilization; more attention will be given to organic fertilizers in the future. The technology on the use of wood-based cellulosic bioenergy is changing.

Wall: The point that some of the forest resources considered to be available are in more remote regions underlines one of my points that there are great regional variations. The fact that they don't have ready markets may mean that it makes sense to use them for serious energy production. In Austria, there have been huge investments in biomass, but it is a question of what is suitable for particular regions. Some new members of the EU, and some states in West Africa, may have resource for which there are no real markets at the moment. Eastern Europe faces similar problems to other developing countries lots of wood residues that are not being used. It all starts with government support - you have to have the policy framework to encourage the adoption of new technologies.

Sobral: My colleague from Indonesia refers to the hydrolysis process for converting cellulose to ethanol that might not be all that efficient. However, new technologies are making conversion more efficient, both by hydrolysis but also by gasification, and some of these technologies are likely to be available commercially soon. As for growing wood for energy -I see no problem with that. Wood can be grown as a crop - we will hear today from Dr Carvalho that in Minas Gerais several million hectares of forest are being grown and used in steel production - it is much better environmentally to use charcoal than coal. If you look at the issue from all angles there is no doubt about the social, environmental and economic advantages of growing wood as an energy crop. Some developing countries have been very slow to deregulate their electricity sectors and allow biomass industries to sell electricity to the grid – it is happening at a slow pace in developing countries and that has to change.

*Comment 5* (from Ghana): Ghana faces a serious energy crisis. We use hydro power and it's drying up as a result of drought. Talking about cogeneration: is it possible to use tropical wood to generate energy through cogeneration? We know the heterogeneity of our forests – can we use all kinds of wood or do we need to separate them, and how economic would it be?

*Comment 6* (from Brazil *to Wall*): Is any fee paid to the industry that converts energy to biomass? *To Frühwald*: In what form could wood residues be exported to Europe from our countries? Pellets? Charcoal briquettes? What is the economic distance of that? *To all*: What is Europe doing to work with tropical countries because you are very far ahead of us technologically?

**Frühwald**: Is there a possibility for exporting wood fuels to the EU? At the moment, the heating value per cubic meter transported is very low. Ideally, the wood will be densified as pellets or briquettes, which can almost triple heat value per unit volume. At the moment, this is the only way I see. There are exports from British Columbia (Canada) of pellets to Europe over quite large distances; this has grown tremendously in the last two years. I can't give a figure for economic distance. But I can see opportunities for container transport of pellets from Brazil. On the question from Ghana, hydropower is the cheapest in the long run; investment costs are relatively high but the infrastructure can be used for decades. Comparing wood energy with other fuels depends on the size of installation and fuel costs. Electricity costs at the moment are in the order of 5–8 cents per kWh for installations 2–20 MW. Nucleargenerated electricity costs 5 cents per kWh, but this doesn't factor in the decommissioning of the plant at the end of the life. It depends also on the subsidies and incentives.

**Sobral**: On the question from Ghana: are all tropical woods usable for energy? Yes, but they have differing energy values because of wood and moisture content. All can be used but with varying levels of efficiency.

#### Increasing the efficiency in the tropical timber conversion and utilization of residues from sustainable sources in Brazil

#### Joesio Siqueira

Coordinator, ITTO project PD 61/99 Rev 4 (I) Federal University of Paraná Foundation for the Development of Science, Technology and Culture Brazil

The overall objective of my project was to contribute to development of sustainable forest management in the Amazon and the specific objective as to demonstrate that the forest product industry and non-traditional consumers can contribute to forest management. It looked at forestry operations in four places in the Amazon and their potential for energy generation: Alto Solimões and Itacoatiara in Amazonas state, at Rio Branco in Acre state, and Rio Jari in the eastern Amazon.

The problem in the Amazon is increasing forest conversion to other land uses; sustainable forest management struggles to compete economically. One reason for this is an absence of markets for forest harvest residues – 600 million tonnes per year. If Brazilians want to use that potential for generating energy we could turn this into 36,000 MW of electricity, the equivalent of three large hydropower stations. We have a lot of residues that are cut from the tree and left in the forest. Large sections of the log could be used by the industry for energy production, but there are also other species that don't have much market value but produce a lot of residues. There is a large availability of biomass.

In Rio Branco, Acre's capital, the cost of investment in a 2 MW biomass-based electricity plant would be recouped in 8.6 years if the electricity was sold into the grid. A 10 MW plant would pay off in 15 years.

Existing subsidies for oil-based energy generation to the tune of R\$3 billion/year in Rio Branco limit the ability of biomass-based energy to compete. Another issue is the supply of raw material, which is highly variable depending on the season and requires authorization from IBAMA [Brazil's Institute of Environment and Renewable Resources] and local agencies. The creation of national and state forests will ease up the availability of biomass. Improvements in the transport infrastructure are essential for increasing competitiveness.

#### **Discussion 2**

*Comment 1* (from Switzerland): Do your costings take carbon credits into account? **Sequeira**: No. Carbon credits are still hypothetical in the Amazon. *Follow-up question*: Wouldn't carbon credits be an option to overcoming financial hurdles, rather than public subsidies? **Sequeira**: So far nothing concrete has been agreed on carbon credits – more time is needed.

*Comment 2*: You mentioned that half of the wood you use is derived from waste wood and the other half from industrial waste wood. As far as forestry residues are concerned, you said it may be uneconomical to use it in conversion because of the cost of transportation. That makes me wonder. You know that Brazil is behind other Latin American countries in the use of lesser known species. In Bolivia, Ecuador and Colombia, such species are being exported to China and elsewhere but Brazil lags behind. Would you consider using lesser known species as a commercial wood and to sell them accordingly? Acre's governor is present here and the main objective of his government is to increase the value of wood products. Unfortunately, that is an exception in Brazil. The Governor's policy makes a lot of sense; his policies are sensible and the objective of his government is to protect the forests and to put them to use. In Brazil, 50% of wood extracted from the forest is lost. If we can't replicate Acre's policies in other states then we will continue to lose the opportunities presented by these resources. We're talking about millions of hectares a year. Research institutes and IBAMA aim to increase the number of exportable species for better economic results. Ten years ago, 16 tree species were sold and used; today this has gone up to about 40 tradable species. Yes, there is increasing knowledge of those species, better technologies. We have several large companies active in this area in Brazil.

**Sobral**: There have been further developments in the locations where Dr Siqueira's studies were carried out. There are now energy companies generating electricity from biomass. In the Jari project, a company there is generating steam and electricity. And the other is in Itacoatiara, where they are selling electricity to the grid. There have been no developments in Rio Branco because of the state subsidies for oil. It's a paradox: Europeans have incentives and subsidies for biomass production but in the Amazon the government is subsidizing the use of diesel, making biomass uncompetitive. Regarding lesser known species, 40 species are in use now but in the early 80s we did a survey and found that 300 species were being used locally and nationally. Nevertheless, Brazil is still a leader of timber exports from natural forest -US\$500-600 million dollars per year, which is much more than in neighboring countries but still nothing compared to the country's plantation-based industry.

#### Wood waste to energy: from waste to wealth with a special reference to Malaysia

#### *Hoi Why Kong* Forest Research Institute Malaysia Kuala Lumpur, Malaysia

In Malaysia, forestry generates about 9.83 million m<sup>3</sup> of wood residues, comprising 5.1 million m<sup>3</sup> of logging residues, 2.2 million m<sup>3</sup> of primary manufacturing residues, 0.91 million m<sup>3</sup> of plywood residues and 0.9 million m<sup>3</sup> of secondary residues such as sawdust. The cost of wood is low compared to diesel, coal or charcoal.

The objectives of the national energy policy include providing adequate and secure energy supplies, promoting and encouraging efficient utilization, and ensuring minimum environmental impacts. Under the new fuel policy, conventional sources of energy will be supplemented by new sources such as renewable energy. In this regard, the fuel diversification policy, which currently covers oil, gas, hydro and coal, will be extended to include renewable energy as the fifth fuel, particularly biomass, biogas, municipal waste, solar and mini hydro. Of these, biomass resources, such as oil palm, wood wastes and rice husks, will be used on a wider basis, mainly for electricity generation. Other potential sources of energy include palm diesel and hydrogen fuel. Several initiatives and incentives were launched in the 2002 national budget to encourage such renewables, including tax exemptions, tax allowances and exemptions from import duty and sales tax on imported machinery and equipment. This is creating a new window of opportunity for small-scale renewable energy producers. The number of renewable energy power plants is expected to increase – although problems with logistics, an insecure and uncertain supply, competition for the resource, and a lack of information and awareness about biomass energy need to be overcome.

#### Carbon credits from CDM fuel-switch projects replacing coal in power generation with biomass from the forest sector – a case study from Anhui, China

#### **Gerald Kapp** GFA Consulting Group GmbH and GFA ENVEST GmbH Hamburg

Using fossil fuels adds  $CO_2$  to the atmosphere. The use of renewable wood energy does not:  $CO_2$  is taken from the atmosphere by trees and then released when burned. Replacing fossil fuels with renewable energy reduces greenhouse gas emissions and thus might be eligible for carbon credits, which can then be sold.

Anhui Province is in western China along the Yangtze River. The project described here involves replacing a 75 MW, coal-fired boiler with a wood-based boiler. The boiler is used for 4,400 full-workload hours – 110 gigawatts per year. About 99,100 tons of woodchips are needed to replace 62,300 tons of coal; emissions of some 114,200 tonnes of  $CO_2$  per year would be avoided.

China has a major reforestation program of 4 million hectares per year. The Forestry Administration is looking for ways to use pre-commercial thinnings – more than 1 million tonnes per year.

An investment of €11 million is required to build the biomass boiler. Woodchips are more expensive delivered than coal and have less energy per ton. The supplemental costs of fuel =  $\notin 1.8$  million. In china, a new decree establishes a subsidy for biomass power of about  $\notin 0.025$  per kWh.

We calculated the internal rate of return for an 11-year period with and without carbon credits. Without carbon credits, the internal rate of return was negative (-3%). However, at the current price of carbon credits of  $\notin$ 7/ton of CO<sub>2</sub>, the internal rate of return becomes positive (+9%).

A second case was also investigated. The Wuhu Textile factory, which uses coal to generate heat and electricity. Replacing two coal boilers (25 MW, of which 3 MW is electricity) with sawdust-fired biomass boilers would result in avoided emissions of 55,000 tons per year. The cost of the new fuel is much cheaper than coal: even without carbon credits, the internal rate of return would be 23%. With credits, the internal rate of return increases to 30%.

This might be a problem: the additionality of such a project might come into question. It could argued that the fuel switch is so profitable it would happen without carbon credits.

#### **Discussion** 3

*Comment 1*: The term 'waste' is redundant. Wood residue is no longer waste but a highly priced commodity. In the past, the industry had to pay to get rid of it. Now, there is such competition for it that some countries are importing it. But the term waste creates a problem – if materials are classified as waste, they may be regarded as an environmental hazard, which can cause problems for importers. I would caution against using the term 'waste'.

*Comment 2*: Dr Sequeira's analysis is very good but the sensitivity analysis only talked about actual prices. You could also look at the effect of possible subsidies and the effect of raising the price of other fuels.

*Comment 3*: is the scheme described by Dr Kapp working in China or is it planned? Is it a difficult process and does it need specialized people?

**Kapp**: What I described was a pre-feasibility study. We hope it can be developed into a full Clean Development Mechanism project. Yes, it is complicated because the stipulations under the United Nations Framework Convention on Climate Change are tricky - projects have to observe certain parameters and meet some technical and logistical challenges.

**Hoi**: regarding the definition of waste/residue – yes, it is very important to define this carefully. Residue is a better term. FAO has a bibliography on wood, which could be used as a starting point.

## The potential of using wood residues for energy generation in Ghana

#### **Daniel Sekyere** Forest Research Institute of Ghana Kumasi, Ghana

In Ghana's forest industry, residue comprises nearly half the total wood volume. The industry does not make efficient use of this residue. Options to improve efficiency include briquette production, cogeneration, and better fuelwood management.

If Ghanaians continue to increase their consumption of firewood, total annual consumption is likely to exceed 25 million tons by 2020. Ninety percent of the wood fuel supply in Ghana is obtained directly from the natural forest, and wood fuel accounts for about 71% of total energy demand. Wood fuel is consumed in three main forms: firewood, charcoal (termed fuelwood) and briquettes.

Much of Ghana's electricity is from hydro schemes, but there has been a curtailment of output and rationing due to drought situations that have affected water levels. Electricity tariffs have gone up considerably. Cogeneration at wood production facilities could be used to produce steam for steaming peeler blocks for plywood manufacture, the drying of lumber and electrical power - which would reduce the mills' dependency on the national grid. Cogeneration is more attractive than conventional power and heat generating options due to: its relatively lower capital investment; reduced fuel consumption; and reduced environmental pollution. Currently, Ghana's total energy generating capacity is about 65% of the national peak demand, which is growing at a rate of 15% per annum.

Bakers and brick and tile factories in Ghana like wood briquettes; using briquettes for household energy could substantially reduce the volume of firewood harvested from the forest. However, the widespread introduction of briquettes has been hampered by suspicion, a lack of confidence, and unfair comparisons with fuelwood (charcoal and firewood) in price and charcoal in quality.

Most charcoal producers use the earth kiln method. Wood residues are converted to charcoal in the vicinity of mills (rural areas). Charcoal is easy to transport; it is used mostly for domestic purposes in urban and wood-deficient areas.

There are a number of considerations in the development of wood fuel policy in Ghana. These include: support for the forestry sector to ensure the sustainable management of the country's natural forests and woodlands; ensure the design and implementation of a regulatory framework for commercial transportation and marketing of wood fuel; regulate charcoal exports to ensure that only charcoal from wood waste and planted forests are exported; establish the needed institutional framework to ensure and coordinate wood fuel-related activities as an integral part of national energy development; promote improved technologies and higher levels of efficiency in the production of charcoal and use of wood fuels; and support the development, promotion and introduction of alternative fuels for the substitution of wood fuels.

#### Wood energy from afforestation and reforestation: a case study from the pig iron and steel industry in the State of Minas Gerais, Brazil

#### Jose Carlos Carvalho

State Secretary for Environment and Sustainable Development Belo Horisonte, Brazil

Minas Gerais, a state in Brazil, is about 589,000 sq km, which is slightly larger than Germany. We have natural grasslands and meadows and large prairies or savannahs. The state also has a lot of forests, which have specificities and peculiarities. Forty-five percent of energy comes from renewable sources – hydro, firewood and derivatives – which is higher than crude oil and natural gas.

We have the second-largest cellulose industry in Brazil. In 2004, 600,000 tons of oil equivalent were derived from sugarcane bagasse and residue wood. There are about 1.3 million hectares of *Eucalyptus* plantations, which play a very important role in the state; they are expanding by 130,000 hectares per year and are grown specifically for use in the steel and pig iron industry. Some 730,000 jobs are directly or indirectly related to the utilization of wood in Minas Gerais.

#### Efficient co-generation of energy products in pulp industry

#### Leif Gustavsson Mid Sweden University Östersund, Sweden

Pulp and paper mills account for about one-third of roundwood consumption in Europe and about 50% in Sweden. Replacing fossil fuels with renewables is particularly difficult in the transport sector. The aim of our recent study was to compare the potential production of electricity and motor fuels in pulp mills using conventional recovery boilers, a black liquor gasification combined cycle, and black liquor gasification for motor fuels (BLGMF).

We studied  $CO_2$  emissions, oil use, biomass use, total primary energy use and monetary costs over a lifetime of 25 years for energy plant and pulp mill investments at a discount rate of 6%. We found that BLGMF implementation for all bleached sulphate pulp in Sweden could replace about 65 petajoules of diesel annually, or about 47% of current Swedish use of diesel.

#### Co-generation of energy from wood: a case study from a medium-sized wood-based bioenergy plant in Piesteritz, Germany

**Andreas Jahn** Endico-Stadtwerke Leipzig, Germany

We have two plants in the region that are 100% wood fuel-based. Someone has to finance innovative technology, someone has to take the financial risk, and someone has to run the power station. Stadt Leipzig is a public utility, owned 100% by the Government of the City of Leipzig (500,000 people). In 1999 the company's board of directors decided to go into renewable energy. It invested  $\in$ 50 million in the Bischofferode bioenergy plant, the first one off the blocks. The station is 100 km from Hannover in a rural area. About 4.5 months supply of wood is weighed and stored at the plant.

There were many technical difficulties at the beginning. One maintenance period is required each year, when the entire power plant stops. The maximum size of woodchips is 70 mm. The fuel consists entirely of uncontaminated (virgin) wood from state-owned forest, which is supplied under a 10-year contract. The power plant produces 25 MW of electricity at a gross electrical efficiency of 37%, which is quite high for a power station. It has proved economically viable, producing electricity for 8 cents per kWh. A new wood-based cogeneration power station is under construction at Piesteritz, 200 km from Hannover, and is expected to come on-stream in 2009. The main variable is transportation of wood to the power station – importing or transporting wood from areas further than 70 km from the plant is not viable.

#### **Discussion** 4

*Comment 1* (from Togo *to Carvalho*): Congratulations on the work being done in your state. I have five years of experience in my country and I know it's not easy to plant even 1 hectare of new crops. I would like to ask: how do you get hold of the land for reforestation? Do you buy it? I didn't see any indication of how biomass will be used in households. I got the impression it is used only in industry. Can you confirm it? *To Sekyere:* You said that the utilization of briquettes is something households distrust. Why is this? If we want to disseminate briquette technology in Togo we want to address this.

*Comment 2* (from Indonesia): This is a very important conference to my country. Under a presidential decree in 2006, Indonesians should use bioenergy to generate at least 5% of total energy supply by 2025. We generate about 7.8 million m<sup>3</sup> of industrial wood waste per year and logging waste of about 29.7 million m<sup>3</sup> per year. So far our problems arise in the cost of harvesting and transportation and a lack of knowledge and technology for energy generation and also harvesting wood waste in terms of illegal logging. This conference will show my country the way to obtain returns for wood waste and to achieve the President's target. We hope for a similar seminar in Indonesia financed by my government, co-financed by ITTO and FAO.

**Killmann:** ITTO and FAO look forward to working with Indonesia towards such a workshop.

*Comment 3* (from Cameroon): This conference is something we follow with great interest. It is an important topic for us in Cameroon. It is important

that the population understands that wood residues are very important and can be used for energy. When we think of local capacities we also need to think of the technologies that are required and technology transfer and logistical issues, and we need to promote cooperation at the local and national levels. Research and development need to be supported at the local level, including into social and economic factors.

*Comment 4* (from Indonesia *to Jalm*): Wood plantations need at least 5–7 years to grow enough to start supplying a power plant and a large area is required. If this plantation also has to fulfill other purposes, such as ecosystem services and to meet other wood-based needs, is it financially competitive or not? If you compare it with a gasification process, which one is more financially competitive?

**Carvalho**: My colleague from Togo raises an important question. In Brazil and in Minas Gerais there is a tendency towards private landownership – most land is in private ownership and the state only owns about 200,000 hectares. There are more than 400,000 private owners in Minas Gerais. We cooperate closely with them when it comes to reforestation –farmers are becoming increasingly involved in these projects. Small and medium-sized farms make important efforts towards reforestation. We talk at the same time of wood consumption. Part of the forest biomass goes to private households – there is a long tradition in Minas Gerais of using firewood in households.

**Sekyere**: Whenever a new product is introduced, people view it with suspicion. So we have to teach people that the product, the briquette, is better than charcoal. They also thought that the government would impose taxes on it.

Jahn: Our power station is designed to be fed from a radius of 50 km. A second power station within that radius would be inefficient. There is unlikely to be competition because there simply is not enough wood for two power stations. Plantations have not been established specifically for the power station – it is only using wood that is in production anyhow and only residues.

**Gustavssen**: In Sweden, we have a city that is heated by a 130 MW thermal capacity cogeneration plant. It is situated in the north of the country and the forest there grows slowly. We obtain logging residues from up to 150 km using new technologies – you can reduce the cost of shipping using new technologies to compress the wood into composite logs, etc. These technologies could be further developed to reduce cost and the energy used in transport. Transportation problems are sometimes over-estimated. We have been importing pellets from Canada for more than a decade and from our own forests to Stockholm from over 800 km away. Normally you don't want to refine the fuel too much because it costs energy and money. As for gasification: who will take the risk to build the first plant? There are lots of plans in Sweden to build gas technology plants.

*Comment 5* (from Gabon): I represent the Ministry of Forestry in Gabon. This conference is very important because it puts the issue at the forefront of the agenda. My country and Central Africa generally isn't yet concerned so much about using wood residues for energy generation. However, we have plenty of residue from different processes. We as a ministry are very concerned about how best to use this residue because we want to become more efficient. The presentation we heard this afternoon from Dr Carvalho was of significant interest to us because this is a step we can take, too. We will watch how the project develops.

*Comment 6* (from Mexico): I am from the Ministry of Energy. I would like information on the water needs that might result from these new technologies, particularly if talking about maize as a bioenergy crop. We need fields for these crops, but what about the water that those crops will need?

*Comment 7* (from Brazil, *to Carvalho*): Are you using any specific technology in the steel industry in Minas Gerais? *To Sekyere*: Is the briquetting technology suitable for small communities? I am wondering if it is applicable to Brazil.

*Comment 8* (from Mexico): There is a cogeneration plant in Monterrey using gas from landfill sites. There is also a particleboard plant using organic/ wood waste from the city. I don't see why we should limit wood use to wood from forests. Why not go for some hybrid technologies?

*Comment 9*: Sustainable forestry: that's a term I've only heard once this afternoon. I have a report here called *Making SFM Work*, which says that ITTO plays an important role in promoting SFM, which is also important for bioenergy as well. *Comment 10* (from Ecuador): How sustainable is it for a forest or plantation to use residues from felling in energy production? We are doing something fairly similar. We are using wood residues from logging in industry to generate power and steam; now we are told that we can run into problems because we are removing this material from the natural system.

*Comment 11* (from Peru): I represent the Peruvian timber industry. In my country we have no experience concerning electricity generation from biomass. We use oil, but this is something we want to change. What possibilities might be provided by ITTO and the German Government to assist in this process? We have a strong desire to be successful in the future, we want to be competitive with our products in the future. You can't enter into competition if you're not producing economically. My company employs 440 people but we are establishing no further plants at present because the costs are prohibitive and prices are so unstable. I'm interested to get more ideas on how we can make the change away from fossil fuels towards biofuels.

**Carvalho**: In Minas Gerais we recognize that we need to deal with three issues. 1) Environmental security: increased use of renewable energies means increased pressures on the land. If we're not careful we can degrade the soils. 2) Food security: we can't have energy security at the expense of food production. We can't have one at the cost of the other, so we need models for integration to ensure that these are balanced. 3) Technological process of carbonization – this is pretty advanced in Brazil but more research is needed in Minas Gerais. We do have companies engaged in recuperating gases that are generated during that process and some initiatives have been undertaken to use those gases, with mixed results.

**Gustavvsen**: On black liquor technology, it might be easiest to go to the company that has the patent for the technology; the technical director will be able to describe the technology in detail. There are large demonstration projects – up to €30 million – in the pulp and paper industry. In Sweden we are building three pellet plants; the idea is to export to Europe. The Swedish Government has set up an oil commission, with a vision of quickly removing oil dependency. This was probably over-enthusiastic, but certainly biomass will expand, perhaps double. On recovered wood: it is good to use recovered wood, but sometimes there are environmental and health problems – residual gases need to be well cleaned. How much residue can be removed from a clearcut without affecting productivity? Research for Nordic conditions shows that you can take out about 70% and you should also redistribute ash and nutrients. It depends on environmental load: some parts of Sweden have high inputs of nitrogen from the air. Fertilization is also needed in some forests.

Jahn: The Bischofferode bioenergy plant uses virgin wood exclusively. If we were to use contaminated wood, the size of the plant would have to be about one-third larger and would cost about 30% more in initial investment; there would also be additional operational costs. So the decision was made to use exclusively virgin wood. There is one plant in southern Germany that uses almost exclusively contaminated wood.

On support to Peru, it's not only price, although this is important. But there must also be a long-term contract and physically available wood. You have to be in the region and you have to run the station for 20 years so that requires very secure supply, including long-term agreements on price. The cost of construction of a power plant the size of Bischofferode is about €50 million. But it is the price for wood that in the long run is the determining factor for this kind of power station.

#### Modern technology for processing wood residues to produce pellets and other forms of combustible products for energy generation

**Dennis Werner** Amandus Kahl Reinbek, Germany

Pelleting is a way of turning waste wood into a usable energy product. The Kahl Group is a medium-sized company that has been producing pelletizing machinery for 70 years, originally for animal feed but increasingly for fuel. We have installed more than 250 plants worldwide just for biomass applications; most of these produce pellets and ship them to power plants here in Europe.

Wood pellets are cylindrical compacted bodies with a diameter of 6–8 mm, a length of 8–30 mm, a bulk density of 650, water content less than 10% and ash content less than 0.5%. They are made from wood-industry byproducts such as woodchips, woodshavings and sawdust and are 100% wood. Why pellets? Pellets form a standardized fuel. They are highly marketable and have a thermal value 18MJ/kg, meaning that two kilograms of pellets will produce the same energy as one liter of oil. Pellets save a huge amount of space during transport and storage, taking up 4–5 times less space than sawdust.

## Equipment for power generation from forest biomass, residues from wood industry and other bio-gen waste

**D. Simon** Standardkessel GmbH Guisburg, Germany

Our company makes equipment for power generation from forest biomass, residues from wood-industry and other bio wastes and has just started to sell equipment outside Germany. The company is a mid-sized company with just over 200 employees and an annual turnover of €146 million. We build boilers and power plants for generating electricity, process heat, hot water or steam from biomass, waste materials, heat recovery and primary fuels (coal, gas, oil).

21

## CONCLUSIONS

From the papers presented and the discussion they generated, the following conclusions emerged:

- a well-planned wood-based bioenergy sector can generate alternative or even additional revenue with which to finance sustainable forest management, improve resource-use efficiency, reduce energy costs in industry, improve energy efficiency, offset greenhouse gas emissions from the burning of fossil fuels, and provide local employment;
- the raw material supply for the wood-based bioenergy sector can be augmented by:
  - the use of residues that are currently uncollected from forest-based operations and the wood-processing industry and by the use of post-consumer waste
  - expansion of the harvested forest area in keeping with the principles of SFM
  - in the tropics, the increased use of lesser used and lesser known species
  - the greater use of woody biomass from outside the forest
  - the development of short-rotation wood-biomass crops including on marginal agricultural sites
  - the increased productivity of the resource using silvicultural and genetic innovations;
- the volume and composition of the sustainable wood resource available globally for bioenergy is not well known, in particular because a large part is harvested and used through the informal sector. There is an urgent need for reliable information on the potential for future wood mobilization for bioenergy, globally and on a country-by-country and regional basis;

- the availability of wood resources for bioenergy depends on many factors, including:
  - the awareness of resource owners and their willingness to harvest and sell their wood
  - the price that resource owners receive for their wood
  - the availability and accessibility of the resource, its proximity to appropriate infrastructure, other logistical concerns and the energy required to harvest, transport and process the wood
  - the development of transparent markets based on reliable and up-to-date information
  - the effectiveness, efficiency and economics of harvesting, marketing and energy conversion;
- one of the most sensitive economic factors in wood-based bioenergy is the distance between wood source and the site of energy generation. The use of pelleting and similar technologies can increase energy efficiency and cost-effectiveness in the transport system;
- wood production for bioenergy generation should take environmental constraints and concerns into account. Without SFM, intensified forest management could lead to the loss or degradation of natural forests and other ecosystems;
- for long-term success it is essential that the wood-based bioenergy sector is developed sustainably. It should not be an agent for the replacement of natural forests or peatlands by other land-uses and it should contribute to the sustainable management of its resource base;

- when based on assessed resource potential, wood-based bioenergy is well-suited to smalland community-scale projects and can increase farm and forest income, make productive use of marginal lands and bolster rural economies;
- wood residues are a valuable co-product in forest harvesting and wood processing. Their use for energy generation, coupled with energy savings in the industry, can improve the economic viability of forest and wood-processing operations and help finance sustainable forest management. It is evident, however, that not all forest industries, particularly in developing countries, currently use wood residues efficiently for energy;
- a greater understanding of the economic and social benefits that could be created by developing sustainable wood-residue-based bioenergy generation, combined with energysaving measures, is needed in developing countries in the tropics;
- to help the organized wood-based bioenergy sector grow in the tropics and to maximize its contribution to sustainable development and SFM, a number of supporting mechanisms should be put in place by governments, the private sector, research and development agencies and other stakeholders; and
- north-south and south-south exchange of information and technology, and investments to foster the development of the bioenergy sector in tropical countries, are essential

## RECOMMENDATIONS

#### Principles

- Wood-based bioenergy is a rapidly developing sector. Detailed investigation into its potential and the policy and other measures needed to stimulate it at the country level is warranted
- Measures to increase the use of wood based bioenergy must always be within the limits of SFM
- Policies affecting wood-based bioenergy, and their implementation, should not create undue market distortions
- The transfer to developing countries of energyand resource-efficient technologies for wood-based bioenergy must be a priority

#### Specific recommendations

The conference made nine recommendations for international organizations, national-level policy-makers, and the wood-based bioenergy sector:

- Assist countries in strengthening their capacity to assess, monitor and report on forest- and wood-energy-related information;
- 2. Convene regional fora for government, the private sector and civil society and support demonstration projects to increase awareness about the potential of efficient wood-based bioenergy and support the exchange of best practices in this field;
- Commission regional and global studies to assess the extent to which wood-based bioenergy can substitute for fossil fuels in the energy economy;

- Encourage and assist governments, in partnership with the private sector and other stakeholders, to formulate and implement policies and strategies to develop efficient, cost-effective and sustainable bioenergy as an alternative to fossil fuels;
- Develop measures to increase the participation of the tropical wood-based bioenergy sector in international carbon markets and the Clean Development Mechanism of the Kyoto Protocol;
- 6. Investigate the creation of small-grants' schemes to stimulate local- and community-level development of wood-based bioenergy, especially in tropical countries;
- Work with producers to identify suitable markets for wood-energy products such as charcoal, wood and charcoal pellets, briquettes and other biofuels and to ensure they meet any standards that may be required for export;
- Support research and development, including through pre-projects and projects, into wood-based bioenergy technologies and the marketing of bioenergy, and make efficient wood-based bioenergy generation technologies available to developing countries in the tropics; and
- Support, through projects, investment and other means, the development of integrated wood-processing industries that use wood residues to efficiently and cost-effectively generate thermal energy and electricity for both their operational needs and those of local communities.

## **CONFERENCE PROGRAMME**

Federal Ministry of Economics and Technology





#### Programme

#### International Conference on Wood-based Bioenergy Hannover, Germany 17 – 19 May 2007

Hosted by the Federal Ministry of Economics and Technology, Germany Organized by ITTO in collaboration with FAO

Time	Theme	Speaker			
	Thursday, 17 May Venue: Room 3A, Convention Center, Hannover Exhibition Ground				
10:00	Welcome address	Mr. Hartmut Schauerte, Parliamentary State Secretary in the Federal Ministry of Economics and Technology, Germany			
		Dr. Manoel Sobral Filho, Executive Director ITTO, Yokohama			
Theme 1: Overview of the current status of wood-based bioenergy Co-Chairs:Prof. Dr. Arno Frühwald (Univ of Hamburg), & Dr. Wulf Killmann (FAO)					
10:20 -12:30	The global wood energy sector: an overview	Dr Wulf Killmann, FAO, Rome			
	Challenges for sustainable tropical timber industry: utilization of wood residues and waste	Dr Hwan Ok Ma, ITTO, Yokohama			
	Mobilization of wood resources for wood products and energy: challenges for sustainable forest management – outcomes of UNECE/FAO and FAO meetings	Dr. Ed Pepke and Mr. Sebastian Hetsch, FAO/ UNECE, Geneva			
	Policies to enhance utilization of forest biomass and wood residues for energy-generation in the EU	Jeremy Wall, European Commission, Brussels			
	Technologies and economics of energy generation from logging residues and wood processing wastes	Prof. Dr. Arno Frühwald, University of Hamburg and Fed. Research Center for Forest Products (BFH), Hamburg, Germany			

#### Conference programme continued...

Time	Theme	Speaker	
Thursday, 17 May Theme 2: Bioenergy from wood residues, wood waste, afforestation and reforestation Co-Chairs: Dr. Hwan Ok Ma (ITTO), & Dr. Wulf Killmann (FAO)			
14:00 -16:00	Increasing the efficiency in the tropical timber conversion and utilization of residues from sustainable sources in Brazil	Mr. Joesio Siqueira, Federal University of Paraná Foundation for the Development of Science, Technology & Culture, Brazil	
	The potential of using wood residues for energy generation in Ghana	Dr. Daniel Sekyere, Forestry Research Institute of Ghana (FORIG)	
	Wood waste to energy – from waste to wealth with a special reference to Malaysia	Dr. Hoi Why Kong, Forest Research Institute Malaysia (FRIM)	
	Carbon credits from CDM fuel-switch projects replacing coal in power generation with biomass from the forest sector: a case study from Anhui, China	Prof. Dr. Gerald Kapp, GFA Consulting Group GmbH and GFA ENVEST GmbH, Hamburg	
16:00 -18:10	Wood energy from afforestation and reforestation: a case study from the Pig Iron and steel industry in the State of Minas Gerais, Brazil	Mr. Jose Carlos Carvalho, State Secretary for Environment and Sustainable Development, State of Minas Gerais, Brazil	
	Efficient co-generation of energy products in pulp industry	Prof Leif Gustavsson, Mid Sweden University, Östersund, Sweden	
	Co-generation of energy from wood working industry: a case study from a medium wood-based bioenergy plant (20 MW) in Piesteritz, Germany	Mr. Andreas Jahn, Endico - Stadtwerke, Leipzig, Germany	
	Theme 3: Conclusions and recomm Moderator: Mr. Alastair Sarre		
18:10 –18:30	Conclusions and recommendations of the Conference Closing remarks	Mr. Alastair Sarre (ITTO), Dr. Wulf Killmann (FAO)	
	Cocktail reception	Offered by the Federal Ministry of Economics and Technology, Germany	

Т

Time	Theme	Speaker	
	Friday, 18 May Technology in bioenergy production from v Venue: Room 3A, Convention Center, Hannover Moderators: Dr. Peter Schröder (Germany) & Mr. Dom	Exhibition Ground	
9:30 -12:00	Presentations from selected exhibitors at LIGNA+ 2007		
	Generating heat and other forms of energy from wood with modern combustion technology	Mr. Carsten Brüggemann, (Agricultural Association, LWK Niedersachsen), 30002 Hannover	
	Recent technology for finger jointing for value-added processing of wood residues; use of wood pellets and wood chips for generation of energy	Mr. Uwe Schiemann, GreCon-Dimter-Weiing, Alfeld	
	Modern technology for processing of wood residues to produce pellets and other forms of combustible products for generation of energy	Mr. Dennis Werner, Amandus Kahl GmbH&Co.KG 21465 Reinbek	
	Equipment for power generation from forest biomass, residues from wood-industry and other bio-gen waste (2-25 MW)	Mr. D. Simon Standardkessel GmbH, 47138 Duisburg	
Guide	ed visit to LIGNA <sup>+</sup> 2007 focusing on technology in bioener Moderators: Dr. Peter Schröder (Germany) & Mr. D		
13:30 -16:00	Visit to selected exhibitors and displays at LIGNA+ 2007		
	Presentation "energy from wood" at "Freigelände" of LIGNA	Mr Brüggemann (Agricultural Association- Hannover)	
	Demonstration Center for renewable energies -IDEE- Olsberg, NRW)	Mr. Schwarz, IDEE	
	- Amandus Kahl GmbH - Standardkessel GmbH - Maxxtec - Fagus-GreCon	Hall 13 E02 Hall 13 D68 Hall 13 F32 Hall 12 B/48/K48/D48/E48	

#### Conference programme continued...

Т

Γ

Time	Theme	Speaker	
Saturday, 19 May Optional study visit to selected bioenergy related projects near Hannover Moderator: Dr. Peter Schröder (Germany)			
9:30 -11:00	Visit of FAGUS-GreCon Plant (Weinig-Group)at Alfeld/Leine	Mr. Jürgen Bartels Fagus-GreCon Website: www.fagus-gropius.com	
11:50 –15:10	Visit of "Bio-energy village Jühnde" 37127 Jühnde, Germany	Mr. Paffenholz (05502-300053); Mr. Fangmeier (Eckhard.Fangmeier@ bioenergiedorf.de)	
		Bioenergy Village Jühnde Co-op Website: www.bioenergiedorf.dea	

## LIST OF PARTICIPANTS

#### International Conference on Wood-Based Bioenergy

#### Hannover, Germany, 17-19 May 2007

#### 1. ABDULLAH, Hamidah

Malaysian Timber Council, Kuala Lumpur, Malaysia hamidah@mtc.com.my

#### 2. ADOBO, Ernesto

Department of Environment and Natural Resources, Zamboanga City, Philippines Ernesto\_dadobojr@yahoo.com.ph

#### 3. ALVES, Marcus

Brazilian Institute of Environment and Renewable Resources, Brasilia, Brazil marcus.alves@ibama.gov.br

#### 4. AMENDOEIRA, Pedro Santos Portugal

pamendoeira@grupo-catarino.pt

#### 5. ANTELO, Pablo

Cámara Forestal de Bolivia, Santa Cruz, Bolivia pantelo@lachonta.com

#### 6. BAHNE, Thorsten

WestLB Trust, Duesseldorf, Germany thorsten.bahne@westlbtrust.com

#### 7. BATTISTELLA, Gilberto

Brazilian Association for Mechanically Processed Timber, Curitiba, Brazil abimci@abimci.com.br

#### 8. BONNY, Douadio

Eugene Ministère de l'Environnement et Eaux et Forêts, Abidjan, Côte d'Ivoire gustapata@yahoo.fr

#### 9. BOONTHAMRONGKIT, Khomwit S

BP Timber Group, Pratumtani, Thailand kboontha@hotmail.com

#### 10. BRÜGGEMANN, Carsten

Agricultural Association, LWK Niedersachsen, Hannover, Germany

#### 11. BÜCHEL, Karl

Forest and certification, Hannover, Germany karl.buechel@gmx.net

#### 12. BUHOLZER, Christoph

Precious Woods, Zurich, Switzerland christoph.buholzer@preciouswoods.com

#### 13. CARRASCO, Jorge

Aglomerados Cotopaxi, S.A., Quito, Ecuador jcarrasco@cotopaxi.com.ec

#### 14. CARVALHO, Jose

Carlos State Secretariat of Environment and Sustainable Development, Belo Horizonte, Brazil jcc@semad.mg.gov.br

#### 15. CATARINO, Jorge

Grupo Catarino, Febres, Portugal jcatarino@grupo-catarino.pt

#### 16. CHANDRA, Jimmy

ITTO Project PD 286/04 Rev.1 (I) – " Strengthening the Capacity to Promote Efficient Wood Processing Technologies in Indonesia", Jakarta, Indonesia inteak@cbn.net.id

#### 17. CHOI, Don-Ha

Korea Forest Research Institute, Seoul, Rep. of Korea cdonha@foa.go.kr

#### 18. EISENSTADT, Keith

'Keegan' CO2OL, Missoula, Montana, U.S.A. keegan@co2ol-usa.com

#### 19. EKE, Andreas

Futuro Forestal, Panama City, Panama ae@futuroforestal.com

#### 20. ELIZONDO, Rodrigo

Forestal La Reforma, S.A., Monterrey, Mexico relizondo@grupolareforma.com

#### 21. FISCHBEIN, Nils

Martin German Development Service (DED), Bonn, Germany nils.fischbein@web.de

#### 22. FRÜHWALD, Arno

University of Hamburg, Hamburg, Germany fruhwald@holz.uni-hamburg.de

#### 23. GONZALES MORA, Héctor Enrique

Universidad Nacional Agraria La Molina, Lima, Peru egonzales@lamolina.edu.pe

#### 24. GUSTAVSOON, Leif

Mid Sweden University, Östersund, Sweden leif.gustavsson@miun.se

#### 25. HETSCH, Sebastian

UNECE/FAO Timber Section, Geneva, Switzerland Sebastian.hetsch@unece.org

#### 26. HESS, Jürgen

GTZ- German Agency for Technical Development, Germany

#### 27. HOI, Why Kong

Forest Research Institute Malaysia, Kuala Lumpur, Malaysia hoiwhykong@yahoo.com, hoiwk@frim.gov.my

#### 28. JAHN, Andreas

Stadtwerke Leipzig GmbH (SWL), Leipizg, Germany ajahn@t-online.de

#### 29. JAUCH, Dieter

Eurowood, Oberndorf, Germany redaktion@eurowood.info

#### 30. JETTER, Inga

AS Solar GmbH, Hannover, Germany

## 31. KAPP, Gerald

GFA-ENVEST, Hamburg, Germany geraldkapp@gfa-envest.com

#### 32. KEHR, Karl Consultant,

The World Bank, Washington, D.C., U.S.A. cmfkehr@aol.com

#### 33. KILLMANN, Wulf

FAO-Forest Products and Industry Division, Rome Wulf.Killmann@fao.org

## 34. KINGUE SOBGOUM, Joseph

SFID Groupe Rougier, Mbang, Cameroon jskingue@yahoo.fr

#### 35. KOH, Mok-Poh

Forest Research Institute Malaysia, Kuala Lumpur, Malaysia kohmp@frim.gov.my

#### 36. KOLJONEN, Katja

Newspaper Maaseudun Tulevalsuus, Helsinki, Finland katja.koljonen@maaseuduntulevalsuus.fi

#### 37. KOLK, Jan-Peter

Carl Kliem Corporate Finance GmbH, Kronberg, Germany jpkolk@kliem.de

#### 38. KUDLICH, Wolfram

Wald21, Mainz, Germany kudlich@wald21.com

#### 39. KÜRSTEN, Ernst

Wood Report GmbH, Hannover, Germany e.kuersten@t-online.de

#### 40. KUWAHARA, Masato

Fuso Ltd., Sakurai City, Nara Prefecture, Japan mastao@fuso.ltd

#### 41. LAUZON, David

Lauzon Distinctive Hardwood Flooring, Quebec, Canada david.lauzon@lauzonltd.com

#### 42. LEE, Hua Seng

Sarawak Timber Association, Kuching, Sarawak, Malaysia hslee@sta.org.my

#### 43. LEHRINGER, Christian

Universität Hamburg, Hamburg, Germany christianlehringer@gmx.de

#### 44. LIESE, Walter

Universität Hamburg, Hamburg, Germany Wliese@aol.com

#### 45. MAGEL, Elisabeth

University of Hamburg, Hamburg, Germany elisabeth.magel@uni-hamburg.de

#### 46. MASSANO, Paolo

R.D.3, Fossano, Italy paolomassano@hotmail.com

#### 47. MÜLLER, Mirjam

Greenpeace, Hamburg, Germany mirjam.mueller@greenpeace.de

#### 48. NAKAU, Charles

Appropriate Technology & Community Development Institute, Lae, Papua New Guinea cnakau@atcdi.unitech.ac.pg

#### 49. NAMBAÏ, Rubens

Ministère des Eaux et Forêts, Environnement, Bangui, Central African Republic nambairubens@yahoo.fr

#### 50. NIETO, Dolores

Forum de Desenvolvimento Sustentavel do Acre, Rio Branco, Acre, Brazil nieto.dolores@gmail.com

#### 51. NTSAME-OKWO, Célestine

Ministère de l'Economie Forestière, des Eaux de la Pêche et des Parcs, Libreville, Gabon nocmc@yahoo.fr

#### 52. OLIVEIRA, Rogério

ICED – International Company for Eucalyptus, Florianópolis, Brazil rocrissa@terra.com.br

#### 53. OONJITTICHAU, Woratham

Royal Forest Department, Bangkok, Thailand woratham@yahoo.com

#### 54. OURO-DJERI, Essowe

Ministère de l'Environnement et des Ressources Forestières, Lomé, Togo ouroadam@yahoo.fr

#### 55. PASTORE, Floriano Jr.

University of Brasilia, Brasilia, Brazil fpastorej@gmail.com, pastore@unb.br

#### 56. PEPKE, Ed

Food and Agriculture Organization of the United Nations (FAO), UN Economic Commission for Europe, Geneva, Switzerland ed.pepke@unece.org

#### 57. PESCE, Fabio

Fortea Studio Associato, Torino, Italy fortea.bureau@fortea.eu

#### 58. POPOOLA, Labode

University of Ibadan, Ibadan, Nigeria labopopoola@yahoo.com

#### 59. POUNA, Emmanuel

Ministry of Forestry and Wildlife, Yaoundé, Cameroon epouna@yahoo.fr

#### 60. REICHERT, Joachim

Federal Ministry of Economics and Technology, Berlin, Germany joachim.reichert@bmwi.bund.de

#### 61. RODRIGUEZ COMBELLER, Carlos

Comisión Nacional Forestal, Zapopan, Jalisco, Mexico ccombeller@conafor.gob.mx

#### 62. ROTTER, Richard

Pilones de Antigua, S.A., Antigua, Guatemala rotterrichard@yahoo.com

#### 63. SCHAUERTE, Hartmut

Parliamentary Secretary of State in the Federal Ministry of Economics and Technology, Germany

#### 64. SCHIEMANN, Uwe

GreCon-Dimter-Weinig, Alfeld, Germany

#### 65. SEEPERSAD, John

Ministry of Public Utilities and the Environment, Port of Spain, Trinidad y Tobago forestry@tstt.net.tt

#### 66. SEKYERE, Daniel

Forestry Research Institute of Ghana, Kumasi, Ghana dsekyere@forig.org

#### 67. SERRANO, Olman

Food and Agriculture Organization of the United Nations (FAO), Rome, Italy Olman.Serrano@fao.org

#### 68. SHERRARD, Alan

Elmia AB, Jönköping, Sweden alan.sherrard@elmia.se

#### 69. SIMON, Detlef

Standardkessel, Duisburg, Germany dsimon@standardkessel.de

#### 70. SIQUEIRA, Joésio

STCP Engenharia de Projetos Ltda., Curitiba, Brazil joesio@stcp.com.br

#### 71. STENMANNS, Frank

GFA Consulting Gmbh, Hamburg, Germany fstenmanns@compuserve.com

#### 72. SUDRADJAT

Centre for Forest Products Research, Bogor, West Java, Indonesia prof\_sudradjat@yahoo.com

#### 73. SUKIMAN

ITTO Project PD 286/04 Rev.1 (I) – "Strengthening the Capacity to Promote Efficient Wood Processing Technologies in Indonesia", Jakarta, Indonesia namuindah@hanmail.net

#### 74. SUN TRA, Hang

Forest Industry and Trade Development Office, Forestry Administration, Phnom Penh, Cambodia hsuntra@yahoo.com

#### 75. TANGKETASIK, Jansen

Forest Products & Wood Resource Control, Ministry of Forestry, Jakarta, Indonesia jansen\_57@yahoo.com

#### 76. TANGSIRICHIT, Yongyutt

Phoenix Pulp & Paper Plc. Khon Kaen, Thailand yongyutt@phoenixpulp.com

#### 77. TOLEDO, Enrique

Fondo de Promoción del Desarrollo Forestal, Lima, Peru etoledo@fondebosque.org.pe

#### 78. TORRES ENRIQUEZ, Ramón Carlos

Secretaría de Energía, Mexico City, Mexico ctorres@energia.gob.mx

#### 79. UNCOVSKY, Stepan

GTZ – Gesellschaft für Technische Zusammenarbeit GmbH, Eschborn, Germany stepan.uncovsky@gtz.de

#### 80. VASQUEZ, Mary Anne

Philippine Wood Producers Association, Makati City, Philippines mailav@netscape.net, pwpa@greendot.com.ph

#### 81. VIANA, Jorge

Forum de Desenvolvimento Sustentavel do Acre, Rio Branco, Brazil jviana.ac@uol.com.br

#### 82. WALL, Jeremy

European Commission, Brussels, Belgium jeremy.wall@ec.europa.eu

#### 83. WALTI, Gérald

Precious Woods, Zurich, Switzerland gerald.walti@preciouswoods.com

#### 84. WERNER, Dennis

Amandus Kahl GmbH, Hamburg, Germany werner@amandus-kahl-group.de

#### 85. WIDMER, Bruno

SGS, Geneva, Switzerland bruno.widmer@sgs.com

#### 86. WONG, Tuck Meng

Malaysian Timber Council, Cheras, Malaysia wong@mtc.com.my

#### **ITTO SECRETARIAT**

SOBRAL FILHO, Manoel Executive Director

#### MAYURA, Charas

Finance/Administrative Officer, Management Services

MA, Hwan-Ok Projects Manager, Forest Industry

#### HANASHIRO, Patricia Programme Officer, Office of the Executive Director

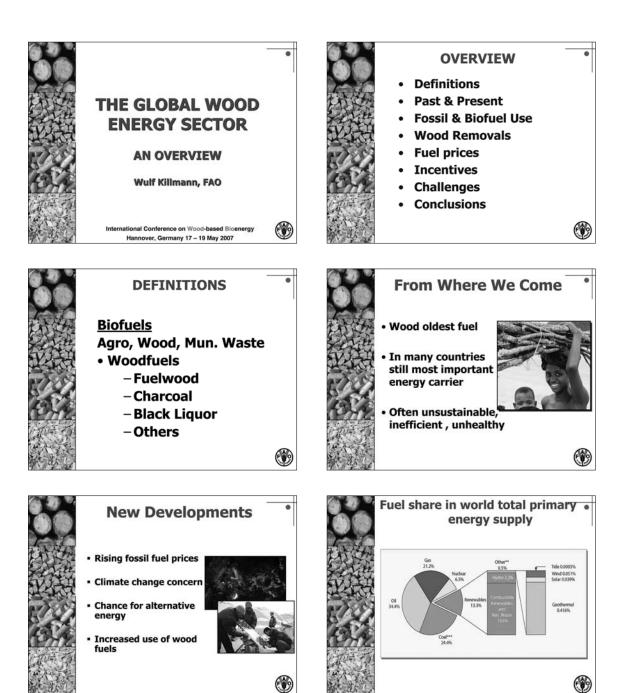
SARRE, Alastair Consultant

SCHROEDER, Peter Consultant


## **PRESENTATION SLIDES**

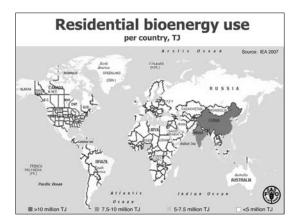
#### The Global Wood Energy Sector: An Overview

Dr Wulf Killmann, FAO, Rome

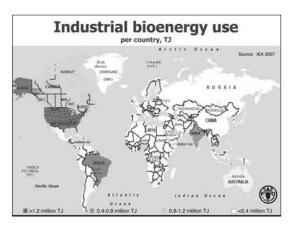


#### The Global Wood Energy Sector: An Overview (continued)

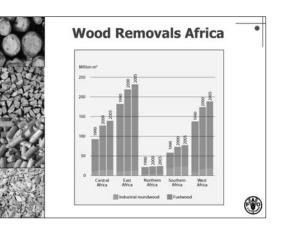




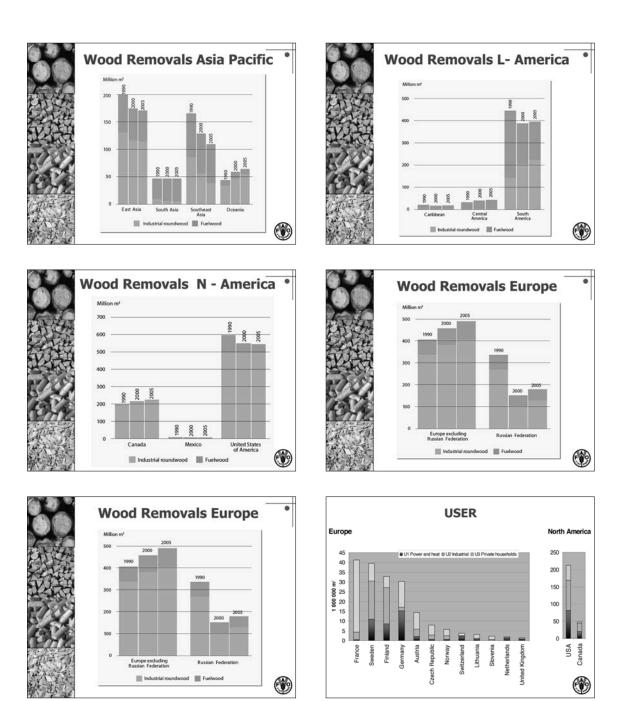


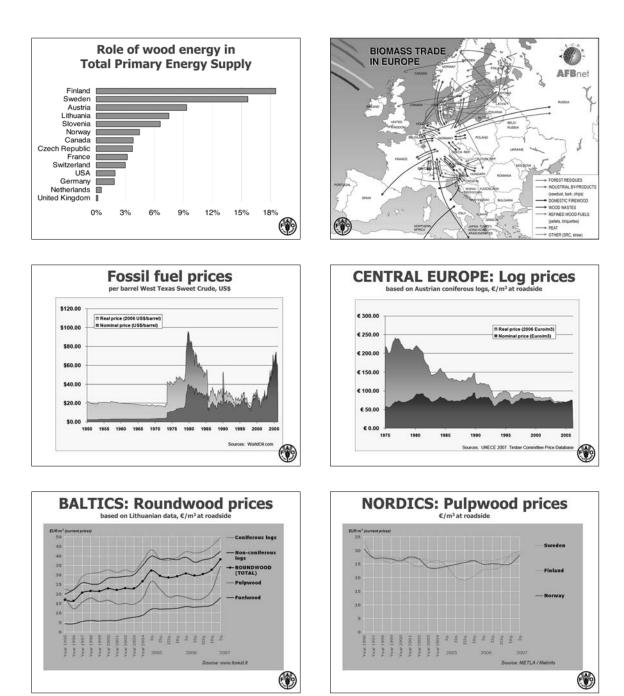






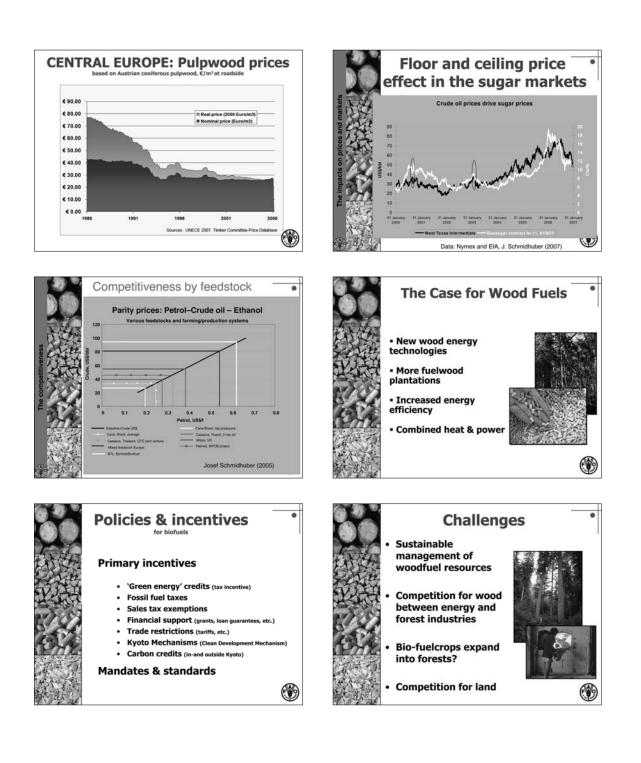
#### The Global Wood Energy Sector: An Overview (continued)






#### The Global Wood Energy Sector: An Overview (continued)

### The Global Wood Energy Sector: An Overview (continued)




### The Global Wood Energy Sector: An Overview (continued)





# Challenges for Sustainable Tropical Timber Industry: Utilization of Wood Residues and Waste

Dr Hwan Ok Ma, ITTO, Yokohama








### ITTO project portfolio

- provided grants worth more than US\$300 million to apply forest policies at field level
- more than 400 projects funded
- about 150 projects under implementation
- more than 500 local, full-time professionals employed in the tropics
- Nearly all ongoing projects include capacity building activities, many have a training component

# Challenges for Sustainable Tropical Timber Industry: Utilization of Wood Residues and Waste (continued)




# Challenges for Sustainable Tropical Timber Industry: Utilization of Wood **Residues and Waste (continued)**

Malaysia in 20				
Sector	Total residues	Un-utilized	Un-utilized residues	Shar
	million m <sup>3</sup>	5	million m <sup>3</sup>	5
Logging	20	80	16	70
Sawmilling	5	65	3.3	14
Rubberwood harvesting	6.9	60	2.7	12
Rubberwood sawmilling	0.6	20	0.1	1
Plywood making	4.5	15	0.7	3
Total	37	62	22.8	100

#### Main constraints limiting wood residues and 14.4 waste utilization

- ø The economic returns
- Production sites far from possible markets ø
- Lack of incentives for wood-waste utilization
- Lack of know-how on residue and waste utilization ø knowledge and technologies
- Inadequate enforcement of environmental ø
- regulations
- Lack of vertical and horizontal integration in business strategies
- Lack of adoption of sustainable forest management practices





Most wood residues and waste generated at the tropical timber industry in Brazil is burnt or accumulated at mill sites.

- generating thermal energy is increasing at medium and large-sized mills independent power producers using wood waste are increasing to produce and sell electricity South-South cooperation
- many timber industries are using wood waste for their own electricity replacement of diesel (small diesel generators) by wood waste costs of electricity (around USD 0.11 per kWh-diesel, USD0.04 per kWh-wood waste)

- carbon credits under the Kyoto Protocol

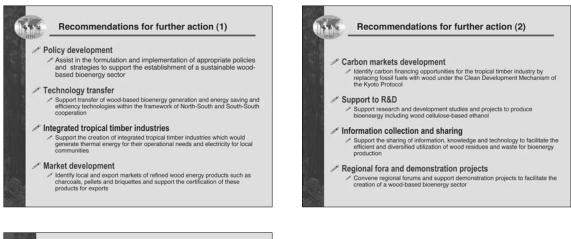
→ Energy generation not only makes electricity but also contributes to improving environmental conditions – smoke reduction,

#### 3.54 Conclusion

- → Bioenergy offers a number of opportunities to the tropical timber industry sector
- $\rightarrow$  Wood residues and waste should be considered valuable by-products to capture the environmental and financial benefits of bioenergy



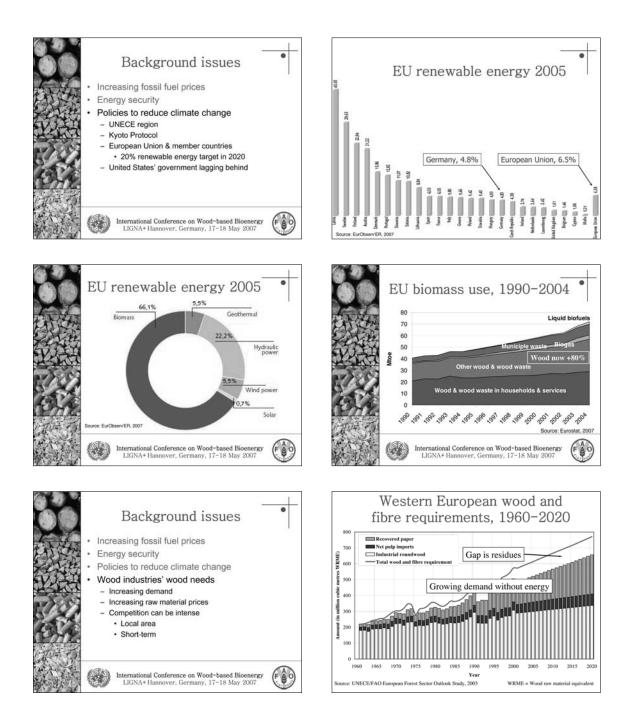
# Challenges for Sustainable Tropical Timber Industry: Utilization of Wood Residues and Waste (continued)







Dr. Ed Pepke and Mr. Sebastian Hetsch, FAO/UNECE, Geneva


Mobilization of Wood Resources Topics for Wood Products and Energy: Challenges for Sustainable Background for bioenergy developments Ι. Forest Management FAO seminar, October 2006 II. UNECE/FAO workshop, January 2007 III. Outcomes of UNECE/FAO and FAO Meetings IV. Conclusions Ed Pepke, Forest Products Marketing Specialist and Sebastian Hetsch, Consultan Food and Agricultural Organization & UN Economic Commission for Europe Geneva, Switzerland International Conference on Wood-based Bioenerg LIGNA+ Hannover, Germany, 17-18 May 2007 International Conference on Wood-based Bioener LIGNA+ Hannover, Germany, 17-18 May 2007 Info sources FAO seminar proceedings Background issues UNECE/FAO workshop proceedings UNECE/FAO European Forest Sector Outlook · Increasing fossil fuel prices Study · Energy security UNECE/FAO Forest Resources Assessment · Policies to reduce climate change UNECE/FAO TIMBER Database · Wood industries' wood needs International Energy Agency EuroStat International Conference on Wood-based Bioenergy LIGNA+ Hannover, Germany, 17-18 May 2007 International Conference on Wood-based Bioenergy LIGNA+ Hannover, Germany, 17-18 May 2007 Background issues Background issues Increasing fossil fuel prices · Increasing fossil fuel prices · Energy security - Middle East instability - Russian supply interruptions - Growing consumption, e.g. China - Nuclear safety rgy Agency, 2007 International Conference on Wood-based Bioenergy LIGNA+ Hannover, Germany, 17-18 May 2007 International Conference on Wood-based Bioenergy LIGNA+ Hannover, Germany, 17-18 May 2007 ê











Jeremy Wall, European Commission, Brussel



Activities	Sectorial policies	Horizontal policies
Wood procurement from forests and other wooded land	National forest policies <u>EU Forest Action</u> <u>Plan - FAP (CAP)</u> Rural Development	Regional Environmental Research & Technological
Wood utilisation		Development + Innovation
as raw material for processing into forest-based materials & products as building material as (in-)direct energy source	Industrial policies MS building regulations + Const. Prod. Dir. Energy Policies	Finance Competition Internal Market Trade

Wood supply - why not all available wood is used:

- logically, EU forest resources can be more intensively used (85 % NAI fellings + 173 Mm<sup>3</sup>?) no negative ecological impacts (EEA study: + 40 Mtoe = 200 Mm3)
- large national, regional and local variations in supply & use
- not all wood of right species, age, dimension, quality at a distance, price & time suitable for markets (wood ≠ wood)
- forest & other infrastructures & logistics inadequate
  private forest owners not always "market" actors (UFOs)
- hence, EU is importing about 10 % (+/- 30 M m<sup>3</sup>) of the supply of wood for industries (in Finland +/- 25 % wood raw material is imported, currently most from Russia)

Summary of presentation: 1. overview of EU (EC + MS) policies wrt wood 2. forest resources, wood supply, industries 3. challenges: climate change, energy security

- 4. EU policy responses implications for wood
- 5. conflict zone? wood products v. energy?
- 6. renewed EU policies, including actions to accommodate uses of wood
- 7. other initiatives needed

2. EU forest resources: EU-25 has 160 M ha. forests (5 % global FOWL), mostly small, private lots (16 M owners), yielding 315 M m<sup>3</sup> (o.b.) of wood annually (55% NAI) EU-25 forests grow 574 M m<sup>3</sup> wood each year (o.b. NAI)

- EU forest-based industries use only 55% (315 M m<sup>3</sup>)
- so, the EU forest standing wood volume is constantly increasing (+ 290 M m<sup>3</sup>/yr) and so is the area (+ 400 000 ha/yr)
- since 01/01/2007 EU enlargement to include Bulgaria and Romania adds 10.5 M ha forest and significant wood production and use

EU forest-based industries (woodworking, pulp & paper; printing): - 340 Bn € turnover p.a. (8% of EU manufacturing added value),

- 2. 5 M jobs (9 % of EU manufacturing jobs)
- growing export markets for paper and structural timbers
- 90 % of wood from sustainably managed EU forests (SFM)

NB roles of forest-based industries as:

- raw material operator and "co-ordinator" (i.e. « mobiliser »)
- as a large energy user of electricity & heat
- as producer of electricity & heat for "export"to grids
- as innovator and developer of new product and process technologies

BUT: mostly SMEs, so: low investment in R&D & education; high costs; risk of relocation outside EU & limited scope to singly improve wood supply

Therefore the competitiveness of the EU forest-based industries must be maintained and enhanced for: products > jobs > wealth > growth

- 3. Challenges:
- mitigate climate change: by reducing GHG emissions, CO2 capture - increase EU energy security: by diversifying energy types & sources

4. EU (EC + MS) response: energy policies especially for new & renewable energy sources (RES)

a) 1997 « White Paper » 12 % energy from renewable energy sources (RES) by 2010 (1997 = 6 % for EU-15):

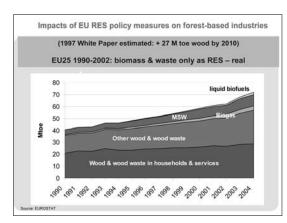
Wind

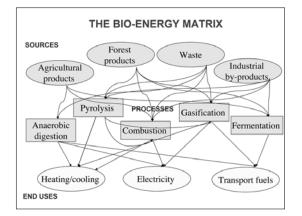
Hydro

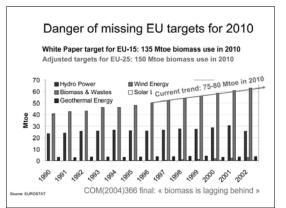
- Geo-thermal
- Photo-voltaic Solar thermal

Biomass = agri + urban + wood (no « target », est. 27 Mtoe) b) Papers on Energy Security: NB other technologies becoming available: hydrogen & fuel cells; zero-emission fossil fuel plants; smart grids Member States obliged to fulfil indicative « targets » at national level

	Se	ctor		C	eman	emand	
Political and legislative instruments:	RES	EE	Supply	Build ing	Tran sport		
White Paper on RES	х		х	х		х	
Green Paper on Security of Energy Supply	Х	Х		Х	X	Х	
Directive on RES-electricity	Х		х	х		Х	
Directive on Energy Performance of Buildings	х	×		х			
Directive on Biofuels	х		х		х		
Directive on a Scheme for GHG Allowance Trading	х	x	×			х	
Directive on the Taxation of Energy Products	х	Х	х	х	X	Х	
Directive on Co-generation	х	Х	X	х		Х	
Green Paper on Energy Efficiency		х		х	х	Х	
Green Paper on Energy	х	Х	х	х	Х	Х	
Energy & Climate Pkg (To be continued)	Х	Х	X	X	X	х	





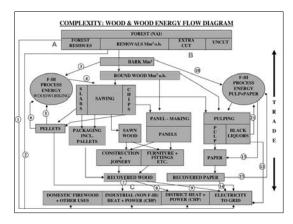


(NB not all will big	s energy use sce omass foreseen to and liquid bio-fuel	come from woo	od, but also agri-
(M toe)/Mm <sup>3</sup>	(2003)	(2010)	Difference
Green			(35 Mtoe)
Electricity	110 Mm <sup>3</sup>	303 Mm <sup>3</sup>	+193 Mm3
Heating &			(27 M toe)
cooling	264 Mm <sup>3</sup>	413 Mm <sup>3</sup>	+149 Mm3
Transport			(18 M toe)
<b>Bio-fuels</b>	6 Mm <sup>3</sup>	105 Mm <sup>3</sup>	+99 Mm3
TOTAL	380 Mm <sup>3</sup>	820 Mm <sup>3</sup>	+440 Mm3

#### 5. Conflict zone? Wood for products v. energy?

Sectorial issues: forests & forest-based industries (F-BI):

- 1. There are both opportunities and risks, especially for the forest-based industries
- EU-level figures hide: complex market structures; 2. national & regional variations in: extent, intensity & location of forest resources, population density, financial & fiscal régimes giving rise to several identifiable regions within Europe (NB cross-border effects in central Europe)
- Need to safeguard ("urban") forest resources and access 3. to them at competitive prices for both industry and energy production, whilst respecting ecological and social amenity functions of forests
- 4. Scale and costs need to be assessed, especially in context of national planning



What has happened recently in the wood biomass market?

- roundwood prices have risen sharply, in some cases eased, (e.g. wooden pellets), but:
- supply remains tight in many regions, esp. Central Europe
- supply difficulties and costs have reduced competitiveness of wood-processing industries, esp. panels and pulp (closures)
- heightened concern by EU forest-based industries (F-BI) that trend will continue

#### Opportunities:

- forest owners can have more markets for using more wood, incl. residues. (More revenue available for forest management?); sawmills benefit from increased demand for their by-products like wood chips and sawdust, especially for e.g. pellets;
- pulp industry can use e.g. black liquors not only for CHP, but as "bio-refineries", using current & new technologies, also new opportunities (bio-fuels: (m)ethanol from black liquors or directly from cellulose) wood is an energy-efficient building material in mfg. and use
- Risks:
- policy changes require (better and more) wood mobilisation, but existing market, institutional and fiscal frameworks may inhibit it unfocused demand for wood, unmatched by supply, can create bottlenecks and high prices to the detriment of both the energy & forest-based industries
- Industroased industries end-use subsidies, e.g. the use of high feed-in tariffs for the production of "green electricity", may not pull previously unused biomass from the forests or gather post-consumer residues, but compete with F-BI energy efficiency may not be optimised and/or optimal uselfull added value may not be derived from wood
- Wood-based products may be priced out of market by less sustainable

STRATEGIC CONSIDERATIONS FOR MOBILISING MORE WOOD

- 1. How much (more) wood could/should be used and how can that best be managed? i.e. at national, regional & local (+ company) levels
- Which points in the forest/wood flow system should be 2. addressed? (A? B? C? Others?)
- 3. Logistics and harvesting costs are crucial. How can such costs be overcome without unduly distorting markets?
- Which specific (new) measures are needed? 4 Added value of F-BI value chain is substantially higher 5
- than that of energy sector and wood products can be recycled. But what about F-BI profitability, capital intensity and returns on investments?
- How to get better statistical and other information? 6
- 7. How can EU policies & actions mobilise wood?

#### 6. Renewed EU policies facing up to new & renewed challenges :

- · High and volatile prices for oil and gas will stay
- · Global energy demand is predicted to increase by 60% over the next 30 years (So, CO2 emissions will also rise)
- By 2030 the EU energy dependency could rise from 50% to 70%, mostly from regions threatened by insecurity
- · According to the Kyoto Protocol, EU has to reduce its GHG emissions from 1990 until 2008/2012 by 8 %
- · Stern Report (Climate Change more rapid)
- · Thus, January 2007: "Energy Package", including Renewable Energy Road Map 20% RES by 2020
- EU Council conclusions 09/03/2007 (- 20 % CO2, etc.)

# Integrated & mutually supportive approach to climate and energy policy

Three goals:

All renewables:

**Bio-fuels:** 

**Biomass:** 

Wood "share"

(?27→35? Mtoe)

- · increasing security of energy supply
- ensuring the competitiveness of European economies and the availability of affordable energy
- promoting environmental sustainability and combating climate change

Energy Policy for Europe, incl. Energy Action Plan (2007-9)

In addition to RES, the EAP seeks to complete EU internal energy market and develop a European Strategic Energy Technology Plan, including safe carbon capture.

**RES "targets" and progress** 

12%

5.75%

150 Mtoe

2020

20%

10%

108-149 Mm3  $\rightarrow$  140-194Mm3

(binding)

targets)

195 Mtoe

(MS sectoral

2006 2010

(indicative)

7%

1%

Green electricity: 15% 21%

Heating/ cooling: 9% none

EAP will be target of Strategic Energy Review in 2009

#### European Energy action Plan includes, inter alia:

- · review of state-aid guidelines for environment
- energy efficiency: reduce consumption 20 % by 2020
   For RES:
- · binding 20 % target RES by 2020 (burden sharing)
- comprehensive "implementing" directive on use of all RES (electricity, heating & cooling, bio-fuels), including:
- member states' overall national targets
- national action plans with sectorial targets and measures
- sustainability criteria for bi-energy
- provisions to avoid conflicts between diff. uses of biomass

#### **Renewables Directive 2007**

Energy from biomass (incl. organic waste) is expected to make a significant contribution to a future sustainable energy system in Europe in all 3 sectors: electricity, transport, heating and cooling

A predictable, long-term policy framework needed: National Biomass Action Plans to feed into national RES action Plans! Biomass supply and use to be assessed at national level across three sectors

Supplementary action on national, regional and local levels with close involvement of all relevant stakeholders is essential and equally important

Challenges exist: competition for raw material and increasing imports to ensure sustainability criteria met for the production of biomass/ biofuels

Bio-fuel increase: sustainability? Second generation support?

#### **BAP State of Play**

Other on-going actions:

- Review buildings directive to incentivise use of RES
- Study on performance of household biomass boilers and possibly set eco-design requirements
- Review the impact of the energy use of wood and wood residues on forest-based industries
   CEN standards on quality of biomass fuels
- Development and trade policies to promote sustainable biomass/ bio-fuels production (NB major international bio-fuels conferences)

Council June 2006 endorsed EU Biomass Action Plan & « invited MS to develop or up-date nBAPs, concentrating on national bottlenecks » Follow-up: nBAPs WG set up in July 2006 (EC + MS) nBAPS Information Matrix established By 2<sup>nd</sup> meeting (13/03/2007):

Natioal Biomass Plans (nBAPs)

- only 6 matrices completed, but significant N° of MS preparing nBAP or biomass part of national energy plan (linked to their draft Operational Programmes for Structural & Cohesion Funds).
- biomass supply is key element of nBAPs, but still
- no uniform MS understanding of nBAPs
- MS requests to exchange information & experiences
   possibility of « guidelines » from Commission?
- possibility of « guidelines » norm
- Follow-up: web-site established:
   bttp://op.ouropa.cu/apage/apag
- http://ec.europa.eu/energy/res/biomass\_action\_plan/nationa\_b ap\_en.htm
  - matrix questionnaire launched due 15/05/07

#### EU Forest Action Plan (FAP) - DG AGRI

The overall objective of the Action Plan is to enhance sustainable forest management and the multi-functional role of forests. Its four operational objectives are to:

>improve long-term competitiveness of the forest sector >maintain & enhance biodiversity, carbon sequestration, integrity, health and resilience of forest ecosystems

≻contribute to life quality by preserving and improving the social & cultural dimensions of forests & forestry

# >To improve coherence, co-operation and communication in forest related matters

This is to be achieved through four groups of « Key Actions »: Competitiveness

- Environment
- Quality of life
- Co-ordination and communication

#### Support from Common Agricultural Policy CAP reform (2003)

- De-coupled income support
- Non-food (energy) crops on set-aside areas
- Energy crop premium
- ► Reduced scope for steering production

#### Rural Development Policy (2007-2013)

▶ Menu of measures in support of renewable energy, e.g. biomass supply chains, processing capacity, bio-energy installations, including energy use of forest material)

The Lisbon Agenda - matching sustainability with competitiveness

The Lisbon Agenda: was re-launched Feb 2005. Recalling the three components of sustainability (environmental, social, economic), as well as competitiveness, it seeks:

« To preserve the EU sustainable development model for the future, the Union's competitiveness must be strengthened; its economy dynamised »:

Other EU policies: Internal Mkt., Industry, Employment, R&D (EC + MS) - EU + attractive for investment & work (Single Mkt., less & better regulation) - 2010: R&D 3% GDP - knowledge & innovation for sustainable growth

- 2010 create 6 M new and better jobs

#### (Essentially: growth & jobs)

#### EU Forest Action Plan - Key Action 4

Promote forest biomass use for energy generation through:

- Assessment of the availability and possibilities for increased mobilisation of small/low-value timber and harvesting residues for energy; disseminate good practices
- Assessment of the feasibility of using forest residues and tree biomass for energy in the context of sustainable forest management; examination of environmental limits
- > Examination of possibilities for co-operation between forest owners in energy projects
- Support for R&D for heating and cooling, green electricity and fuels from forest resources
- NB Working group set up (06/03/2007) to examine mobilisation of wood resources fro energy use.

What has DG Enterprise done?

- · major contribution to developing the « Lisbon Agenda »
- contributed to inter-service co-operation, incl. Energy & Climate Package, and with Member States
- developed new communication on innovative and sustainable forest-based industries
- reconvened RES Working Group of the EU F-BI Advisory Committee: working document
- · co-operated with international organisations (FAO/IEA/UNECE)

#### EU Forest-based industries:

New communication document foreseen mid 2007):

« Innovative & sustainable forest-based industries in the EU »

(This is in follow-up to the 1999 communication: « The State of the Competitiveness of the EU Forest-based & Related Industries »)

The new communication will address sectorial challenges:

- Increased Global Competition
- Wood Raw Material
- Secondary Raw Material
- Energy
- Demand for wood and paper products
- Structural Change

NB three of these relate to wood mobilisation

#### F-BI communication - principles & objectives

⇒To enhance the competitiveness by taking care of the advanced know-how and competences that the EU forest-based industries possess while also taking into consideration related competences in the chemical industry and the machinery industry.

⇒To recognise the forest-based industries strategic role in mitigating climate change, enhancing a sustainable energy supply, promoting sustainable forest management and in supporting generally a sustainable development.

→To support an enhanced level of innovation and research and technological development.

⇒To facilitate the forest-based industries' access to a sufficient raw material supply, both new fibres and recovered, at reasonable costs.

→To facilitate an energy supply at competitive prices

NB challenges will be addressed through 24 action areas

7. Other initiatives needed:

Opinion of the European Economic & Social Committee: Wood as an energy source in the enlarging Europe » (Kallio) http://eesc.europa.eu/activities/press/registry/index\_en.asp Co-operation with international organisations:

a) Joint (EC/IEA/UNECE) Wood-energy Enquiry (07-10/2006) - based on recent co-operation, esp. with the FAO/UNECE JWPFES, the three agencies drew up a survey sent to both forestry statistics and energy use correspondents in the network countries (26 IEA + 56 UNECE (EU))

- only 19 replies, but from key wood-producing & -using countries;

- Wood Availability & Mobilisation Potentials (WAMPs) 1. Need for common understanding of challenge, scope & issues
- 2. Backed up by empirical research to enhance data and reporting (coefficients, deductions, conversion factors etc.)
- 3. Dynamics & qualitative issues / conditions
- 4. Input to key fora (EU, FAO/UNECE, MCPFE, etc.)
- 5. Need for active involvement by all partners
- (governments, industry, others) 6. McKinsey study - CEPI (May)
- present to UNECE TC/ISCPolicy Forum (October)
- 7. MCPFE (Declaration on energy) 8. EU national Biomass Action Plans (nBAPs)
- 9. Other projects?

#### Conclusions of report by RES WG (DG ENTR) identified:

- factors influencing the availability of wood and its increased use for energy
- · more woody biomass can be mobilised
- · economic instruments
- forest and agri-energy resources can better be developed by using a package of co-ordinated measures

- results surpsingly showed a much higher level of energy-wood production and use than had even been estimated

- much production and use not officially recorded
- how to follow up? Meeting Geneva 19/03/2007, experts will refer to:
- Joint FAO/UNECE Working Party on Forest Economics & Statistics
- Further info: http://www.unece.org/trade/timber/Welcome.html

b) International Seminar on Energy and the Forest Products Industry, Rome, 30 - 31/10/2006 in collaboration with UNECE, ITTO and WBCSD (http://www.fao.org/forestry/site/34867/en/)

c) Mobilising wood resources » Geneva 11-12/01/2007 (FAO/UNECE/MCPFE/EFI/CEPI) http://www.unece.org/trade/timber/workshops/2007/wmw/mobilisingwood.h


Follow-up meetings: Task Force (Geneva, 19/03/2007; Rome 25/05/2007)

tm

- Energy policy & finance EC, DG TREN: EU Biomass Action Plan http://ec.europa.au/energy/res/biomass\_action\_plan/ green\_etcricity\_en.htm nBAPs:
- http://ec.europa.eu/energy/res/biomass\_action\_plan/nationa\_bap\_en.htm
- EC, REGIO: Structural and Cohesion funds http://ec.europa.eu/regional\_policy/index\_en.htm
- EC, DG AGRI: EAFRD http://ec.europa.eu/agriculture/rurdev/index\_en.htm
- European Investment Bank (EIB)
  + <u>http://www.eib.org/</u>
- European Sustainable Energy Week 29/01- 02/02
- http://www.eusew.eu/ eral information on FP7 EU research
- http://ec.europa.eu/comm/research Seventh Framework Programme http: Information on research programmes and projects http://cordis.europa.eu/
- RTD information requests
- research@ec.europa.eu/ DG Enterprise & Industry Forest-based Industries: http://ec.europa.eu/comm/enterprise/forest\_based/index\_en.html •

# Technologies and Economics of Energy Generation from Logging Residues and Wood Processing Waste


Prof. Dr. Arno Frühwald, University of Hamburg and Fed. Research Center for Forest Products (BFH), Hamburg, Germany



Selected countries in the EU: Electricity Generation

Austria Denmari Finland France German Great Br Italy Sweden Spain

from Biomass (all biomass: wood + agric. biomass) in GWh

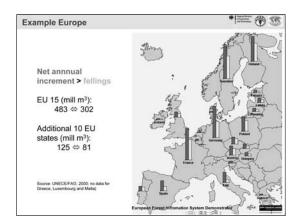



European Union: Renewable Energy for Electricity Generation 2006 compared to 2020 (source: EC DG JRC, 2007)

Sh	ectricity hare of newables %	Solar	Wind	Biomass	Hydro- energy
	64	86	79	3452	3132
ĸ	27	9	566	2154	2
	27	1	10	7556	1296
	12	19	49	12007	5179
iy	11	269	2173	9367	1812
ritain	4	25	166	2863	424
	14	19	159	3145	3671
ı	56	5	73	8883	5170
	16	62	1341	4853	2713

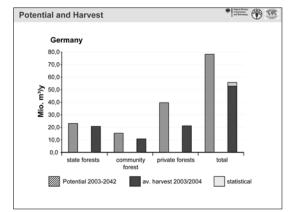
• 📰 🛞 🗺

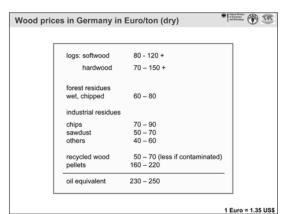
in Terrawatt- hours (TWh)	2006	2020	increase per year	contribution to el-generation 2020
Wind	95	856	17 %	35 %
Biomass	55	209	10 %	9 %
Solar	2,5	150	34 %	6 %
Total	152,5	1250	15 %	
pred. consumption	3040,0	2432 (!)		
Share of renewables	5 %	50 %		



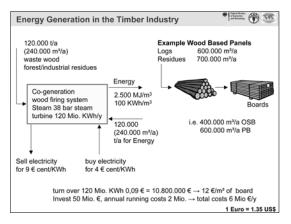


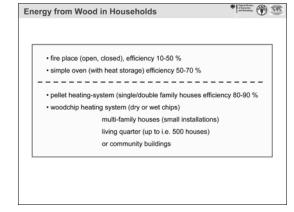
# Technologies and Economics of Energy Generation from Logging Residues and Wood Processing Waste (continued)






• 📰 🛞 🗺 \* 🚟 🏵 🥸 Germany: Wood Industry, Use of Wood-Energy Germanys system to generate more "renewable electricity % wood energy of total energy 1994 2004 "Renewable Energy Act" Sawmills heat 75 80 Electricity generated from Renewable sources power 20 40 Wind Solar Plywood mills heat 86 90 20 Biomass power 10 Particle- and Fiberboard mills 75 5 heat power 90 40 receives a premium market price (~ 0,10  $\mbox{\it CKWh})$  which is granted for 20 years Furniture mills heat 60 80 power 5 10





# Technologies and Economics of Energy Generation from Logging Residues and Wood Processing Waste (continued)

	light fuel oil	natural gas	equivalent wood <sup>1)</sup>
1981 - 1985	1150	1250	750
1986 - 1990	700	1000	750
1991 - 1995	700	1000	750
1996 - 2000	800	1000	750
2001 - 2005	1300	1500	750
2006 - 2007	1800	2000	750 - 1000



 Sawdust or small particles
 Pellets 6-10 mm diameter, density 0,8-1,0 g/cm<sup>3</sup>

 Solar Heating System
 +
 Pellet Heating System

 Solar Heating System
 +
 Pellet Heating System

 Solar panel
 Silo 10-15 m<sup>3</sup> (5-8 t)

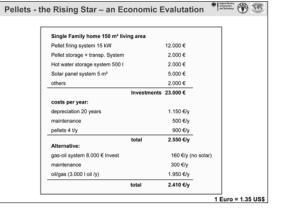
 Solar panel

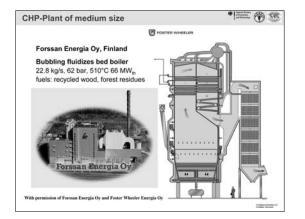
 Hot water storage
 +
 Pellet Heating System


 Hot water storage

 30% of required energy

 30% of required energy







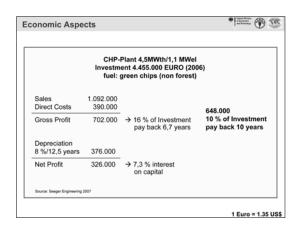
# Technologies and Economics of Energy Generation from Logging Residues and Wood Processing Waste (continued)








CHP-Plant 4,5MWth/1,1 M Investment 4.455.000 EURO fuel: green chips (non for	(2006)	
Sales Revenues	€/y	
Power 8000 h/y x 1,09 MWh = 8546 MWh x 119 €/MWh	= 1.016.000	
Heat 8000 h/y x 2,39 MWh = 19000 MWh x 4 €/MWh	= 76.000	
Total	= 1.092.000	
Cost Structure		
chips: 43.152 m <sup>3</sup> (vol) x 3 € /m <sup>3</sup>	= 129.000	9 €/m³
electricity: 8000 h/y x 264 KW = 2112 MWh/y x 55 €/MWh	= 116.000	
ash: 532 t/y x 40 €/t	= 21.000	
personal: 1 person x 35.000 €/y	= 35.000	
maintainance: 1,3 % o f investments	= 58.000	
insurance:	= 8.000	
others:	= 30.000	
ource: Seeger Engineering 2007 sub-total	= 390.000	648.000





\*)== 🛞 📧

\* 🚟 🛞 🗺


1 Euro = 1.35 US\$

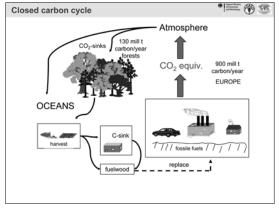
other costs road transport

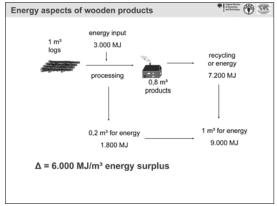
logging

chipping
transport in forest

# **Technologies and Economics of Energy Generation from Logging Residues** and Wood Processing Waste (continued)

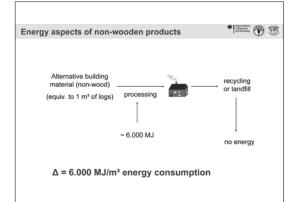


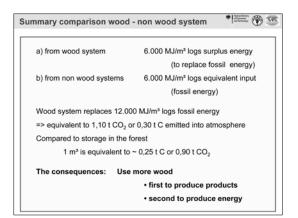




whole tree chips

# Technologies and Economics of Energy Generation from Logging Residues and Wood Processing Waste (continued)





 Summary
 Image: Construct on the second s

\* 🚟 🛞 🗺

Thank you for listening

Tack för Uppmärksamheten

Merci beaucoup pour votre attention


Vi ringrazio per la cortese attenzione

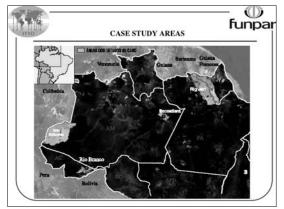
Muchas gracias por su atención

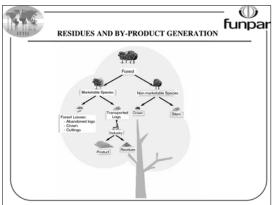
Vielen Dank für Ihre Aufmerksamkeit

# Increasing the Efficiency in the Tropical Timber Conservation and Utilization of Residues from Sustainable Sources

Mr. Joesio Siqueira, Federal University of Paraná Foundation for the Development of Science, Technology & Culture, Brazil

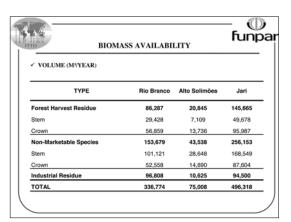


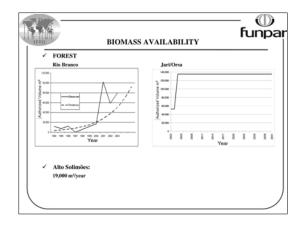


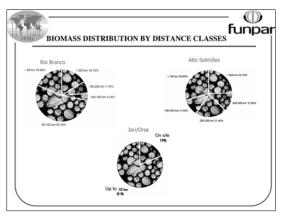


# Increasing the Efficiency in the Tropical Timber Conservation and Utilization of Residues from Sustainable Sources (continued)

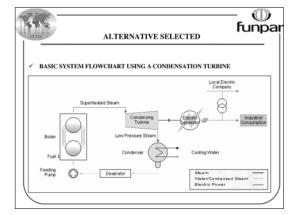
BIOMASS AVAILABILITY	fun
COMPOSITION OF STEM VOLUME	
COMPONENT	%
OG (COMMERCIAL VOLUME)	48.1
RESIDUE	51.9
Stem residue	17.7
Crown residue	34.2
Ø < 35 cm	20.5
Ø≥ 35 cm	13.7
	100











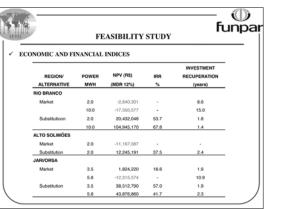
# Increasing the Efficiency in the Tropical Timber Conservation and Utilization of Residues from Sustainable Sources (continued)

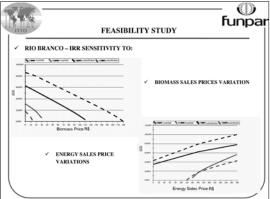
TTO	DESIGN CONC	CEPTION	funp
PROCUREMI	ENT LOGISTICS		
Skidding	Peling Bonass Preparation	INDUSTRIAL RESIDUE	
Hauling	Piling Loading Transportation	ENERGY GENERATOR YARD	
	BIOMASS AT GENERATOR YARD		

	FEASIBILITY ST	UDY
SH FLOW – ALTO SOLIN	4ÕES (R\$)	
ITEM	3.0 MWH MARKET	2.0 MWH SUBSTITUTION
CASH INFLOW	32,857,470	89,409,490
Energy and Steam Sales	25,946,250	25,946,250
ccc	5,655,980	62,208,000
Residual Value	1,255,240	1,255,240
CASH OUTFLOW	52,485,185	52,485,185
Fixed Asset Investment	7,541,306	7,541,306
Working Capital Investment	143,184	143,184
Production Costs	39,985,095	39,965,095
	4.815.600	4.815.600
Revenues Taxes		

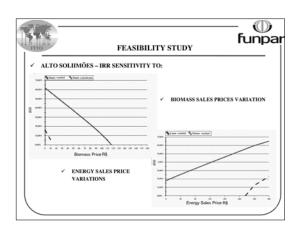
1	fu			
ASH FLOW – RIO BRAN	NCO (R\$) 2.0 MWH MARKET	2.0 MWH SUBSTITUTION	10,0 MWH MARKET	10,0 MWH SUBSTITUTION
CASH INFLOW	32,805,002	89,357,022	154,598,426	444,176,005
Energy Sales Revenue	25,946,250	25,926,250	129,729,600	129,729,600
CCC or Fuel Savings	5,655,980	62,208,000	21,462,421	311,040,000
Residual Value	1,202,772	1,202,772	3,406,405	3,406,405
CASH OUTFLOW	34,484,347	34,484,347	176,180,120	176,180,120
Fixed Asset Investment	7,541,306	7,541,306	28,616,561	28,616,561
Working Capital Investment	90,716	90,716	439,944	439,944
Production Cost	22,036,725	22,036,725	123,045,915	123,045,915
Revenues Taxes	4,815,600	4,815,600	24,077,700	24,077,700
Income Taxes				
NET CASH FLOW	-1,679,345	54,872,675	-21,581,694	267,995,885

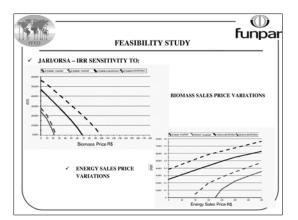
	FEASIBIL	ITY STUD	Y	fu
SH FLOW – ORSA/JAR	I (R\$)			
	2.0 MWH	2.0 MWH	10,0 MWH	10,0 MWH
ITEM	MARKET	SUBSTITUTION	MARKET	SUBSTITUTION
CASH INFLOW	76,431,781	120,406,921	111,427,554	252,625,202
Energy Sales	65.059.200	19.440.000	92.145.600	92.145.600
CCC	9.954.139	99.532.800	17.428.537	158,630,400
Residual Value	1.418.442	1.434.121	1.853.417	1.849.202
CASH OUTFLOW	64,959,812	55.019.456	124,348,927	126,620,797
Fixed Asset Investment	13.272.185	13.272.185	23,238,049	23.238.049
Working Capital Investment	162.647	178.326	341,418	337,203
Production Costs	37,960,890	37,960,890	83.667.315	83.667.315
Revenues Taxes	12.074.925	3.608.055	17.102.145	19.378.230
Income Taxes	1,489,165		17,108,140	1,010,000
NET CASH FLOW	11,471,969	65.387.465	-12.921.373	126.004.405






# Increasing the Efficiency in the Tropical Timber Conservation and Utilization of Residues from Sustainable Sources (continued)









- Subsidies for energy generation (R\$ 3 billon/year-Rio Branco) limit the competitiveness.
- The forest replacement cost requires for utilizing forest harvest residue is a limiting factor to the biomass energy generation. The use of forest residue add value for the managed area units.
- Improvements of the transport infrastructure is essential for increasing competitiveness.







Dr. Daniel Sekyere, Forestry Research Institute of Ghana (FORIG)

INTERNATIONAL CONFERENCE ON WOOD BASED BIOENERGY (17-19 May 2007, Hnnover, Germany) THE POTENTIAL OF USING WOOD RESIDUE FOR ENERGY GENERATION IN GHANA By Sekyere Daniel and Okyere Philip Yaw	<ul> <li>INTRODUCTION</li> <li>About 49% of total wood volume is left as residue.</li> <li>Hence, the industry does not make its full potential of its economic contribution.</li> <li>Options for efficient utilization of wood residue include: briquette production, cogeneration, fuelwood for energy, etc.</li> </ul>
<ul> <li>Introduction cont'd</li> <li>Briquette production for household energy can substantially reduce 90% of firewood harvested from the forest.</li> <li>If firewood consumption continues, Ghana is likely to consume more than 25 million tonnes of wood fuel by year 2020.</li> <li>Co-generation for energy supply is yet to be adopted.</li> </ul>	<ul> <li>CO-GENERATION CONT'D</li> <li>The level of hydro-power generated in Ghana is low.</li> <li>There has been power curtailment and rationing due to drought situations that has affected the water levels.</li> <li>Electricity tariffs have therefore gone up considerably.</li> </ul>
<ul> <li>CO-GENERATION CONT'D</li> <li>Energy through co-generation could be used to produce steam for</li> <li>steaming peeler blocks for plywood manufacture.</li> <li>drying of lumber And electrical power</li> <li>to reduce the mills dependency on the national grid.</li> </ul>	<ul> <li>CO-GENERATION CONT'D</li> <li>The co-generation is more attractive than the conventional power and heat generating options due to:</li> <li>Its relatively lower capital investment.</li> <li>Reduced fuel consumption.</li> <li>Reduced environmental pollution</li> <li>Currently, Ghana's total energy generating capacity is about 65% of the national peak demand, which is growing at a rate of 15% per annum.</li> </ul>

## WOODFUEL

□ It exists in three main forms: firewood, charcoal (termed fuelwood) and briquette.

- Gross national woodfuel consumption is estimated at 18 million tonnes per annum.
   90% of the woodfuel supply in Ghana is
- obtained directly from the natural forest.
- Woodfuel accounts for about 71% of total energy demand.
- Petroleum accounts for about 20% and electricity accounts for about 9%.

#### B. Firewood

- This is the cheapest of the three (Firewood, Charcoal and briquette).
- It is used mostly in the rural and peri-urban areas where income levels are low.
- It is bulky to transport over long distance which makes delivery cost very high.
- Not convenient to use due to the smoke and sparks.

# Policy considerations on woodfuel use in Ghana

- Support for the forestry sector to ensure sustainable management of the country's natural forests and woodlands.
- Ensure the design and implementation of a regulatory framework for commercial transportation and marketing of woodfuel.
- Regulate charcoal exports to ensure that only charcoal from wood waste and planted forest are exported.

#### A. Briquette

- Briquette is the preferred fuel by bakers and brick and tile factories in Ghana.
- Its introduction was characterized by suspicion, lack of confidence and unfair comparison with fuelwood (charcoal and firewood) in price and charcoal in guality.
- > However, the product is not in the market.
- Demand in the capital city by the bakery industry is high.
- There is a need for a pilot plant.

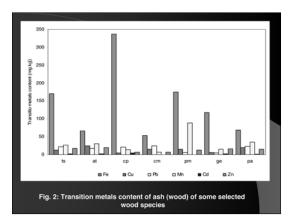
#### C. Charcoal cont'd

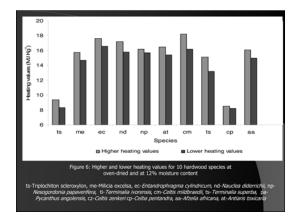
- Most of the charcoal producers use earth kiln method.
- Wood residues are converted to charcoal in the vicinity of mills (rural areas).
- Charcoal is easy to transport.
- It is used mostly for domestic purposes in the urban and wood deficient areas.
- It is also used in boarding institutions, hospitals, restaurants, chop bars, in forges by blacksmiths, gold-and silversmiths, etc.

#### Policy considerations cont'd

- Establish the needed institutional framework to ensure and co-ordinate woodfuel related activities as an integral part of national energy development.
- Promote improved technologies and higher levels of efficiency in the production of charcoal and use of woodfuels.
- Support the development , promotion and introduction of alternative fuels for the substitution of woodfuels.

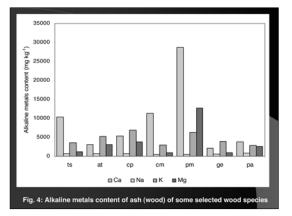
	of different type essing residues	es of wood			
Table 1: Moisture content (Wet basis) of some selected wood species sawdust and bark					
Species	Mean Moisture conter	nt (%) (Wet basis)			
	Sawdust	Bark			
Triplochiton scleroxylon	43.90	53.39			
Antiaris toxicaria	41.76	59.19			
Ceiba pentandra	60.00	40.02			
Pterygota macrocarpa	42.72	40.30			
Guibourtia ehie	48.76	32.04			
Pycnanthus angolensis	47.75	56.83			





#### Table 2: Ash content of some selected wood species.

Species	Ash conte	ent (%)
	wood	Bark
Triplochiton scleroxylon (ts)	4.00	8.00
<i>Antiaris toxicaria</i> (at)	2.00	14.00
<i>Ceiba pentandra</i> (cp)	4.00	6.00
<i>Cordia alliodora</i> (ca)	2.26	2.54
<i>Pterygota macrocarpa</i> (pm)	3.98	10.12
<i>Guibourtia ehie</i> (ge)	1.35	9.58
<i>Pycnanthus angolensis</i> (pa)	2.93	10.00



#### **AVAILABILITY OF WOOD RESIDUE** FROM THREE TIMBER MILLS

#### Production lines of the Timber mills

- 1. Asuo Bomosadu Timbers and Sawmills Ltd (ABTS) Sawmill & Moulding
  - Plymill
- 2. Logs and Lumber Ltd (LLL) Silcer Veneer

  - Rotary veneer and Plywood
    Sawmill

3. Omega Wood Processing Mill Ltd (OWPL)

- Plymill
- Sawmill

#### A) Asuo Bomosadu Timbers and Sawmills Ltd (ABTS

- <u>Ply mill section</u>
- Rotary cutting veneer core = 20%
- Defective sheets total = 20% of the log input.
- Sawdust = 12%.
- 20% of the residues (solids) ☞ secondary
- processing of which 10% comes off as sawdust. Residues that are not re-processed include slabs,
- bark, sapwood edgings and defective material.
- Altogether these constitute 38% of the initial log input

### Omega Wood Processing Co. Ltd

Ply mill section

- The total volume of wood residue from the total log input was 2586.708m<sup>3</sup> (64.54%).
- The total monthly average volume of bark, sawdust and off-cuts were 966.730m<sup>3</sup> (24.12%).
- The total monthly average volume of residue (veneer core, trimmings and defective veneer and plywood) was 1617.979m<sup>3</sup> (40.37%)

#### B) Logs and Lumber Ltd

#### Ply mill section

- One month total logs for sliced veneer production yielded the volume of  $1,933.353\ m^3$
- The residues generated from the slicer veneer section are:
- The off-cuts were 20.2%
- Slabs and edgings were 7.2%.
- Slicer rejects (defective veneer) were 55.9% during processing.





# Table 6: Daily input & output volumes and % wood residue generation

Species	Input vol. (m <sup>3</sup> /)	Export vol. (m³)	Lumber rejects	Offcuts, slabs & Sawdust (%)	Recovery (%export)
Pterygota macrocarpa	77.984	23.736	9.544	57.34%	30.43%
Entandrophragma angolense	35.832	11.507	11.451	35.93%	32.11%
Triplochiton scleroxylon	76.916	27.673	3.602	59.34%	35.97%
Milicia excelsa	39.062	6.907	7.653	53.15%	27.26%

Table:			input for n for 7-mor	veneer and hths	plywood	product	tion and
Month	Total log vol. m <sup>3</sup>	Total vol. of bolts and flitches from log inputs	Total vol. Of veneer and plywood	Total vol. of residue from production line	Total vol. of bark, Offcuts and sawdust	Vol. of wood residue from total input	% of total residue of log input
Jan	5198.97	2838.97	1745.95	2150.53	1302.31	3453.03	66.54
Feb	4056.28	3028.08	1442.64	1562.11	1052.21	2613.64	64.43
March	3307.03	3896.48	1138.98	1415.84	752.22	2168.05	65.61
April	3925.09	3004.72	1557.21	1452.53	915.45	2367.88	60.33
May	4623.17	2554.82	1630.91	1921.24	1071.41	2992.27	64.72
June	3204.67	3009.72	1024.42	1417.32	762.90	2180.25	68.01
July	3708.48	3552.14	1364.14	1474.83	869.51	2344.33	63.20

#### Conclusions

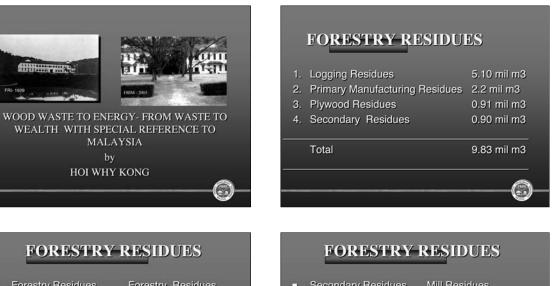
- 1. The wood residues generated from mills include sawdust, shavings, trimmings, slabs, veneer core, defective veneer, edgings, Offcuts and barks.
- 2. Recoveries of export products are still very low.
- Most mills in Ghana generate an average annual wood residue of 33.3%.
- Wood is still the largest and the dominant source of energy and it will remain the largest single resource for the foreseeable future.
- There is the trend towards the increased use of sawdust as a boiler feed for energy generation.
- 6. Wood residue is suitable for energy generation.





# Wood Waste to Energy – From Waste to Wealth with Special Reference to Malaysia

Dr. Hoi Why Kong, Forest Research Institute Malaysia (FRIM)





FORESTRY	RESIDUES
Secondary Residues	Mill Residues


PROPERTIES	_	
Physical		
<ul> <li>Moisture Content</li> </ul>	7.9%	
<ul> <li>Absolute density</li> </ul>	669.5 kg/m3	
<ul> <li>Bulk density</li> </ul>	294.0 kg/m3	
<u>Chemical</u>		
- Volatile matter	80.2%	
- Ash content	1.3%	
- Fixed carbon	18.6%	


Diesel 10600 0.45
Charcoal 7300 0.22
Wood 3000 0.09
Coal 7000 0.22

# Wood Waste to Energy – From Waste to Wealth with Special Reference to Malaysia (continued)



# Wood Waste to Energy - From Waste to Wealth with Special Reference to Malaysia (continued)





PRODUCTS	
Phobocis	YIELD (Kg)
CHARCOAL	360
ACIDS	50
TARS	80
SPIRITS	15
GASES	200

		O LETON
-wool	D GASIFI	CATION
	GASIFER	DIESEL
		511511
ACC	1678 "	1808
FUEL COST		
-DIESEL	7795	25133
-WOOD	4940	-
LABOUR	3600	1800
MAINTENANCE	1050	525
LUBRICANTS	1260	840
TOTAL COST/Y	20324	30106
ENERGY COST	0.242	0.358

GASIFICATION

Wood and Charcoal Gasification System



#### CURRENT SCENARIO

- Currently power generation system in P Malaysia consists of mainly non-RE resources i.e. - natural gas, coal, fuel oil and diesel.
- This scene is expected to change due to: -effort to encourage and promote utilisation of energy from alternative sources from RE resources

# Wood Waste to Energy – From Waste to Wealth with Special Reference to Malaysia (continued)



Type of residues	% of wood residues	Residues utilized (mil tonnes)	Generation capacity (MW)
Rubber Wood	50% of logging residues & 10% of processing residues	2.02	1,380
Forest Wood	18% of residues from forest wood industry	0.33	225

Turbine Configuration	2 x 650 kW	
Boiler Capacity	6.5 MW (steam)	
Boiler Efficiency	75 %	
Fuel Input Rate (residues)	3.1 cubic meter per hour	
Plant Availability	7200 hrs per year	
Estimated Project Cost	RM 7.5 million	

# Wood Waste to Energy – From Waste to Wealth with Special Reference to Malaysia (continued)

	C /FINANCIAL
Installed Capacity	:6 MW
Firm Capacity	: 5.2 MW
Commercial Operation Date	: 2004
Fuel	: 77% EFB & 23% shells
Total efficiency	: 20.1%
Capacity factor	: 90.4%
Investment cost	: RM 31.4 million
Fuel cost	: RM15/tonne
	(current terms for 20 years)
Electricity sales tariff	: 16.7 sen/kWh
	(current terms for 20 years)

		Project	Cost
Parameter	Unit	Filipeor	CUSI
		RM 31 million	RM 27
EIRR	%	14.7	۳i₩.8
Econ. surplus	RM million	10.6	15
FOREX surplus	RM million	23.2	25.5

# FINANCIAL RESULTS



#### ENVIRONMENT\_RESULTS

	Unit	Value
CO <sub>2</sub>	tonnes/year	- 41,76
SO <sub>2</sub>	tonnes/year	- 42
NOx	tonnes/year	562

### -CONCLUSION

- Implementation of RE power plant reduce 13,890 tonnes of coal consumption a year or fuel savings of RM 2.4 million for Malaysia
- Identified constraints:-
  - Logistic problem
  - Insecure and uncertain supply
  - Competition from other uses
  - Awareness
- Lack of database, regular information on biomass energy

### **– FUTURE ACTIONS**


- Estimate the net availability of residues for electricity generation
- Study on the technologies for conversion of wood residues to energy
- Include additional case studies for analysis on economic and financial viability of RE power plants


Wood Waste to Energy – From Waste to Wealth with Special Reference to Malaysia (continued)



# Carbon Credits from CDM Fuel-Switch in Industrial Power Generation in China Replacing Coal with Wood

Prof. Dr. Gerald Kapp, GFA Consulting Group GmbH and GFA ENVEST GmbH, Hamburg





gfa/)	Fuel alte		es and emi bided	ssions
	Anhui Power Company	Coal Input (t /yr)	Wood chips needed to replace coal (t / yr)	CO <sub>2</sub> -emissions avoided by replacing coal (t / yr)
	Replacement of one coal boiler 75 MWth.	62,300	99,100	114,200
	one coal boiler 75 MWth. Energy Energy	y content o y content o	99,100 f coal: 19 GJ / t f wood chips: 1 t : 1.83 t CO <sub>3</sub> e /	2 GJ / t
			ential: over 1 N	

GFA		Inf			n Credits over 11 ye		of
	Anhui Pov Company	ver	Biomass boiler (EUR)	Supple mental fuel costs (EUR/yr)	State subsidy for biomass power (EUR/yr)	CER sales benefit (EUR/yr)	IRR (%)
	Fuel switc no CERs	h,	-11.000.000	-1,800,000	2,750,000		- 3%
	Fuel switc with CERs		-11.000.000	-1,800,000	2,750,000	800,000	+9%
1 3			State sub Current p	sidy for Bion rice of coal (	low-risk forw nass Power: 0 at factory): 3 chips (at fact	.025 €/ kW 8.5 €/ t	′h

GFA	Wuhu alternative		e Factory: emission	
	Wuhu Textile Company	Coal Input (t /yr)	Sawdust needed to replace coal (t / yr)	CO <sub>2</sub> -emissions avoided by replacing coal (t / yr)
	Replacement of two coal boilers 25 MWth. total (3 MWel.)	30,000	36,800	55,000
	Energy co Emission	ontent of s avoided :	coal: 19 GJ / t awdust: 14 GJ 1.83 t CO <sub>2</sub> e / t 45 fabrics): 220	coal


Anhui Power Company	Biomass boiler (EUR)	Supple mental fuel benefits (EUR/yr)	State subsidy for biomass power (EUR/yr)	CER sales benefit (EUR/yr)	IRR (%)
Fuel switch, no CERs	-6.000.000	1,070,000	525,000		23%
Fuel switch with CERs	-6.000.000	1,070,000	525,000	385,000	30%

<u>j</u>


Current price of coal (at factory): 38.5 €/ tCurrent price of sawdust (at factory): 11.7 €/ t

# Wood Energy from Afforestation and Reforestation: A Case Study from the Pig Iron and Steel Industry in the State of Minas Gerais, Brazil

Mr. Jose Carlos Carvalho, State Secretary for Environment and Sustainable Development, State of Minas Gerais, Brazil



# Wood Energy from Afforestation and Reforestation: A Case Study from the Pig Iron and Steel Industry in the State of Minas Gerais, Brazil (continued)



Source: IBGE, FJP

19,8 millions 588733 km2


800 meters

800 mm/year

1700 mm/year

GOV

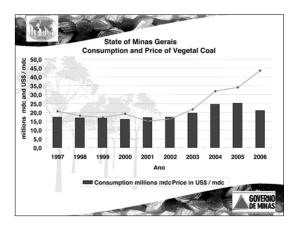
# Wood Energy from Afforestation and Reforestation: A Case Study from the Pig Iron and Steel Industry in the State of Minas Gerais, Brazil (continued)



# Wood Energy from Afforestation and Reforestation: A Case Study from the Pig Iron and Steel Industry in the State of Minas Gerais, Brazil (continued)

CONTRACTOR OF	215				e of Mi			10				
9,0			Produ	ction o	f Iron P	ig to V	egetal	Coal				
8,0												
7,0										1	-	-
£ 6.0												
2 5.0		0	161	-61	6.32	-	_					
\$0,6,0 5,0 4,0												
≥ 3,0					Not	Integra	ted					
2,0	-											
1,0					1	ntegrate						
0,0		-		-		negrau		-		-	-	
1994	1995	1995	1997	1998	1999	2000 Year	2001	2002	2003	2004	2005	200
				1.0	10.000-0	I Not		1111				


Iron Pig Produce	Minas Gerais	Breeil	MG/BR %
	Minas Gerais	Brasil	MG/BR 9
Independent Plants			
Number of Kilns	105	154	68,2
Installed Capacity millions tons/year	8,0	13,9	57,6
Production in millions tons	5,3	9,5	55,8
Sales in Domestic Market - millions tons	3,1	3,5	88,6
Iron Pig Exportation - millions tons	2,2	6,0	36,7
Iron Pig Exportation - billions US\$ FOB	-	1,6	-
Integrated Plants			
Number of Plants	4	4	100,0
Production in millions tons	1,7	1,7	100,0
Source: Sindifer			





Si Man Power used		linas Gera		
mail r ower used	by the i		er of Jobs	
	Direct	Indirect	Income Effect	Total
Forest Sector	94.100	368.000	222.170	684.270
Forest Plantations	42.300	169.200		
Timber Carbonization	47.600	190.400		
Combustible Timber	4.200	8.400		
Siderurgy	28.136	119.272	230.570	377.978
Integrated	8.068	32.272		
Iron Pig	11.100	51.200		
Iron Binds	8.970	35.800		
Celullose and Paper	10.600	42.400	46.000	99.000
Timber and Furniture	14.960	59.840	43.380	118.180
Panels	1.380	5.520		
Processed Timber	13.580	54.320		
Total	147,796	589.512	542,120	1.279.428

#### **Efficient Co-generation of Energy Products in Pulp Industry**


Prof Leif Gustavsson, Mid Sweden university, Östersund, Sweden

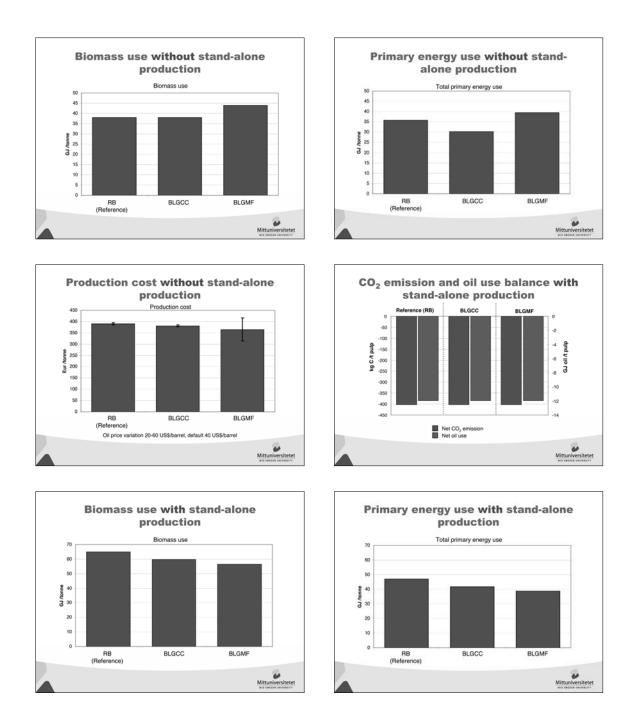






### Efficient Co-generation of Energy Products in Pulp Industry (continued)

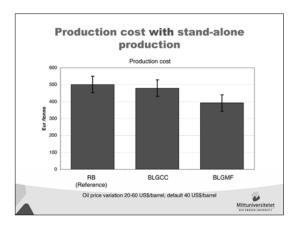





### Efficient Co-generation of Energy Products in Pulp Industry (continued)

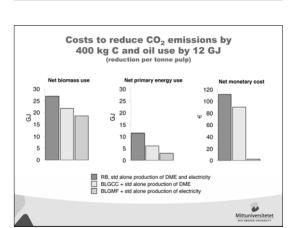
### Efficient Co-generation of Energy Products in Pulp Industry (continued)

Mittuniversitetet





- BLGCC is to prefer if we want only CO<sub>2</sub> emission reduction
- The conclusion is not sensitive to changes in fuel and biomass prices or choice of discount rate or marginal electricity supply.

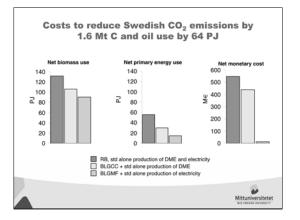


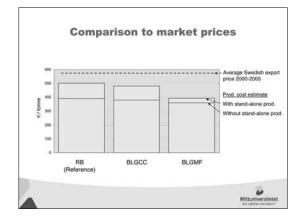
#### Production of sulphate pulp

M tonne	Bleached	Unbleached	Total
Sweden	4.9	2.1	7.0
Europe	19	6.5	26
Global	79	30	109

BLGMF implementation for all *bleached sulphate pulp* in Sweden could replace ~65 PJ of diesel annually, or about 47% current Swedish use of diesel.








# Co-generation of Energy from Wood: A Case Study from a Large-Scale Wood-Based Bioenergy Plant (20 MWel/10MWth) in Piesteritz

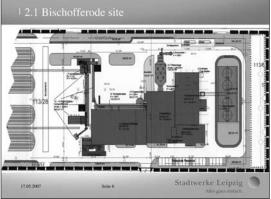
Mr. Andreas Jahn, Endico - Stadtwerke, Leipzig, Germany




- Since about 1999 SWL's strategic planning has focused on "renewable energies"
- The accent has been on natural wood for energy production and biogas
- The first reference project using wood is the Bischofferode biomass power plant (construction 2003 to 2005)
- As a basic policy, expansion is sought only with viable projects.
- Growth is possible only outside SWL's supply area

17.05.2007 Seite 5





### Co-generation of Energy from Wood: A Case Study from a Large-Scale Wood-Based Bioenergy Plant (20 MWel/10MWth) in Piesteritz (continued)



17.05.2007

17.05.2007

Seite 9

17.05.2007

Stadtwerke Leipzig 🥥

Fuel	Natural wood (as defined by NAWARO in EEG)			
Furnace heat output	approx. 65 MW			
Combustion method	Circulating fluidized bed			
Fuel quantity, approx.	92,000 tonnes <sub>abs.dry</sub> /a			
Thermal output	15 tonnes/h saturated steam, 3.5bar			
Electric power	20 MW in extraction/condensing mode			
Condensation	Air-cooled condenser			
Flue gas cleaning	Limits of indexed 13th Law on Protection against Harmful Effects on the Environment (BImSchV)			
<ul> <li>Generated power is fe Renewable Energies /</li> </ul>	ed to the grid of the regional utility pursuant to the Act (EEG).			

The aim is to repeat the successful Bischofferode power station project

Seite 10


- Wood for combustion is delivered to power plant by road.
- Wood goes to intermediate storage for further drying or is used directly.
- Wood cuttings are fed to stationary chopping machine to make chippings as required for furnace.
- · Conveyors take chippings to buffer store or direct to fuel bins at furnace
- · When chopping machine is not working (night/weekend) furnace is supplied from buffer store by bridge crane.

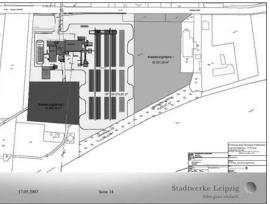
Seite 12


Stadtwerke Leipzig

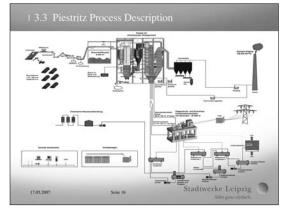
Stadtwerke Leipzig

# Co-generation of Energy from Wood: A Case Study from a Large-Scale Wood-Based Bioenergy Plant (20 MWel/10MWth) in Piesteritz (continued)















INTERNATIONAL TROPICAL TIMBER ORGANIZATION International Organizations Center, 5th Floor, Pacifico-Yokohama, 1-1-1, Minato-Mirai, Nishi-ku, Yokohama, 220-0012, Japan Tel 81-45-223-1110 Fax 81-45-223-1111 Email itto@itto.or.jp Web www.itto.or.jp © ITTO 2008

